

Takeda Information

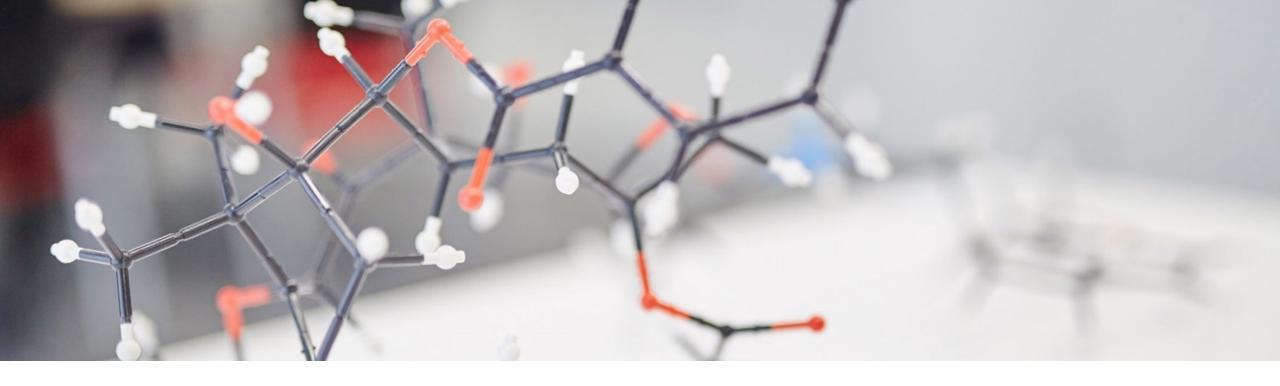
Takeda to Host Wave 1 Pipeline Market Opportunity Conference Call

Osaka, JAPAN, December 8, 2020 – Takeda Pharmaceutical Company Limited (<u>TSE:4502/NYSE:TAK</u>) ("Takeda") will host its Wave 1 Pipeline Market Opportunity Conference Call from 5:00 p.m. to 7:15 p.m. on December 8, 2020, EST (7:00 a.m. to 9:15 a.m. on December 9, 2020, JST). The presentation is now available as attached. The Wave 1 Pipeline is a portfolio of 12 New Molecular Entities (NMEs) which Takeda anticipates being approved by FY2024, and in the conference call, Takeda will showcase the potential of select Wave 1 Pipeline assets as well as peak sales of each pipeline and the medium- to long-term sustainable growth prospects of the overall company.

A webcast of the conference call is available on the IR Events page of our website.

###

Media Contacts:		Investor Relations:
Japanese Media	Media outside Japan	
Kazumi Kobayashi	Holly Campbell	Atsushi Seki
kazumi.kobayashi@takeda.com	holly.campbell@takeda.com	atsushi.seki@takeda.com
+81 (0) 3-3278-2095	+1 (617) 588-9013	+81 (0) 3-3278-3684



WAVE 1 PIPELINE MARKET OPPORTUNITY CALL



December 8, 2020 (ET) / December 9, 2020 (JST)

Takeda Pharmaceutical Company Limited

IMPORTANT NOTICE



For the purposes of this notice, "presentation" means this document, any oral presentation, any question and answer session and any written or oral material discussed or distributed by Takeda Pharmaceutical Company Limited ("Takeda") regarding this presentation. This presentation (including any oral briefing and any question-and-answer in connection with it) is not intended to, and does not constitute, represent or form part of any offer, invitation or solicitation of any offer to purchase, otherwise acquire, subscribe for, exchange, sell or otherwise dispose of, any securities or the solicitation of any vote or approval in any jurisdiction. No shares or other securities are being offered to the public by means of this presentation. No offering of securities shall be made in the United States except pursuant to registration under the U.S. Securities Act of 1933, as amended, or an exemption therefrom. This presentation is being given (together with any further information which may be provided to the recipient) on the condition that it is for use by the recipient for information purposes only (and not for the evaluation of any investment, acquisition, disposal or any other transaction). Any failure to comply with these restrictions may constitute a violation of applicable securities laws.

The companies in which Takeda directly and indirectly owns investments are separate entities. In this presentation, "Takeda" is sometimes used for convenience where references are made to Takeda and its subsidiaries in general. Likewise, the words "we", "us" and "our" are also used to refer to subsidiaries in general or to those who work for them. These expressions are also used where no useful purpose is served by identifying the particular company or companies.

Forward-Looking Statements

This presentation and any materials distributed in connection with this presentation may contain forward-looking statements, beliefs or opinions regarding Takeda's future business, future position and results of operations, including estimates, forecasts, targets and plans for Takeda. Without limitation, forward-looking statements often include words such as "targets", "plans", "believes", "hopes", "continues", "expects", "aims", "intends", "ensures", "will", "may", "should", "could" "anticipates", "estimates", "projects" or similar expressions or the negative thereof. These forward-looking statements are based on assumptions about many important factors, including the following, which could cause actual results to differ materially from those expressed or implied by the forward-looking statements: the economic circumstances surrounding Takeda's global business, including general economic conditions in Japan and the United States; competitive pressures and developments; changes to applicable laws and regulations; the success of or failure of product development programs; decisions of regulatory authorities and the timing thereof; fluctuations in interest and currency exchange rates; claims or concerns regarding the safety or efficacy of marketed products or products and the timing of negatives, like the novel coronavirus pandemic, on Takeda and its customers and suppliers, including foreign governments in countries in which Takeda operates, or on other facets of its business; the timing and impact of post-merger integration efforts with acquired companies; the ability to divest assets that are not core to Takeda's operations and the timing of any such divestment(s); and other factors identified in Takeda's most recent Annual Report on Form 20-F and Takeda's other reports filed with the U.S. Securities and Exchange Commission, available on Takeda's website at: https://www.takeda.com/investors/reports/sec-filings/ or at www.sec.gov. Takeda does not undertake to update any of the forward-looking statements of Take

Certain Non-IFRS Financial Measures

This presentation and materials distributed in connection with this presentation include certain financial measures not presented in accordance with International Financial Reporting Standards ("IFRS"), such as Underlying Revenue, Core Operating Profit, Underlying Core Operating Profit, Underlying Core EPS, Net Debt, EBITDA, Adjusted EBITDA and Free Cash Flow. Takeda's management evaluates results and makes operating and investment decisions using both IFRS and non-IFRS measures included in this presentation. These non-IFRS measures exclude certain income, cost and cash flow items which are included in, or are calculated differently from, the most closely comparable measures presented in accordance with IFRS. By including these non-IFRS measures, management intends to provide investors with additional information to further analyze Takeda's performance, core results and underlying trends. Takeda's non-IFRS measures are not prepared in accordance with IFRS and such non-IFRS measures should be considered a supplement to, and not a substitute for, measures prepared in accordance with IFRS (which we sometimes refer to as "reported" measures). Investors are encouraged to review the reconciliation of non-IFRS financial measures to their most directly comparable IFRS measures, which are on slides 158 and 159.

Medical information

This presentation contains information about products that may not be available in all countries, or may be available under different trademarks, for different indications, in different dosages, or in different strengths. Nothing contained herein should be considered a solicitation, promotion or advertisement for any prescription drugs including the ones under development.

Financial information

Takeda's financial statements are prepared in accordance with International Financial Reporting Standards ("IFRS").

AGENDA



TIME (EST)	TIME (JST)	AGENDA
17:00 – 17:10	07:00 - 07:10	Takeda: A Global Values-Based, R&D-Driven Biopharmaceutical Leader Christophe Weber, President & CEO
17:10 – 17:25	07:10 - 07:25	Following Through On Our Commitment To Deliver Innovative Medicines To Patients: Spotlight On Select Wave 1 Programs Andy Plump, President, R&D
17:25 – 17:35	07:25 - 07:35	Entyvio Case Study: Building A Gold Standard Therapy Along The Patient Journey Ramona Sequeira, President, USBU & Global Portfolio Commercialization
17:35 – 18:05	07:35 – 08:05	TAK-721 Deep Dive: Potential To Be First FDA-Approved Agent With Indication For Eosinophilic Esophagitis Mike Nedham, Global Program Leader for TAK-721, Global Product & Launch Strategy
18:05 – 18:35	08:05 - 08:35	TAK-003 Deep Dive: Live-Attenuated Tetravalent Vaccine For Prevention Of Dengue Disease Rajeev Venkayya, President, Global Vaccine Business Unit
18:35 – 19:15	08:35 - 09:15	Panel Q&A Session
		Appendix 1: Wave 1 Pipelines One-Pager Summaries Appendix 2: Epidemiology Data Appendix 3: Clinical Trial Summary

AGENDA



TIME (EST)	TIME (JST)	AGENDA
17:00 – 17:10	07:00 - 07:10	Takeda: A Global Values-Based, R&D-Driven Biopharmaceutical Leader Christophe Weber, President & CEO
17:10 – 17:25	07:10 - 07:25	Following Through On Our Commitment To Deliver Innovative Medicines To Patients: Spotlight On Select Wave 1 Programs Andy Plump, President, R&D
17:25 – 17:35	07:25 – 07:35	Entyvio Case Study: Building A Gold Standard Therapy Along The Patient Journey Ramona Sequeira, President, USBU & Global Portfolio Commercialization
17:35 – 18:05	07:35 - 08:05	TAK-721 Deep Dive: Potential To Be First FDA-Approved Agent With Indication For Eosinophilic Esophagitis Mike Nedham, Global Program Leader for TAK-721, Global Product & Launch Strategy
18:05 – 18:35	08:05 - 08:35	TAK-003 Deep Dive: Live-Attenuated Tetravalent Vaccine For Prevention Of Dengue Disease Rajeev Venkayya, President, Global Vaccine Business Unit
18:35 – 19:15	08:35 - 09:15	Panel Q&A Session
		Appendix 1: Wave 1 Pipelines One-Pager Summaries Appendix 2: Epidemiology Data Appendix 3: Clinical Trial Summary

A VALUES-BASED AND R&D-DRIVEN BIOPHARMACEUTICAL LEADER



DI	ID	D	SE
PL	JΚ	PU	7 3E

Better health for people, brighter future for the world

VISION

Discover and deliver life-transforming treatments, guided by our commitment to patients, our people and the planet

VALUES

We are guided by our values of Takeda-ism which incorporate Integrity, Fairness, Honesty, and Perseverance, with Integrity at the core. They are brought to life through actions based on Patient-Trust-Reputation-Business, in that order

IMPERATIVES

PATIENT

 Responsibly translate science into highly innovative, life-changing medicines and vaccines Accelerate access to improve lives worldwide

PEOPLE

Create an exceptional people experience

PLANET

• Protect our planet

UNLEASH THE POWER OF DATA AND DIGITAL

• We strive to transform Takeda into the most trusted, data-driven, outcomes-based biopharmaceutical company



TRANSFORMATION TO TOP 10 GLOBAL R&D-DRIVEN





Strategic Evolution

2014

GLOBALIZATION

R&D TRANSFORMATION

FY2014

TOP 20
GLOBALLY

REPORTED REVENUE

JPY 1,778BN

UNDERLYING CORE PROFIT¹ MARGIN

17%

We Are One Takeda

Today

VALUES BASED, R&D-DRIVEN GLOBAL
BIOPHARMA COMPANY
5 KEY BUSINESS AREAS AND 14 GLOBAL
BRANDS
12 NEW MOLECULAR ENTITIES IN
WAVE 1 PIPELINE

FY2020

TOP 10
GLOBALLY

REPORTED REVENUE FORECAST

JPY 3,200BN

UNDERLYING CORE PROFIT¹ MARGIN

LOW 30%s

Accelerating Growth & Patient Impact

Next 10 Years

TRANSFORM SCIENCE INTO LIFE-CHANGING MEDICINES

WAVE 1 AND WAVE 2 PIPELINE GROWTH OPPORTUNITIES

LONG TERM

GLOBAL PATIENT IMPACT

ACCELERATING GROWTH

REVENUE GOAL

JPY 5TN² BY FY2030

1. Underlying Core Operating Profit. Please refer to slide 157 for its definition and slides 158 and 159 for reconciliation. 2. Includes incremental revenues on a non-PTS (probability of technical success) basis (i.e., figures represent best case scenarios, including technical success that Takeda does not currently consider probable to occur and should not be seen as a forecast or target figure). Further, actual future net sales achieved by our commercialized products and pipelines will be different, perhaps materially so, as there is a range of possible outcomes from clinical development, driven by a number of variables, including safety, efficacy and product labelling. Does not include any potential impacts imposed by the Most Favored Nation Model interim final rule issued by the U.S. Centers for Medicare & Medicaria Services (CMS) on November 20, 2020, which are currently being assessed. In addition, if a product is approved, the effect of commercial factors including the patient population, the competitive environment, pricing and reimbursement is also uncertain. As shown in slide 8, Takeda's base case (i.e., its estimate of revenue based on technical milestones it believes it is probable to achieve) is achieving low single digit Compound Annual Growth Rate (CAGR) as compared to FY2019 baseline. FY2019 currency assumption rate is applied for FY2030 revenues.

14 GLOBAL BRANDS HAVE POTENTIAL TO DELIVER SIGNIFICANT GROWTH WITH INCREMENTAL REVENUE OPPORTUNITY OF >\$8B BY FY2024



	FY2019	REVENUE	PREVIOUS PEAK	NEW PEAK REVENUE
	(MM USD) ²	versus PY (underlying)	REVENUE	ESTIMATE ³
Entyvio vedolizumab	3,189	+32.9%	\$4.0 – 5.0BN	\$5.5 – 6.5BN
Gatter (Teduglutide pONA origin) for Injection	568	+21.7%	N/A	\$0.7 – 0.8BN
∧ L FIS ≣ L	3	N/A	N/A	\$0.5 – 0.8BN
TAKHZYRO (lanadelumab-flyo) injection	627	+318%	N/A	\$1.8 – 2.2BN
NINLARO*	712	+28.5%	\$1.5 – 2.0BN	\$1.5 – 2.0BN
ALUNBRIG BRIGATINIB BRIGATINIB	66	+43.1%	\$1BN	\$0.8 – 1.0BN
			LONG-TERM	и OUTLOOK
IMMUNOGLOBULIN	2,744	+7.2%	"High single digit CAG	R" for the next decade
ALBUMIN/FLEXBUMIN ¹	617	+20.3%	"Mid single digit CAGI	R" for the next decade
14 Global Brands Total	10,152	+21.7%		

^{1.} Includes Albumin Glass, Flexbumin and Kenketsu Albumin.

^{2.} USD included for reference calculated at JPY/USD of 107 yen.

New peak revenue estimates for these products are based on combination of base case scenario projection adjusted for development and regulatory risk and best case scenarios without such adjustments.

Note: Absolute values are presented on an IFRS (reported) basis; Year-on-year changes are underlying growth. Does not include any potential impacts imposed by the Most Favored Nation Model interim final rule issued by the U.S. Centers for Medicare & Medicaid Services (CMS) on November 20, 2020, which are currently being assessed.

WAVE 1 PIPELINE ASSETS HAVE SIGNIFICANT MARKET POTENTIAL



_	PRODUCT	INDICATION	FULL MARKET OPPORTUNITY ²	TAKEDA'S PEAK REVENUE POTENTIAL ³		PRODUCT	INDICATION	FULL MARKET OPPORTUNITY ²	TAKEDA'S PEAK REVENUE POTENTIAL ³
	mobocertinib	Exon 20 non-small cell lung cancer 1L	••0	\$300 – 600MN			Narcolepsy type 1 (NT1)		\$3,000 – 4,000MN (NT1)
	(TAK-788)	Exon 20 non-small cell lung cancer 2L	•00			Orexin programs ⁴	Narcolepsy type 2 (NT2)	•••	\$1,000 – 2,000MN
63	pevonedistat	Higher risk-Myelodysplastic syndromes	•••	\$400 –800MN			Idiopathic hypersomnia	••0	(NT2 + IH)
	(TAK-924)	Unfit Acute myeloid leukemia		3400 000WIN			Leave and Constant and allowed		
ONCOLOGY		3L+ Diffuse Large B-Cell Lymphoma	•••		NEUROSCIENCE	soticlestat (TAK-935)	Lennox-Gastaut syndrome, Dravet syndrome and other indications	•••	Not disclosed
	TAK-007	3L+ Chronic Lymphocytic Leukemia	•••	\$700 – 1,500MN					
		3L+Follicular Lymphoma				Eohilia⁵ (TAK-721)	Eosinophilic Esophagitis		\$300 – 500MN
	TAK-609	Hunter CNS (intrathecal) ¹	••0	<\$100MN					
					GASTROENTEROLOGY	TAK-999 ⁶	Alpha-1 Antitrypsin-	. • •	Not included
THEFT	maribavir (TAK-620)	CMV infection in transplant patients (R/R & 1L)	•••	\$700-800MN	(GI)		Associated Liver Disease		
RARE GENETIC&					VACCINES	TAK-003	Prevention of dengue		\$700 – 1,600MN
HEMATOLOGY	TAK-611	Metachromatic leukodystrophy (intrathecal)	••0	\$300 – 450MN	P				
	TAK-755	cTTP / iTTP, Sickle cell disease		\$1,000 – 1,500MN	(PDT	CoVIg-19	Treatment of COVID-19	Not disclo	osed
		Up to	\$0.5BN \$0.5	SBN to \$1.0BN \$	1.0BN to \$3.0BN	More than \$3.0BN			

Note: Does not include any potential impacts imposed by the Most Favored Nation Model interim final rule issued by the U.S. Centers for Medicare & Medicaid Services (CMS) on November 20, 2020, which are currently being assessed.

^{1.} MPSII market in total (somatic + CNS)

Market potential indicates Takeda's best estimate about addressable market size, based on available data and estimates.

Non-PTS (probability of technical success) adjusted figures represent best case scenarios, including technical success that

Takeda does not currently consider probable to occur and should not be seen as a forecast or target figure.

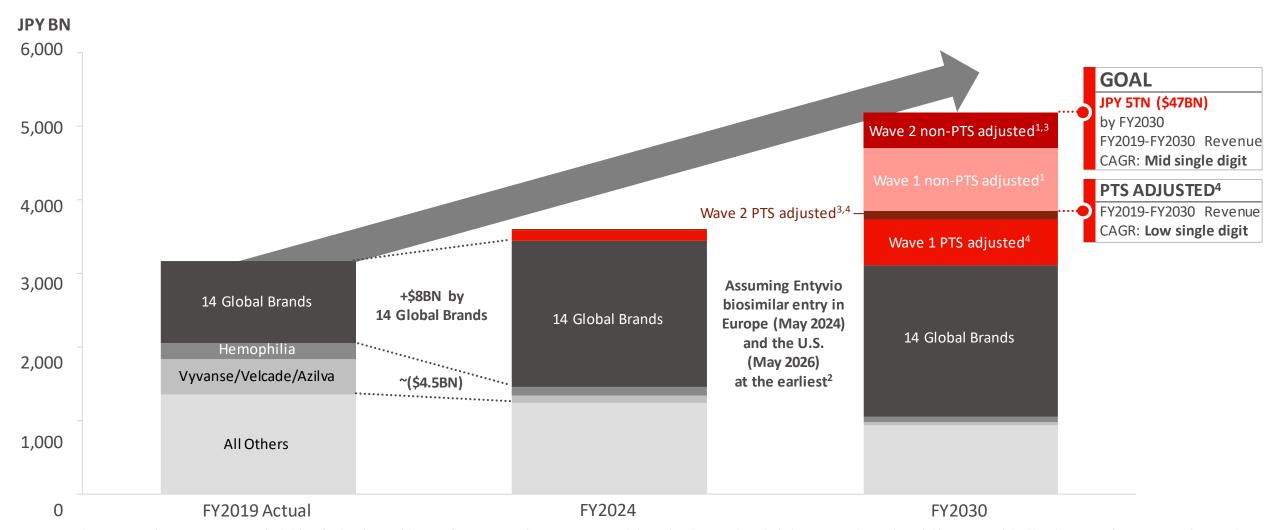
4. Other rare indications than NT1, NT2 and IH are not included in the calculation.

Eohilia is the proposed brand name for TAK-721. TAK-721 is an investigational treatment and has not been approved for use by the U.S. Food and Drug Administration or other regulatory authorities.

[.] TAK-999 has the potential to accelerate into Wave 1.

POSITIONED FOR ORGANIC & SUSTAINABLE REVENUE GROWTH; GOAL TO REACH JPY 5TN (\$47BN) REVENUE BY FY2030¹





^{1.} Shows incremental revenues on a non-PTS (probability of technical success) basis; i.e. figures represent best case scenarios, including technical success that Takeda does not currently consider probable to occur and should not be seen as a forecast or target figure. 2. The assumption in this chart is for biosimilar entry for ENTYVIO in Europe in May 2024 and U.S. in May 2026, based on expiry of data exclusivity periods in each region. There are also patents for ENTYVIO that expire in 2032, and therefore the exact timing of biosimilar entry is uncertain at this time. 3. Only a select subset of eight Wave 2 programs (TAK-906, TAK-951, TAK-967, and TAK-981) are included for this analysis which are either in Phase 2 clinical development or have "Accelerate" designation with broad early investment. If all Wave 2 assets were included, the potential revenue contribution would be higher. 4. PTS (Probability of Technical Success) adjusted figures represent Takeda's base case, i.e. its estimate of revenue based on technical milestones it believes it is probable to achieve

The above chart represents conceptual changes in revenue through FY2024 and FY2030 demonstrating growth over time offsetting loss of exclusivities and achieving single digit Compound Annual Growth Rate as compared to FY2019 baseline. Actual future net sales achieved by our commercialized products and pipelines will be different, perhaps materially so, as there is a range of possible outcomes from clinical development, driven by a number of variables, including safety, efficacy and product labelling. Does not include any potential impacts imposed by the Most Favored Nation Model interim final rule issued by the U.S. Centers for Medicaire & Medicaid Services (CMS) on November 20, 2020, which are currently being assessed. In addition, if a product is approved, the effect of commercial factors including the patient population, the competitive environment, pricing and reimbursement is also uncertain. FY2019 currency assumption rate is approved and FY2030 revenues.

TODAY'S SPEAKERS





CHRISTOPHE WEBER President & CEO



ANDY PLUMP
President, Research &
Development



RAMONA SEQUEIRA
President, USBU &
Global Portfolio
Commercialization



MICHAEL NEDHAM
Global Program Leader for
TAK-721, Global Product &
Launch Strategy



RAJEEV VENKAYYA
President, Global
Vaccine Business Unit

Available for Q&A



COSTA SAROUKOSChief Financial Officer

TERESA BITETTIPresident, Global
Oncology Business Unit

AGENDA



TIME (EST)	TIME (JST)	AGENDA
17:00 - 17:10	07:00 - 07:10	Takeda: A Global Values-Based, R&D-Driven Biopharmaceutical Leader Christophe Weber, President & CEO
17:10 – 17:25	07:10 – 07:25	Following Through On Our Commitment To Deliver Innovative Medicines To Patients: Spotlight On Select Wave 1 Programs Andy Plump, President, R&D
17:25 – 17:35	07:25 – 07:35	Entyvio Case Study: Building A Gold Standard Therapy Along The Patient Journey Ramona Sequeira, President, USBU & Global Portfolio Commercialization
17:35 – 18:05	07:35 - 08:05	TAK-721 Deep Dive: Potential To Be First FDA-Approved Agent With Indication For Eosinophilic Esophagitis Mike Nedham, Global Program Leader for TAK-721, Global Product & Launch Strategy
18:05 – 18:35	08:05 - 08:35	TAK-003 Deep Dive: Live-Attenuated Tetravalent Vaccine For Prevention Of Dengue Disease Rajeev Venkayya, President, Global Vaccine Business Unit
18:35 – 19:15	08:35 - 09:15	Panel Q&A Session
		Appendix 1: Wave 1 Pipelines One-Pager Summaries Appendix 2: Epidemiology Data Appendix 3: Clinical Trial Summary



Following Through On Our Commitment to Deliver Innovative Medicines To Patients Spotlight on Select Wave 1 Programs



Andy Plump
President, R&D

A GLOBAL VALUES-BASED BIOPHARMACEUTICAL COMPANY WITH A PATIENT-DRIVEN AND SCIENCE-FIRST R&D ENGINE



R&D FOCUS

INNOVATIVE BIOPHARMA







NEUROSCIENCE













INNOVATIVE PIPELINE

- 12 Wave 1 NMEs
 5 programs with BTD, 3 with FTD
 and 1 with Sakigake designation
- ~30 Wave 2 NMEs

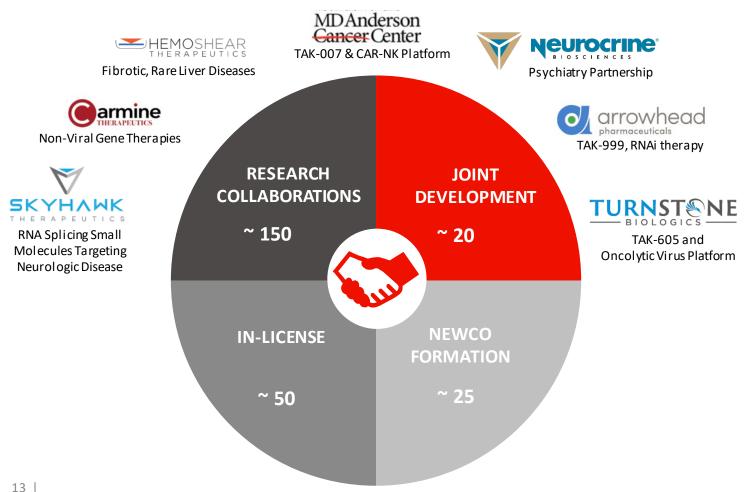
ROBUST PARTNERSHIP MODEL

- Takeda's Labs are designed to access innovation wherever it originates
- Investments in novel mechanisms and capabilities for a sustainable future

WE ARE ACCESSING INNOVATION BY INTEGRATING TAKEDA'S **WORLD CLASS LABORATORY WITH A NETWORK OF PARTNERS**



Select new partnerships from FY19 and FY20



Access to Innovation **Risk-Sharing Expanding Capacity**

> **Total Upfront Investment** ~\$1B IN FY19/20

MOMENTUM IN OUR DYNAMIC PIPELINE BASED ON EMERGING DATA Takeda



WAVE 2 ²

					CLINICAL-ST	TAGE NMEs					
TARGET APPROVAL	FY20	FY21	FY22	FY23	FY24		FY25/26		F	Y27 AND BEYON	D
ONCOLOGY		mobocertinib 2L NSCLC with EGFR exon 20 insertian mutatian ³	pevonedistat HR-MDS	mobocertinib 1L NSCLC with EGFR exon 20 insertian mutatian	pevonedistat Unfit AML TAK-007 CD19+ hematologic malignancies	TAK-981 Multiple cancers TAK-573 R/R MM	mobocertinib HER2 mutant NSCLC TAK-605 Multiple cancers		TAK-252 Solid tumors TAK-169 R/R MM	TAK-102 Multiple cancers TAK-676 Solid tumors	TAK-940 CD19+ hematologic malignancies
RARE GENETIC & HEMATOLOGY		maribavir R/R CMV infect. in transplant TAK-609 Hunter CNS (IT)	maribavir 1L CMV infect. in HSCT	TAK-611 MLD (IT) TAK-755 CTTP		TAK-755 ITTP, SCD	mezagitamab MG, ITP		TAK-607 Complications of prematurity		
NEUROSCIENCE				soticlestat DEE	Orexin2R-ag (TAK-925/994) Narcolepsy T1	Orexin2R-ag Sleep Disorders WVE-120101 Huntington's Disease	WVE-120102 Huntington's Disease		TAK-341 Parkinson's Disease TAK-041 Anhedonia in MDD	TAK-653 <i>TRD</i>	TAK-831 CIAS NS
GASTRO- ENTEROLOGY	→ TAK-721 ⁴ EoE					TAK-062 Celiac Disease TAK-999 ⁵ AAT Liver Disease	TAK-101 Celiac Disease TAK-951 Nausea & vomiting	TAK-906 Gastroparesis	sibofimloc Crohn's Disease (post-op and ileitis) TAK-954 POGD	TAK-671 Acute Pancreatitis	TAK-039 Hepatic encephalopathy
VACCINES		TAK-003 Dengue Vaccine				TAK-426 Zika Vaccine			TAK-214 Norovirus Vaccine		
© PDT	CoVIg-19 COVID-19 H-IG (Formerly TAK-888)			🞺 Orphan p	otential in at least c	one indication Bi	reakthrough or Fast Tr	rack • China Bre	eakthrough designati	on 🔳 Part 1: Wav	e 1 investor event

- 1. Projected approval dates depend on data read-outs; some Wave 1 target approval dates assume accelerated approval
- 14 | 2. Potential for data driven acceleration of some Wave 2 programs into Wave 1

 - 3. Approval date assumes filing on Phase 2 data 4. Approval expected Q4 FY20 or early Q1 FY21

Pending deal close

ALL WAVE 1 MEDICINES HAVE NEAR-TERM PIVOTAL MILESTONES



DEVELOPMENT STAGE	PROGRAM	INDICATION	NEXT MILESTONE	EXPECTED TIMING
	TAK-721	Eosinophilic esophagitis	Approval	Q4FY20 ¹
Regulatory	TAK-003	Prevention of dengue fever	Submission	Q4FY20
Milestones	TAK-609	Hunter syndrome CNS	Submission	Q4FY20
	mobocertinib	NSCLC exon 20 insertion mutation (2L)	Submission	Q4FY20
	maribavir	Cytomegalovirus infection in transplant	Phase 3 readout	Q3FY20
Pivotal	CoVIg-19	Treatment of COVID-19	Phase 3 readout	Q4FY20
Data Data	pevonedistat	Higher-risk myelodysplastic syndromes	Phase 3 readout	Q4FY20
Readout	TAK-755	Congenital thrombotic thrombocytopenic purpura	Phase 3 readout	H1FY22
	TAK-611	Metachromatic leukodystrophy	Phase 2 ² readout	H2FY22
Pinetal	soticlestat	Developmental and epileptic encephalopathies	Phase 3 start	Q1FY21
Pivotal Study Starts	TAK-007	CD19+ hematologic malignancies	Phase 2 ² start	H1FY21
Study Stuffs	TAK-994	Narcolepsy	Phase 3 start	H2FY21

TODAY IS THE FIRST IN A SERIES OF INVESTOR EVENTS TO CONNECT CLINICAL DATA TO THE MARKET POTENTIAL OF OUR WAVE 1 PIPELINE



TODAY'S EVENT

PART 1

WAVE 1 MARKET OPPORTUNITY INVESTOR EVENT

APRIL 6, 2021¹

PART 2

WAVE 1 MARKET OPPORTUNITY INVESTOR EVENT

TAK-721



US NDA submission for eosinophilic esophagitis

TAK-003



Regulatory filing for Dengue vaccine in endemicregion



Development Status

Wave 1 Pipeline

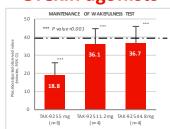


Commercial Potential

Supplemental Data

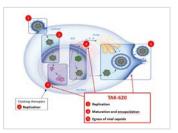


Orexin agonists



TAK-994 (oral) and TAK-925 (IV) orexin agonists for narcolepsy Type 1 and other sleep disorders

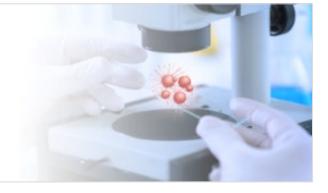
maribavir



US NDA submission for 2L R/R post transplantation CMV infection

Oncology Update





AGENDA



TIME (EST)	TIME (JST)	AGENDA
17:00 - 17:10	07:00 - 07:10	Takeda: A Global Values-Based, R&D-Driven Biopharmaceutical Leader Christophe Weber, President & CEO
17:10 – 17:25	07:10 - 07:25	Following Through On Our Commitment To Deliver Innovative Medicines To Patients: Spotlight On Select Wave 1 Programs Andy Plump, President, R&D
17:25 – 17:35	07:25 – 07:35	Entyvio Case Study: Building A Gold Standard Therapy Along The Patient Journey Ramona Sequeira, President, USBU & Global Portfolio Commercialization
17:35 – 18:05	07:35 - 08:05	TAK-721 Deep Dive: Potential To Be First FDA-Approved Agent With Indication For Eosinophilic Esophagitis Mike Nedham, Global Program Leader for TAK-721, Global Product & Launch Strategy
18:05 - 18:35	08:05 - 08:35	TAK-003 Deep Dive: Live-Attenuated Tetravalent Vaccine For Prevention Of Dengue Disease Rajeev Venkayya, President, Global Vaccine Business Unit
18:35 – 19:15	08:35 - 09:15	Panel Q&A Session
		Appendix 1: Wave 1 Pipelines One-Pager Summaries Appendix 2: Epidemiology Data Appendix 3: Clinical Trial Summary



Entyvio Case Study: Building A Gold Standard Therapy Along The Patient Journey



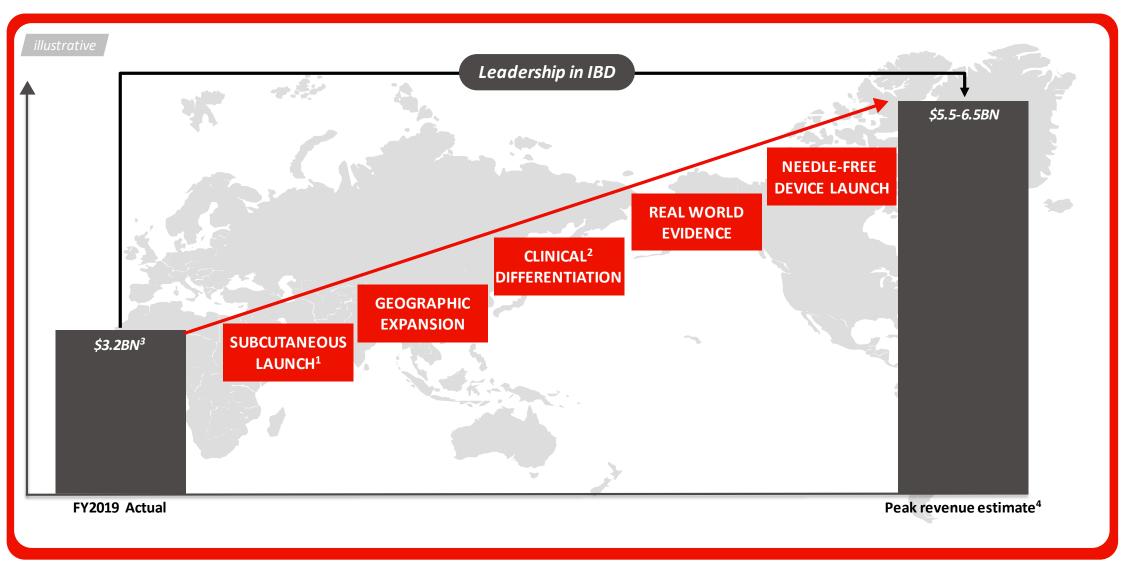
Ramona Sequeira

President, USBU & Global Portfolio Commercialization

Better Health, Brighter Future

ENTYVIO: THE GOLD STANDARD THERAPY FOR IBD





- 1. Per approval by country Regulatory Authority
- 2. Based on head-to-head trial that compared clinical remission rates for Entyvio and adalimumab in adults with moderately to severely active UC
- 19 | 3. USD included for reference calculated at JPY/USD of 107 yen.
 - 4. PTS (Probability of Technical Success) adjusted figures represent Takeda's base case, i.e. its estimate of revenue based on technical milestones it believes it is probable to achieve.

GLOBAL MULTI-PRONGED GROWTH STRATEGY TO MAXIMIZE POTENTIAL OF ENTYVIO





SUBCUTANEOUS (SC) LAUNCH¹

- Meet the needs of IBD patients
- SC or IV options
 offer flexibility to
 find optimal route of
 administration
 (RoA)
- **VISIBLE** Trial



GEOGRAPHIC EXPANSIONE.G. CHINA

- Takeda is investing in development of the China IBD market
- Capture potential opportunities with approximately 67K
 Entyvio patients peak in China
- FY2030 target: 36% peak share CD and 49% UC in China



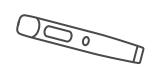
CLINICAL DIFFERENTIATION

- VARSITY²
- GvHD
- Pouchitis
- Pediatric Ph3 program
- Long-term Safety (PASS)
- Explorer (CD natural history)
- Verdict (UCT2T)



REAL WORLD EVIDENCE

- Victory
- Evolve
- Versify



NEEDLE-FREE DEVICE LAUNCH(LAUNCH IN 2023)

• The only, Entyvio exclusive and first-to-market IBD product with jet-injector (needlefree) technology, in partnership with PORTAL instruments

Per approval by country Regulatory Authority

ROBUST RESEARCH PORTFOLIO TO HELP INFORM CLINICAL PRACTICE







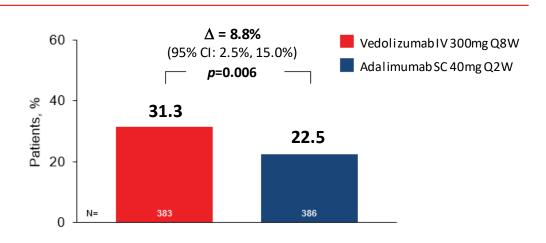
COMPETITIVE POSITIONING

VARSITY: 1st Head-to-Head study in IBD (UC)

 Vedolizumab was superior to adalimumab on the primary endpoint of clinical remission at week 52

Clinical Remission

(Primary endpoint)







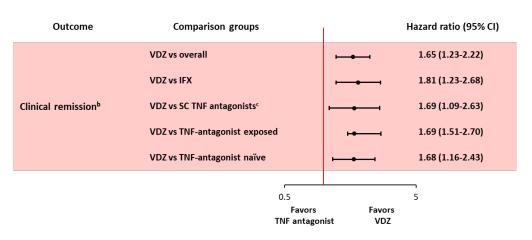
REAL WORLD EVIDENCE

VICTORY: Largest real-world registry with over 1,000 Vedolizumab-treated patients with UC or CD

Higher rates of remission in UC with vedolizumab versus TNF-antagonist therapy in routine practice



Comparative effectiveness of VDZ to TNFantagonist therapy (IPW ATE match set)





Bringing our pipeline to life

GLOBAL CAPABILITIES to deliver LIFE TRANSFORMING TREATMENTS

LAUNCH EXCELLENCE



Patient Journey & Diagnosis



Data, Insights & Analytics



Patient Services



Value Based Partnerships



Digital



Evidence Generation

AGENDA



TIME (EST)	TIME (JST)	AGENDA
17:00 - 17:10	07:00 - 07:10	Takeda: A Global Values-Based, R&D-Driven Biopharmaceutical Leader Christophe Weber, President & CEO
17:10 – 17:25	07:10 - 07:25	Following Through On Our Commitment To Deliver Innovative Medicines To Patients: Spotlight On Select Wave 1 Programs Andy Plump, President, R&D
17:25 – 17:35	07:25 - 07:35	Entyvio Case Study: Building A Gold Standard Therapy Along The Patient Journey Ramona Sequeira, President, USBU & Global Portfolio Commercialization
		TAK-721 Deep Dive: Potential To Be First FDA-Approved Agent With Indication For Eosinophilic Esophagitis
17:35 – 18:05	07:35 - 08:05	Mike Nedham, Global Program Leader for TAK-721, Global Product & Launch Strategy
17:35 - 18:05 18:05 - 18:35	07:35 - 08:05 08:05 - 08:35	
		Mike Nedham, Global Program Leader for TAK-721, Global Product & Launch Strategy TAK-003 Deep Dive: Live-Attenuated Tetravalent Vaccine For Prevention Of Dengue Disease



TAK-721 Deep Dive: Potential To Be First FDA-Approved Agent With Indication For Eosinophilic Esophagitis



Michael Nedham

TAK-721 Global Program Lead, Global Product & Launch Strategy

Better Health, Brighter Future

KEY TAKEAWAYS FOR TAK-721 IN EOE (EOSINOPHILIC ESOPHAGITIS)



Unmet need in EoE is high, leadership needed

- Chronic inflammatory disease which impacts QoL and can lead to long term fibrosis.
- Incidence and prevalence growing and no FDA approved treatments

TAK-721 is specifically designed to tackle EoE

- Has breakthrough therapy designation and completed registration studies
- NDA submitted and if approved will be the 1st FDA approved agent

Takeda is strongly positioned to launch TAK-721

- As an established leader with proven capabilities launching GI products
- US launch expected in H1 FY2021

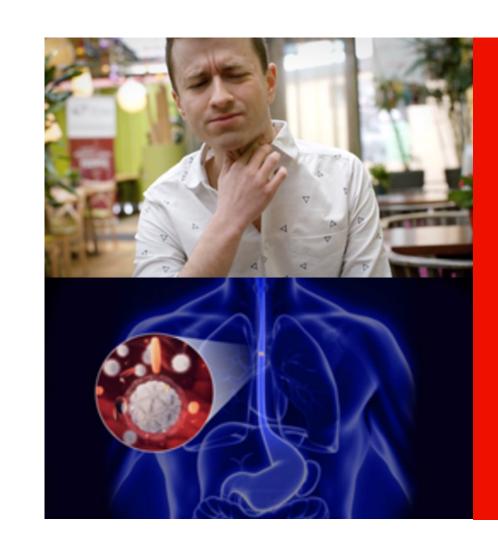
WHAT IS EOE (EOSINOPHILIC ESOPHAGITIS)?



EoE is a rare, chronic, inflammatory, immune-mediated disease of the esophagus, often resulting in dysphagia (difficulty swallowing) in adults and children.

Over time, untreated chronic inflammation can progress to fibrotic disease, narrowing of the esophagus, and associated food impactions.

Diagnosed through biopsy confirming high eosinophil count (>15/hpf) in the esophagus.



WHAT IS IT LIKE FOR PATIENTS LIVING WITH EOE?









Physical **PAIN**

Staying **NOURISHED**

Social **ISOLATION**

"I sometimes go for days or weeks without an impaction, but I always feel like I'm living on the edge of another choking incident. I wish I could go back to not having to constantly think about food."

PATIENT JOURNEY INVOLVES MULTIPLE SPECIALTIES AND LONG DIAGNOSIS TIMES













PRE-EOE DIAGNOSIS (6 MONTHS)

Rxs:

- 50% are untreated
- 34% are on PPI

Comorbidities:

- 30% of patients have allergy disease
- 45% have GERD and/or dysphagia

EOE DIAGNOSIS PROCEDURE

- 72% of patients are diagnosed with endoscopy
- 25% have had an endoscopy prior but may not have had a biopsy

1ST EOE DIAGNOSIS

- 62% of patients are diagnosed by gastroenterologists
- 8% of patients are diagnosed by allergist

TREATMENT INITIATION

- 77% of patients are treated within 18 months
- 63% of treated patients are initiated by gastroenterologists

PERSISTENCE

 On average, patients are on therapy for a total of 6.5 months within the 12 months from treatment initiation

EOE IS STILL RELATIVELY NEW AND RARE, BUT PREVALENCE IS GROWING









Approximately 1 in 2000 people in the US live with EoE¹⁻⁵

Emerging evidence suggests environmental factors such as microbes, early-life events affecting the microbiome, and other factors may be contributing to the rise in prevalence of EoE^{1,10-14}

EoE can affect all ages, but predominantly adults under 50 and adolescents, and twice as common in men.^{4,6-9}

^{1.} O'Shea KM, Aceves SS, Dellon ES, et al. *Gastroenterology*. 2018;154(2):333-345.

Dellon ES, Jensen ET, Martin CF, et al. Clin Gastroenterol Hepatol. 2014;12(4):589-596.

^{3.} Dellon ES. Gastroenterol Clin North Am. 2013;42(1):133-153

^{4.} Dellon ES. Gastroenterol Clin North Am. 2014;43(2):201-218.

Spergel JM, Book WM, Mays E, et al. J Pediatr Gastroenterol Nutr. 2011;52(3):300-306.

Muir AB, Brown-Whitehorn T, Godwin B, et al. Clin Exp Gastroenterol. 2019;12:391-399.

Lucendo AJ, Molina-Infante J, Arias Á, et al. United European Gastroenterol J. 2017;5(3):335-358.

^{8.} Shaheen NJ, Mukkada V, Eichinger CS, et al. Dis Esophagus. 2018;31(8):1-14.

^{9.} Mansoor E, Cooper GS. Dig Dis Sci. 2016;61(10):2928-2934.

^{10.} Dellon ES, Hirano I. Gastroenterology. 2018;154(2):319-332.e3.

^{11.} Furuta GT, Katzka DA. N Engl J Med. 2015;373(17):1640-1648.

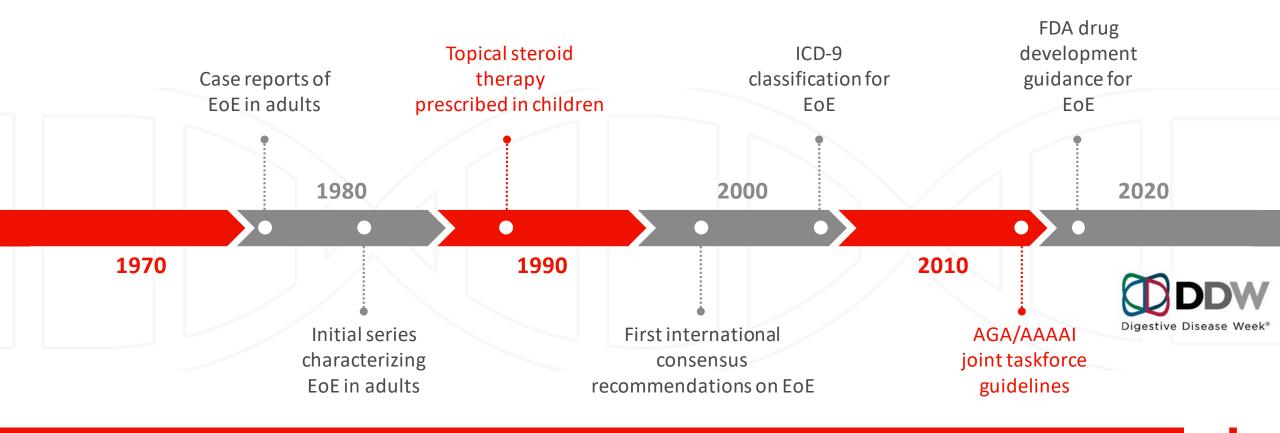
^{12.} Harris JK, Fang R, Wagner BD, et al. *PLoS One*. 2015;10(5):e0128346.

^{13.} Carr S, Chan ES, Watson W. Allergy Asthma Clin Immunol. 2018;14(Suppl 2):58.

Alexander ES, Martin □, Collins MH, et al. J Allergy Clin Immunol. 2014;134(5):1084-1092.

ACADEMIC INTEREST AND RESEARCH ACTIVITIES RAMPING UP






"[Patients] will tell you "I am eating fine" but that they stopped eating meat because they have this fear that they are going to get another food impaction.... so it's not really that their disease got better, their symptoms got better because they are avoiding food..."

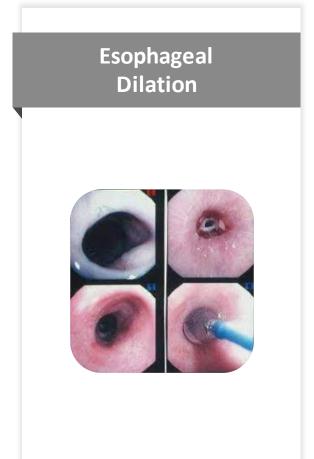
Dr Ikuo Hirano, Professor of Medicine at Northwestern University Feinberg School of Medicine

CURRENT U.S. TREATMENT APPROACHES ARE LIMITED











SUMMARIZING THE OPPORTUNITY IN EOE

- Increasing prevalence and incidence of EoE
- Limited access to high quality treatment options
- Challenge in consistency in managing disease, but high interest and excitement from HCPs
- Low overall patient awareness and education with long diagnosis times

Need for leadership in EoE



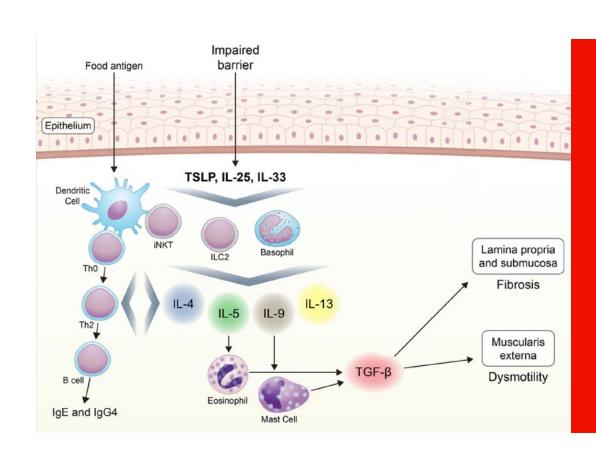
TAK-721 IS A POTENTIAL SOLUTION TO THE UNMET NEED IN EOE



Topically active, oral viscous suspension of budesonide, formulated specifically to target inflammation in the esophagus

TAK-721 is a synthetic second-generation, nonhalogenated corticosteroid having potent topical anti-inflammatory and glucocorticoid activity

TAK-721 has a wide range of inhibitory activities against multiple cell types



PIONEERING CLINICAL DEVELOPMENT PROGRAM OF FIRSTS FOR EOE, PARTNERING WITH FDA





Orphan Drug Designation in EoE (2006)



Breakthrough Therapy Designation in EoE (2016)



NDA submitted on EoE (2020)



Comprehensive development program of EoE specific Ph2 & Ph3 studies, aligned with FDA, and largest completed studies specific to EoE



To develop and validate with FDA a Patient Reported Outcome tool specific to EoE – Dysphagia Symptom Questionnaire (DSQ)



Ph3 program covering histology, symptoms & endoscopy, as well as adolescents and adults in one program

ORBIT 1 STUDY: CO-PRIMARY ENDPOINTS MET FOR HISTOLOGY & SYMPTOMS



Results presented at presidential plenary at ACG, Texas, Oct 2019

Histologic Response at 12 Weeks

(peak ≤ 6 eosinophils/hpf on biopsy)

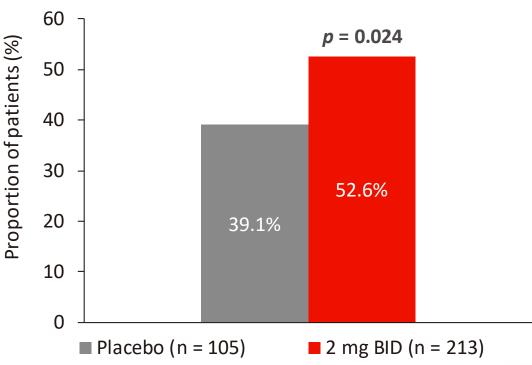
Declare statistical significance if p < 0.05

80 p < 0.001 50 - 40 - 30 - 53.1% 10 - 1.0% Placebo (n = 105) 2 mg BID (n = 213)

Symptom Response at 12 Weeks

(≥ 30% reduction in DSQ score¹)

Declare statistical significance if p < 0.05



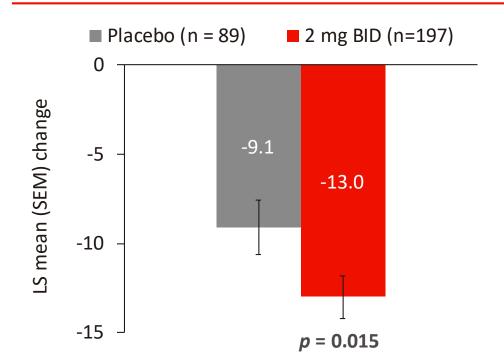


KEY SECONDARY EFFICACY ENDPOINT MET

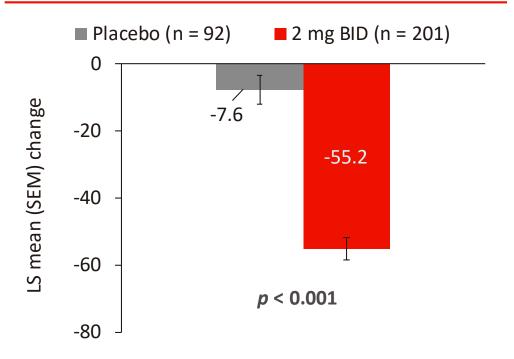


Change in **DSQ score from baseline** to week 12 of therapy

P value required = 0.05



Change in overall **peak eosinophil counts** from baseline to week 12 of therapy

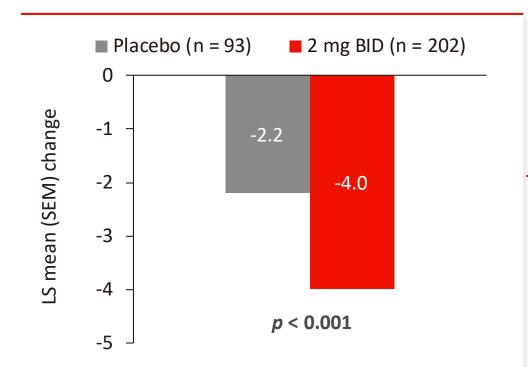


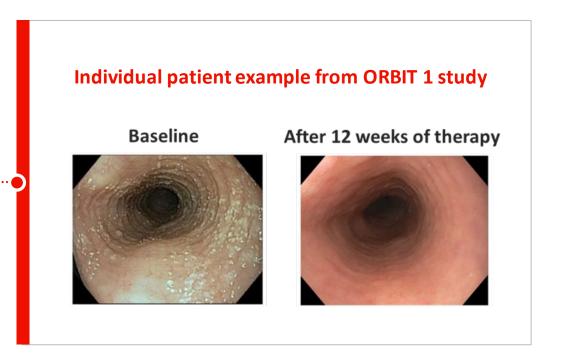


ENDOSCOPIC APPEARANCE (EREFS) ENDPOINT MET AT 12 WEEKS



Change to **total EREFS score** from baseline to week 12 of therapy







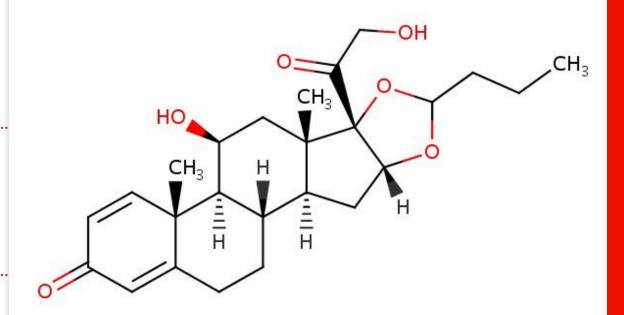
SAFETY RESULTS CONSISTENT WITH KNOWN SAFETY PROFILE OF BUDESONIDE



TAK-721 was well tolerated

Treatment-emergent adverse events (TEAEs) were similar for TAK-721 (61.0%) and placebo (61.0%) groups after 12 weeks

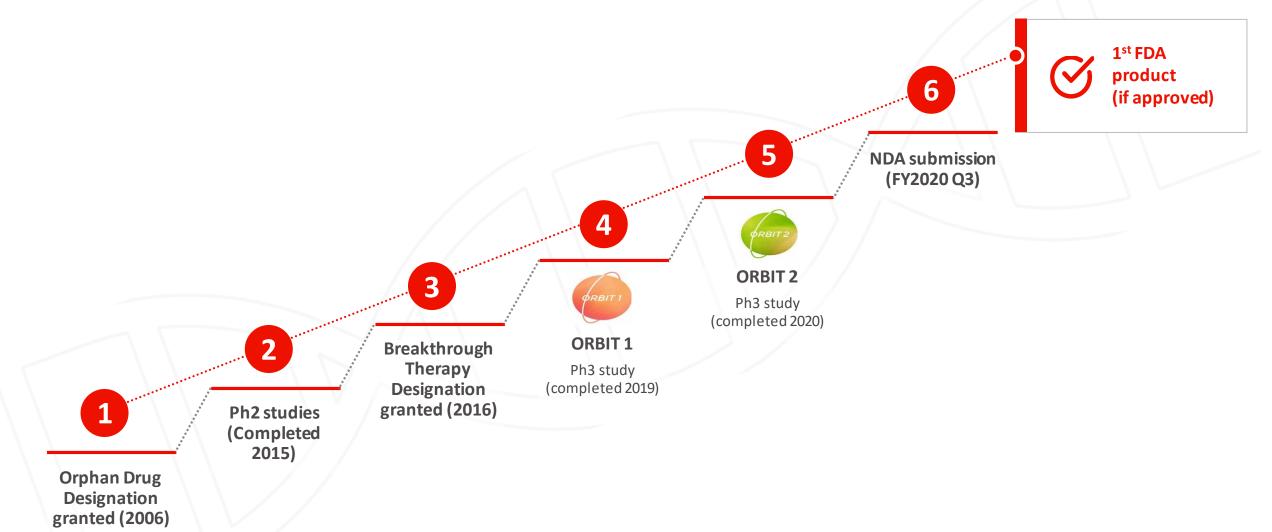
Most TEAEs reported were mild or moderate in severity





A LEADERSHIP PATH TO 1ST POTENTIAL U.S. APPROVAL NEXT **YEAR**





TAK-721 POTENTIAL LAUNCH AS 1ST FDA APPROVED PRODUCT IN EOE TO SET STANDARD AS 1ST LINE THERAPY



1st line Therapy



Biologic Treatments

Currently in trials

Later Line Therapy



WE AIM TO ACHIEVE BROAD ACCESS FOR PATIENTS TO AN APPROVED TREATMENT





Broad Patient Access

Strong value proposition for payers

Many patients currently **pay full out-of-pocket** for off-label treatments

Objective to make TAK-721 accessible to as many patients as possible

Services and solutions to enable access to TAK-721

U.S. BUSINESS UNIT WELL PREPARED FOR LAUNCHING TAK-721 BRAND Takeda





U.S. BUSINESS UNIT WELL PREPARED FOR LAUNCHING TAK-721 BRAND Taked





HCP

Field Force

Medical, Thought Leader Liaisons and Sales personnel already hired and established to support **EoE launch**

Disease State Education

New Digital approach to bolster EoE awareness with the launch of SeeEoE.com

KOL Engagement and Congress Presence

First disease state awareness effort launched at ACG, as well as commercial and medical advisory boards completed.

PATIENT

Patient Awareness

Launch of a patient centric disease state awareness campaign through digital channels

Product Access

Ensuring the right support with patient services and market access plans in place

Launch formulation

Development of new formulation for launch

Partnership with patient advocacy

• To understand educational and support gaps to improve diagnosis and standard of care

TOGETHER. BEYOND.



Leadership in Inflammatory
Bowel Disease (IBD)



N

Leadership in

Motility & Acid Related

Disorders







Leadership in















REINFORCING LEADERSHIP IN GI WITH POTENTIAL FIRST FDA APPROVED THERAPY IN EOE



Unmet need in EoE is high, leadership needed

Eohilia is specifically designed to tackle EoE

Takeda is strongly positioned to launch Eohilia

AGENDA



TIME (EST)	TIME (JST)	AGENDA	
17:00 - 17:10	07:00 - 07:10	Takeda: A Global Values-Based, R&D-Driven Biopharmaceutical Leader Christophe Weber, President & CEO	
17:10 – 17:25	07:10 - 07:25	Following Through On Our Commitment To Deliver Innovative Medicines To Patients: Spotlight On Select Wave 1 Programs Andy Plump, President, R&D	
17:25 – 17:35	07:25 – 07:35	Entyvio Case Study: Building A Gold Standard Therapy Along The Patient Journey Ramona Sequeira, President, USBU & Global Portfolio Commercialization	
17:35 – 18:05	07:35 - 08:05	TAK-721 Deep Dive: Potential To Be First FDA-Approved Agent With Indication For Eosinophilic Esophagitis Mike Nedham, Global Program Leader for TAK-721, Global Product & Launch Strategy	
18:05 – 18:35	08:05 - 08:35	TAK-003 Deep Dive: Live-Attenuated Tetravalent Vaccine For Prevention Of Dengue Disease Rajeev Venkayya, President, Global Vaccine Business Unit	
18:35 – 19:15	08:35 - 09:15	Panel Q&A Session	
		Appendix 1: Wave 1 Pipelines One-Pager Summaries Appendix 2: Epidemiology Data Appendix 3: Clinical Trial Summary	



TAK-003 Deep Dive: Live-Attenuated Tetravalent Vaccine For Prevention Of Dengue Disease



Rajeev Venkayya

President, Global Vaccine Business Unit

DENGUE IS A TOP TEN THREAT TO GLOBAL HEALTH

World Health Organization, 2019¹





>3.9 BILLION

people around the globe are at risk of dengue²



390 M

Estimated infections each year²



>100

Endemic countries, primarily in Asia and Latin America²



A leading cause of hospitalization and death in children and adults in endemic regions²

[.] World Health Organization (WHO). Top ten threats to global health in 2019. https://www.who.int/news-room/cnotlight/ten-threats-to-global-health-in-2019

room/spotlight/ten-threats-to-global-health-in-2019

^{2.} WHO. Dengue and Severe Dengue. https://www.who.int/news-room/fact-sheets/detail/dengue-and-severe-dengue

FASTEST-SPREADING MOSQUITO-BORNE VIRAL DISEASE¹





Four strains of the dengue virus (DENV) 1-4 spread by the *Aedes aegypti* and *Aedes albopictus* mosquitos²

All four strains of dengue may be circulating at any time, and it is not always known which strain is present³

The second infection with a different strain could lead to more severe disease⁴

Unlike other mosquito-borne diseases, such as malaria, a targeted treatment for dengue does not exist^{5,6}

WHO. https://www.who.int/images/default-source/departments/ntd-library/dengue/infographics-andillustrations/dengue-infographic.png?sfvrsn=ae8ce604_8

^{2.} WHO. Promoting dengue vector surveillance and control https://www.who.int/activities/promoting-dengue-vector-surveillance-and-control

Mol Biol Evol. 2010 Apr; 27(4): 811–818. Epidemic Dynamics Revealed in Dengue Evolution: https://www.ncbi.nlm.nih.gov/pmc/articles/PMC2877535/

JR Soc Interface. 2013 Sep 6; Interactions between serotypes of dengue highlight epidemiological impact of cross-immunity. https://www.ncbi.nlm.nih.gov/pmc/articles/PMC3730691

WHO. Malaria. https://www.who.int/news-room/fact-sheets/detail/malaria

WHO. Dengue and Severe Dengue, https://www.who.int/news-room/fact-sheets/detail/dengue-and-severe-dengue

GEOGRAPHICAL RANGE OF DENGUE IS EXPANDING



More than 6 billion people could be at risk for dengue by 2080 due to population growth in endemic areas¹

*MICs are defined as those with a GNI per capita between \$1,036 and \$12,535³ It includes countries classified as Low Middle Income and High Middle Income. Limited data on dengue burden in low income countries

Dengue is found mostly in urban and semi-urban areas in tropical and sub-tropical climates.

Globalization, urbanization and climate change are contributing to rise in disease¹

More than 90% of dengue cases occur in Middle Income Countries* (MICs)^{2,3,4}

- Brazil: 2 million cases, 2019⁵
- Philippines, ~400,000 cases, 2019⁶

Burden of dengue is placing additional strain on countries dealing with COVID-19⁷

Income Classification: World Bank: List of Economies (June 2018), https://datahelpdesk.worldbank.org/knowledgebase/articles/906519-world-bank-country-and-lending-groups

 ^{5.}Messina, J.P., Brady, O.J., Golding, N. et al. The current and future global distribution and population at risk of dengue. Nat Microbiol 4, 1508–1515 (2019). https://doi.org/10.1038/s41564-019-0476-8

Cases: Supplement to Stanaway JD, Shepard DS, Undurraga EA, et al. The global burden of dengue: an analysis from the Global Burden of Disease Study 2013. Lancet Infect Dis 2016; published online Feb 10. http://dx.doi.org/10.1016/S1473-3099/16)00026-8. Accessed Jan 14, 2019

²⁰¹⁸ World Development Indicators. World Bank

https://databank.worldbank.org/data/reports.aspx?source=2&series=NY.GDP.MKTP.CD&country=#.

WHO. https://www.who.int/news/item/21-11-2019-who-region-of-the-americas-records-highest-number-of-dengue-cases-in-history-cases-spike-in-other-regions

WHO. https://www.who.int/docs/default-source/wpro---documents/emergency/surveillance/dengue/dengue/ 20201105.pdf?sfvrsn=fr80101d_42

^{7.} Harapan H, Ryan M, Yohan B, et al. Covid-19 and dengue: Double punches for dengue-endemic countries in Asia [published online ahead of print, 2020 Sep 18]. Rev Med Virol. 2020;e2161. doi:10.1002/rmv.2161

OUTBREAKS CAN OVERWHELM HOSPITALS AND FAMILIES

Hospitals and clinics struggle with increased cases

- Areas may see more than 400%+ increase of cases in one month¹
- Thousands of patients may be admitted to hospitals in just a few days²
- Makeshift treatment wards, and ordinary wards are converted to dengue wards¹

Medical costs of dengue can be great. Households bear a substantial burden of this cost

- Average cost range \$36-\$2,000 per person hospitalized in endemic countries³
- Families may spend 15-23% of monthly household income for hospitalizations, or more, depending on socioeconomic factors^{4,5}

It was scary. Both public and private service centres were overflowing. The urgent care centres in private hospitals were also over capacity.1

^{1.} PLOS. Neglected Tropical Disease. Societal impact of dengue outbreaks: Stakeholder perceptions and related implications. A qualitative study in Brazil, 2015

WHO scales up response to worldwide surge in dengue https://www.who.int/newsroom/feature-stories/detail/who-scales-up-response-to-worldwide-surge-in-

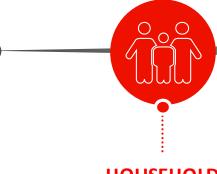
Shepard, et al. Lancet Infect Dis 2016;16:935-41

Tozan Y, Ratanawong P, Sewe MO, Wilder-Smith A, Kittayapong P. Household costs of hospitalized dengue illness in semi-rural Thailand. PLoS Negl Trop Dis. 2017;11(9):e0005961

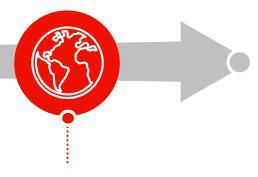
Sri Lanka Journal of Child Health, 2014; 43(4): 205-207. Economic cost of hospitalized non-fatal paediatric dengue at the Lady Ridgeway Hospital for Children in Sri Lanka

THE ECONOMIC IMPACT OF DENGUE IS BROAD¹⁻⁴









HOUSEHOLD

Health care expenditures

Direct medical and non-medical costs

Care-related productivity

Indirect costs: time off work & school for patients and their caregivers

GOVERNMENT

Vector control, surveillance and communication costs

Dengue outbreak control costs

Additional expenses for communication, surveillance, vector control, health care personnel, etc.

MACROECONOMIC IMPACT

Economy and social

Trade and tourism, foreign direct investment

Country productivity

Long-term fatigue impacts educational level, labor supply and productivity

Behavior

Investment for children and young adults, economic condition within family and community (consumption of goods)

^{3.} Bärnighausen, et al. Semin Immunol 2013:25:104–13

[.] Bloom, 4th International Conference on Tropical Medicine 2014

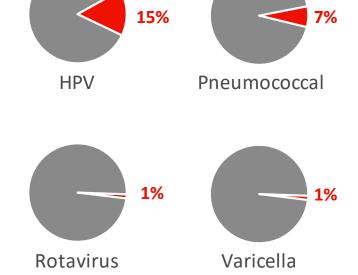
LARGE ELIGIBLE POPULATION FOR DENGUE VACCINATION

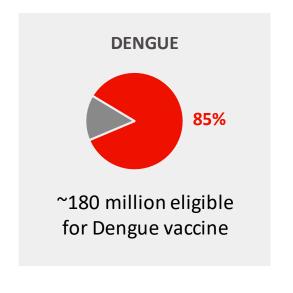


Vaccine Eligible Population In Endemic Countries For A Dengue Vaccine Far Exceeds Any Recently Launched Vaccine¹

% of Overall Population that is Vaccine Eligible (Brazil)²

RECENTLY LAUNCHED VACCINES

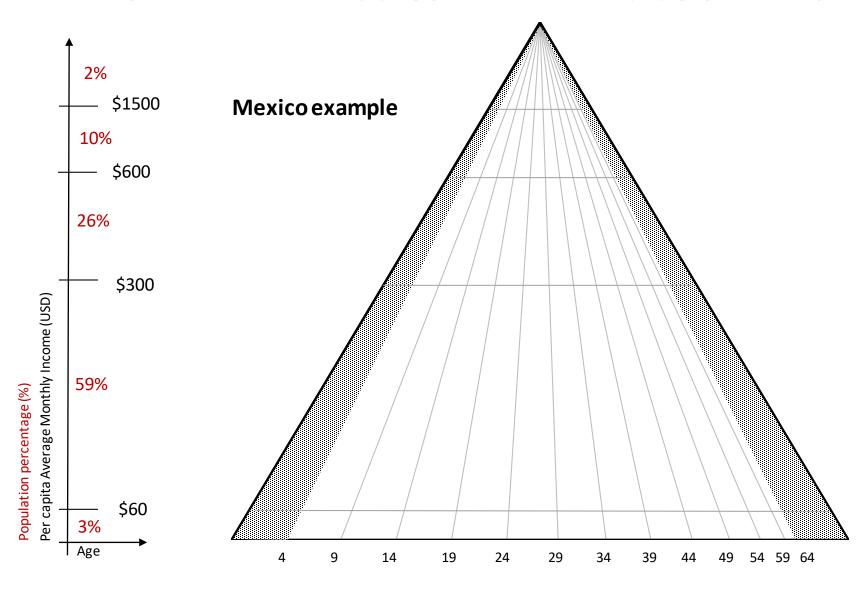




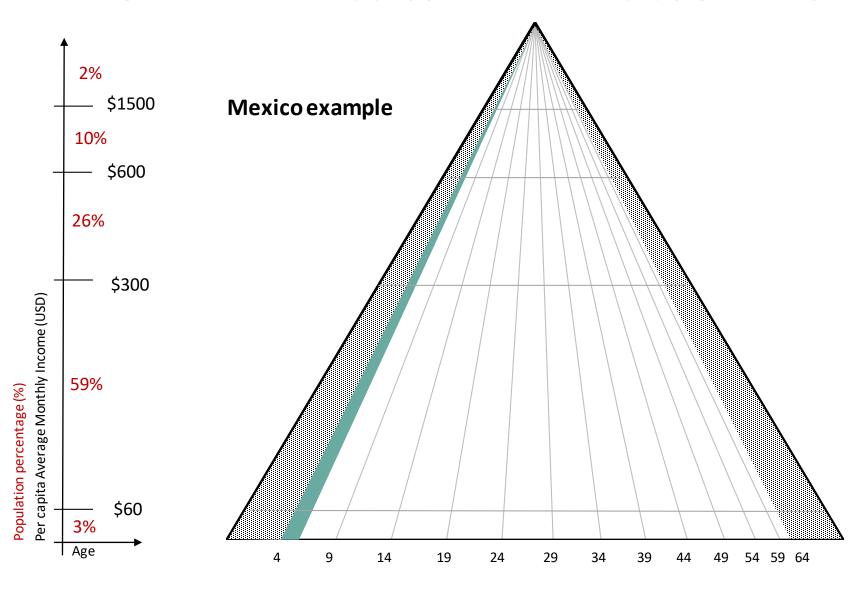
Larger and more diverse cohorts

- Urban and rural dwellers
- Children, adolescents, adults
- Men and women

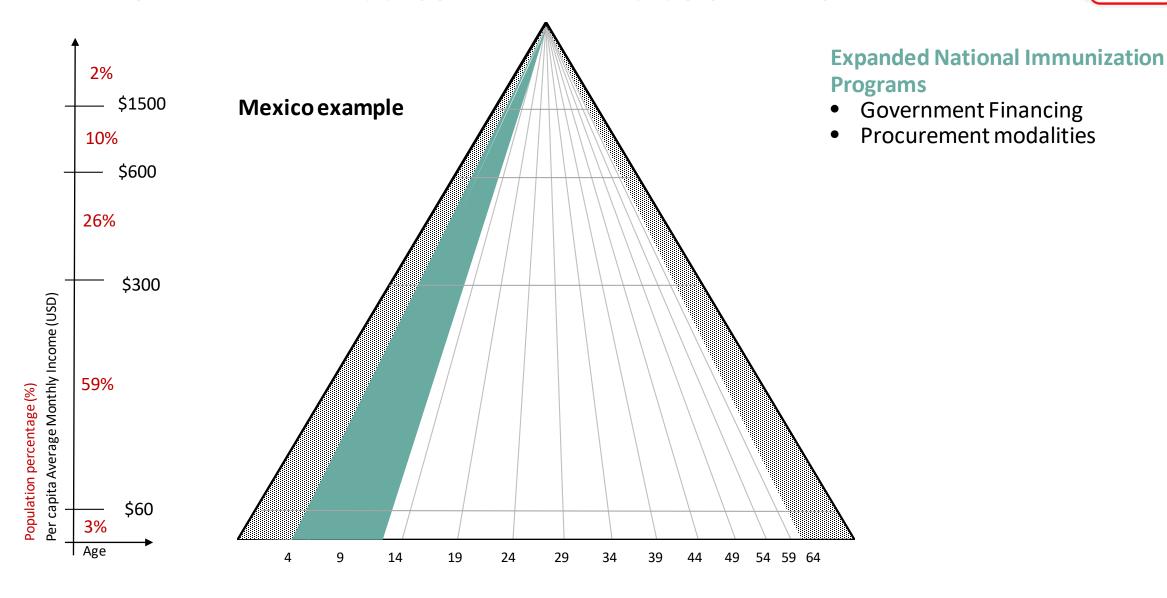




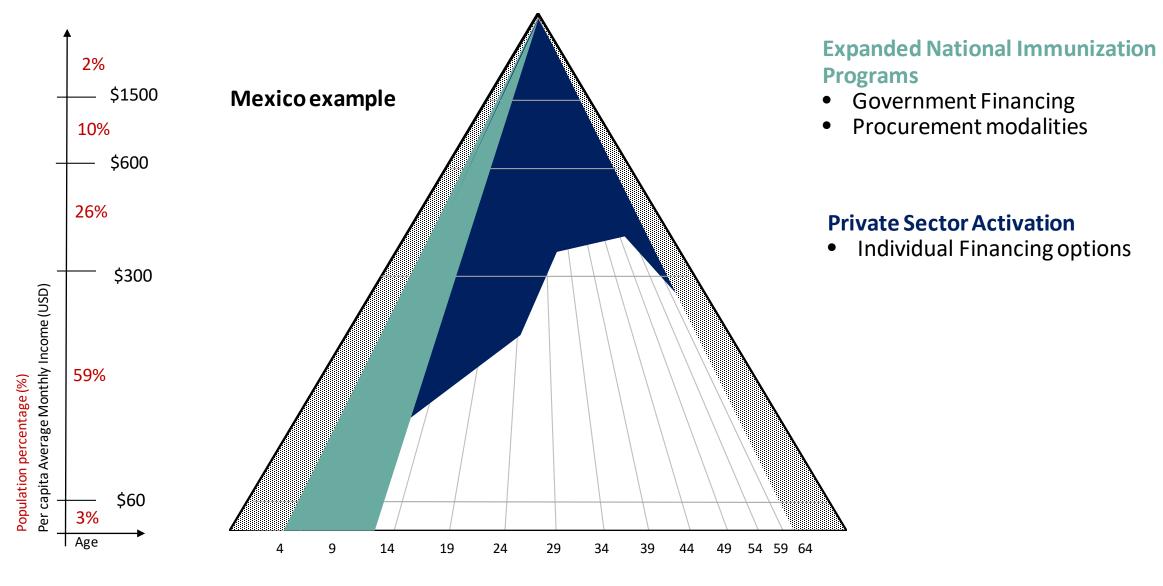




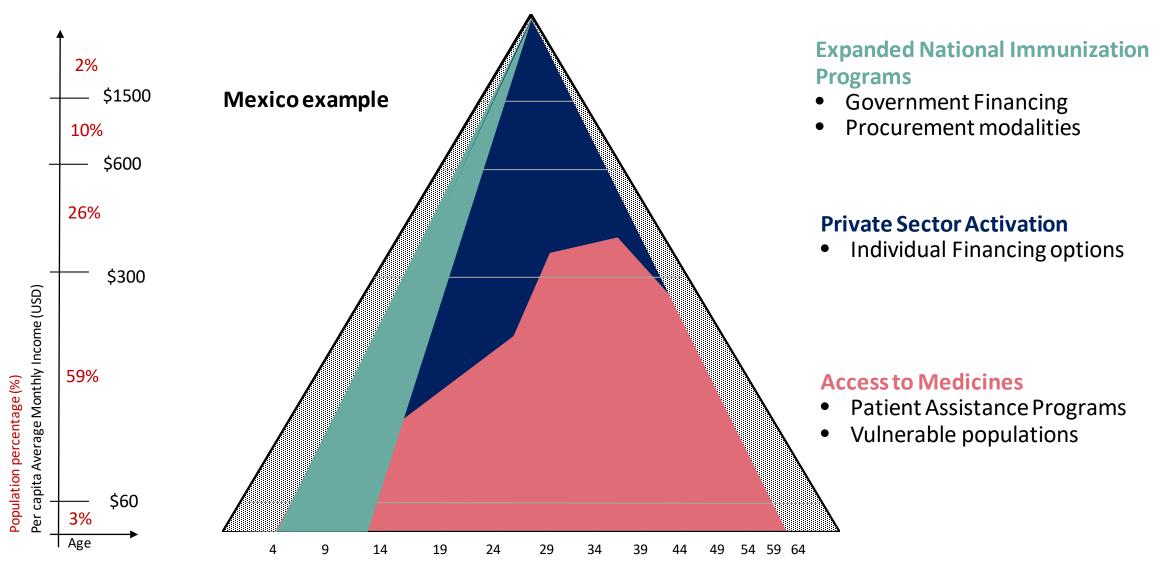












UTILITY FOR TRAVEL AND NON-ENDEMIC MARKETS





More than 90 million arrivals* from the US, Canada and Europe to dengue endemic countries in 2018³

*non-resident visitors



CDC. Yellow Book. https://wwwnc.cdc.gov/travel/yellowbook/2020/travel-related-infectious-diseases/dengue
World Tourism Organization Yearbook of Tourism Statistics, Data 2014 – 2018, 2020 Edition https://tillvaxtverket.se/download/18.5d4267f7170c014f2fcbbaa/1583832450663/Yearbook_2020_ed.pdf

TAK-003 HAS THE POTENTIAL TO HELP ADDRESS THE MASSIVE GLOBAL BURDEN OF DENGUE



TAK-003 is being developed by Takeda to protect children and adults against all four virus serotypes, regardless of previous dengue exposure

Based on a live-attenuated dengue serotype 2 virus, which provides the genetic "backbone" for four dengue serotypes represented in the vaccine

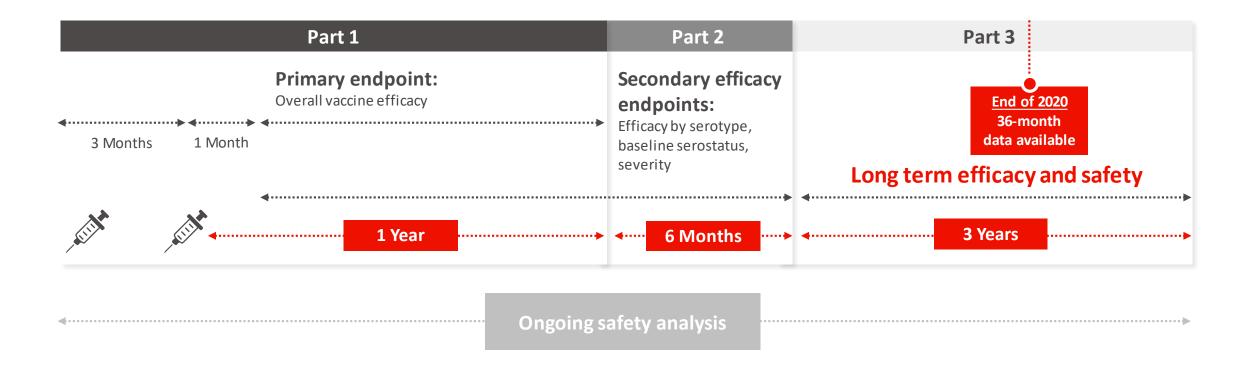
Designed to stimulate multiple arms of the immune system



PIVOTAL PHASE 3 TRIAL DESIGN



DEN-301: 20,099 children (aged 4–16 years) were randomized 2:1 to receive either TAK-003 or placebo in endemic countries in Latin America and Asia; subjects were balanced across geographies¹



TAK-003 EFFICACIOUS AGAINST DENGUE ILLNESS WITH A STRONG SAFETY PROFILE



DEN-301 met the primary endpoint at 12 months¹





80% EFFICACY AGAINST DENGUE ILLNESS

80.2% (73.3 to 85.3; p<0.001) overall vaccine efficacy (VE) across serotypes and serostatus¹



90% EFFICACY AGAINST **HOSPITALIZATION**

90.4% (82.6 to 94.7; p<0.001) VE against hospitalized dengue across serotypes and serostatus²



BROAD PROTECTION

VF was similar in baseline seropositive and seronegative individuals: 76.1% (68.5 to 81.9) **VE and 66.2%** (49.1 to 77.5) **VE**, respectively²



VARIED RESULTS BY SEROTYPE²

DENV1: 69.8% VE (54.8 to 79.9) **DENV2: 95.1% VE** (89.9 to 97.6) **DENV3: 48.9% VE** (27.2 to 64.1) DENV4: Insufficient cases to

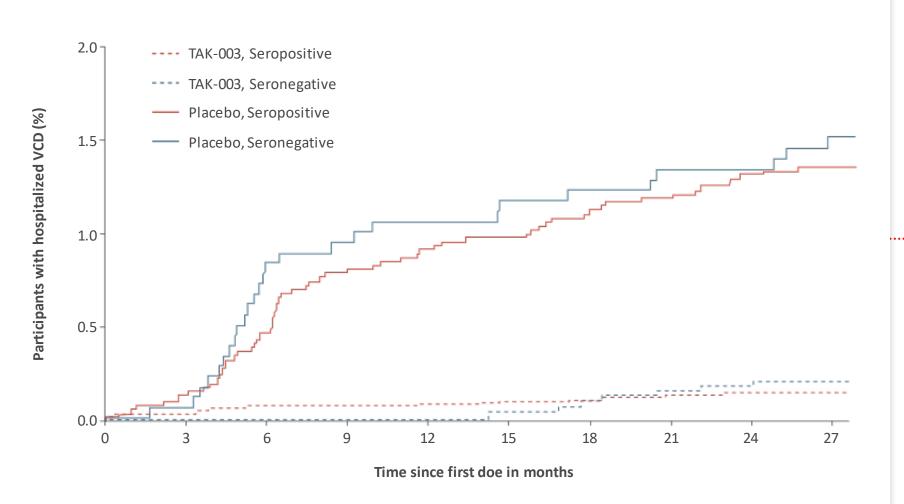
determine VE

TAK-003 was generally well tolerated, with a strong safety profile to date^{1,2}

HOSPITALIZATIONS REDUCED BY APPROXIMATELY 90%



Through 24 Months¹



	Overall VE	89.2% (82.4, 93.3)
0	Baseline Sero-	87.0% (70.1, 94.3)
	Baseline Sero+	90.0% (81.9, 94.5)

Seronegative at baseline: seronegative to all four dengue serotypes; Seropositive at baseline: reciprocal neutralizing antibody titer >= 10 for one or more dengue serotypes. VCD: virologically confirmed dengue

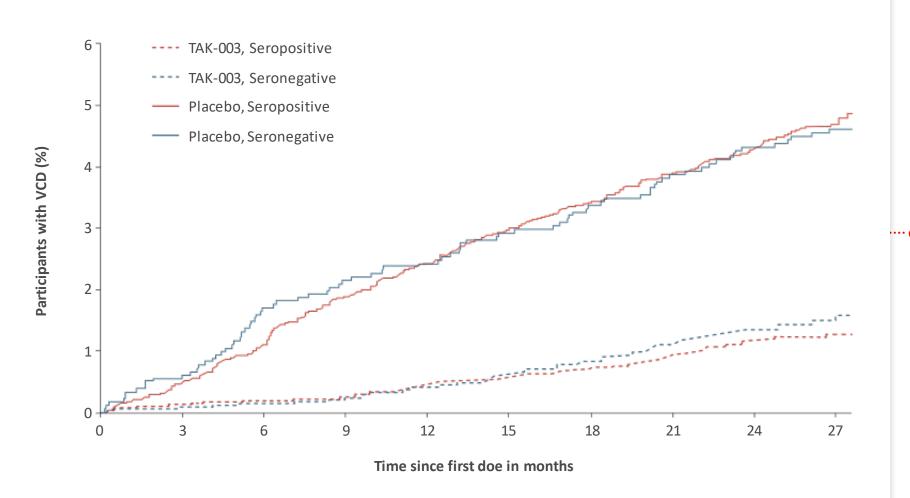
VE: Vaccine Efficacy (95% CI)

L. Takeda data on file. Presented at the American Society of Tropical Medicine and Hygiene Annual Meeting, November 17, 2020

DENGUE ILLNESS REDUCED BY MORE THAN 70%

Through 24 Months¹





	Overall VE	72.7% (67.1 to 77.3)
5	Baseline Sero-	67.0% (53.6, 76.5)
	Baseline Sero+	74.8% (68.6, 79.8)

Seronegative at baseline: seronegative to all four dengue serotypes; Seropositive at baseline: reciprocal neutralizing antibody titer >= 10 for one or more dengue serotypes. VCD: virologically confirmed dengue

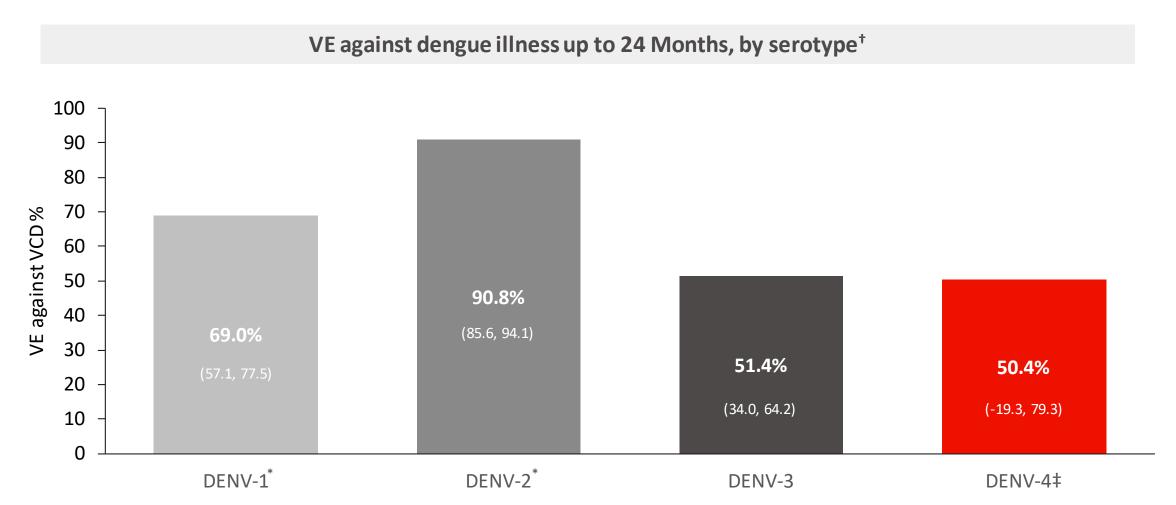
VE: Vaccine Efficacy (95% CI)

^{1.} Takeda data on file. Presented at the American Society of Tropical Medicine and Hygiene Annual Meeting, November 17, 2020

EFFICACY VARIED BY SEROTYPE WITH GREATEST REDUCTIONS IN DENGUE ILLNESS OBSERVED FOR THE MOST PREVALENT SEROTYPE, DENV-2*



Through 24 Months¹



First dose to Year 2 post-second dose in the safety set

^{*} DENV-1 and DENV-2 have been seen most commonly in the study while DENV-4 least commonly.

[†]Data includes baseline seropositives and seronegatives

[‡]The total number of DENV-4 cases was low

Seronegative at baseline: seronegative to all four dengue serotypes; Seropositive at baseline: reciprocal neutralizing antibody titer >= 10 for one or more dengue serotypes.

^{65 |} VCD: virologically confirmed dengue

VE: Vaccine Efficacy (95% CI) 1. Takeda data on file. Presented at the American Society of Tropical Medicine and Hygiene Annual Meeting, November 17, 2020

SAFETY AND TOLERABILITY OF TAK-003

Through 24 Months



Strong safety profile up to 24 months after second dose of TAK-003¹

No evidence of disease enhancement in seronegative individuals^{1,2,3}

Slight increase in dengue fever* in the DENV-3 seronegative population at 18 months. Stabilized at 24 months^{1,3}

^{*}The finding was not statistically significant, a lack of efficacy.

^{1.} Takeda data on file. Presented at the American Society of Tropical Medicine and Hygiene Annual Meeting, November 17, 2020

Biswal S, et al. Efficacy of a tetravalent dengue vaccine in healthy children and adolescents. N Engl J Med. 2019
Biswal S, et al. Efficacy of a tetravalent dengue vaccine in health children aged 4-16 years: a randomized, placebo-controlled, phase 3 trial. Lancet. 2020. doi:10.1016/S0140-6736(20)30414-1

STRONG EFFICACY AND SAFETY PROFILE TWO YEARS AFTER VACCINATION





Robust reduction of hospitalized dengue¹



Continued efficacy against dengue, with some waning efficacy seen between year 1 and year 2; evaluating potential for a booster¹



Similar efficacy regardless of previous dengue exposure¹

The observed level of efficacy continued to vary by serotype¹

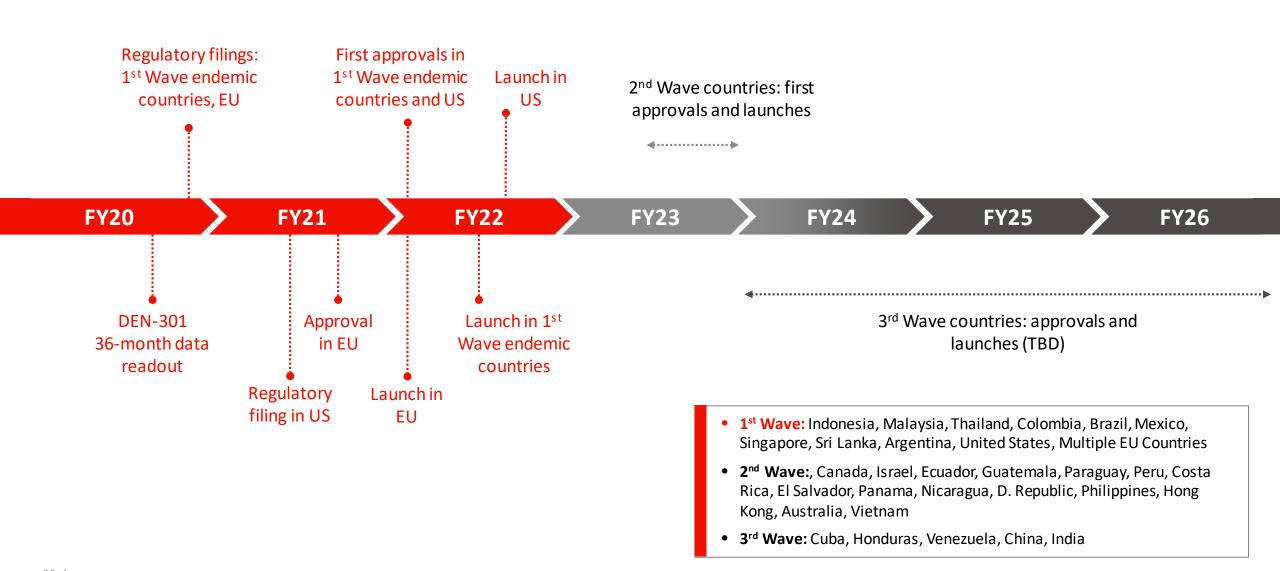


Well-tolerated in trial participants¹

Strong safety profile up to 24 months after second dose of TAK-003¹

EXPECTED MILESTONES





SUMMARY



Takeda building up capacity to fulfill 50+ million doses per year, meeting urgent need for a new dengue vaccine

First regulatory filings in endemic countries (Article 58), Europe and US expected in 2021

Estimate the dengue vaccine market could reach USD 1.5-2 billion annually by 2029¹

AGENDA



TIME (EST)	TIME (JST)	AGENDA
17:00 - 17:10	07:00 - 07:10	Takeda: A Global Values-Based, R&D-Driven Biopharmaceutical Leader Christophe Weber, President & CEO
17:10 – 17:25	07:10 - 07:25	Following Through On Our Commitment To Deliver Innovative Medicines To Patients: Spotlight On Select Wave 1 Programs Andy Plump, President, R&D
17:25 – 17:35	07:25 - 07:35	Entyvio Case Study: Building A Gold Standard Therapy Along The Patient Journey Ramona Sequeira, President, USBU & Global Portfolio Commercialization
17:35 – 18:05	07:35 - 08:05	TAK-721 Deep Dive: Potential To Be First FDA-Approved Agent With Indication For Eosinophilic Esophagitis Mike Nedham, Global Program Leader for TAK-721, Global Product & Launch Strategy
18:05 - 18:35	08:05 - 08:35	TAK-003 Deep Dive: Live-Attenuated Tetravalent Vaccine For Prevention Of Dengue Disease Rajeev Venkayya, President, Global Vaccine Business Unit
18:35 – 19:15	08:35 – 09:15	Panel Q&A Session
		Appendix 1: Wave 1 Pipelines One-Pager Summaries Appendix 2: Epidemiology Data Appendix 3: Clinical Trial Summary

TODAY'S SPEAKERS



Vaccine Business Unit



TAK-721, Global Product &

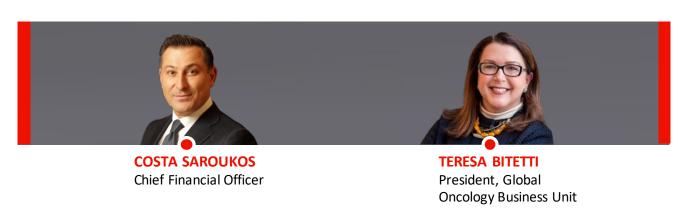
Launch Strategy

Available for Q&A

Global Portfolio

Commercialization

Development



Better Health, Brighter Future

Appendix 1 Wave 1 Pipelines One-Pager Summaries



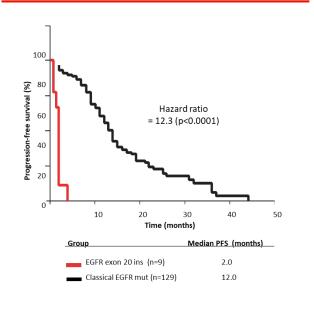
(~4K patients in U.S., 20-30K WW)

WW: World Wide annual incidence

Potential New Standard Of Care For NSCLC Patients With EGFR Exon20 Insertion Mutations


MECHANISM EGFR TKI specifically designed for Exon20 insertions Patients with EGFR Exon20 insertion mutations have no approved targeted therapy Approved EGFR TKIs are not designed to treat Exon20 insertions **PATIENT** Current treatment approaches including chemotherapy, approved EGFR inhibitors at recommended dose, and JOURNEY/ immunotherapy all deliver <6 months PFS across all lines of therapy **UNMET NEED** • Greatest unmet need for the exon 20 insertion population is a targeted therapy that improves survival with an acceptable side effect profile Phase 1/2 study of mobocertinib in 2L+ NSCLC with Exon20 insertions showed promising efficacy with a **KEY DATA** 43% confirmed response rate in the intent-to-treat population with a DOR of 13.9 months and a 7.3 months PFS MARKET Globally, 1-2% of non-small cell lung cancer cases have an EGFR Exon20 insertion mutations

Approved EGFR TKIs do not demonstrate significant PFS benefit in EGFR exon20 insertions



DEVELOPMENT STATUS & **EXPECTED MILESTONES**

OPPORTUNITY



- Ph1/2 EXCLAIM study (single-arm) in relapsed/refractory patients could support first filings in FY20
- Ph-3 EXCLAIM-2 study (vs. chemo) in first-line now recruiting
- Partnerships for companion diagnostic for EGFR exon 20 insertions with Thermo Fisher in the US/JP/EU, Foundation Medicine in the US & Amoy Diagnostics in China

PEVONEDISTAT (TAK-924)

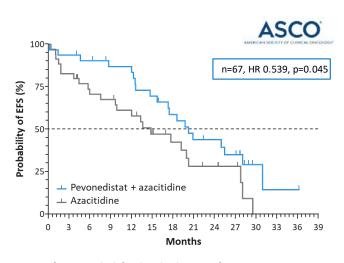
Potential To Be First Novel Therapy In HR-MDS In Over A Decade

MECHANISM NEDD8-activating enzyme (NAE) inhibitor Patients with HR-MDS have a poor prognosis, diminished QoL, higher chance of transformation to AML and limited treatment options **PATIENT** • Outcomes are poor and, even with current treatment options, mortality rates remain high. JOURNEY/ Median survival for HR-MDS is 12-15 months, and 10 - 15 months for AML **UNMET NEED** Economic burden of supportive care is substantial: Hospitalizations are common and many patients are transfusion dependent HR-MDS: combination of pevonedistat and azacitidine demonstrated benefit across several clinically meaningful endpoints, including OS, EFS, CR and transfusion independence, with a safety profile similar to azacitidine alone. **KEY DATA** • Adding pevonedistat to azacitidine doubled CR (51.7% vs. 26.7%), and demonstrated potential to improve OS and EFS Unfit AML: promising clinical activity in elderly AML in a Phase 1b study • ORR 60% with a trend towards improved survival in secondary AML MARKET 1L HR-MDS: ~7K patients in U.S., 15-20K in G7 (~80% transplant ineligible) 1L AML: ~19K patients in U.S., 35-40K in G7 (~50% transplant ineligible) **OPPORTUNITY**

DEVELOPMENT
STATUS &
EXPECTED
MILESTONES



P2001: Phase 2 proof of concept In HR-MDS



EFS: Event free survival, defined as death or transformation to AML

- US FDA granted BTD in July 2020
- Clinical development efforts in emerging markets including China have been integrated into overall program strategy
- Combination study with pevonedistat, venetoclax and azacitidine actively enrolling
- External collaborations have also been broadly but strategically leveraged to develop additional pevonedistat combinations in other AML/MDS populations



Potential Transformative "Off-the-shelf" Cell Therapy For Multiple Cancers

MECHANISM CD19 CAR-NK cell therapy Significant need for an efficacious, off-the-shelf cell therapy with an improved toxicity profile **PATIENT** • Patients with CD19 positive B-cell malignancies who cannot receive CAR-T have a median overall survival of <10 JOURNEY/ months **UNMET NEED** Current CAR T-cell therapies require a multi-week manufacturing process, use is restricted to specialized transplant centers, and they are associated with toxicity including cytokine release syndrome or neurotoxicity Encouraging Phase 1/2 data in CD19+ B-cell malignancies, with efficacy comparable to CAR-T therapies • 73% of patients responded to therapy (8/11) and 64% of patients had a complete response (7/11) • No occurrence of cytokine release syndrome, neurotoxicity, or graft-versus host disease **KEY DATA** Opportunity to broaden access due to lower total cost of care and easier logistics • "Off the shelf" therapy enables treatment of patients without delay, and can be administered outpatient, which can reduce logistic burden and decrease health resource utilization and costs **MARKET** 3L+ DLBCL, CLL, iNHL: ~9K patients in U.S., 15-25K in G7 Potential to advance to 2L therapy and to expand CAR-NK platform to other malignancies **OPPORTUNITY** 3L+ DLBCL, CLL, iNHL

PH1/2 DATA: 47-YEAR OLD MALE WITH RELAPSED TRANSFORMED DOUBLE-HIT (C-MYC/BCL-2) DLBCL



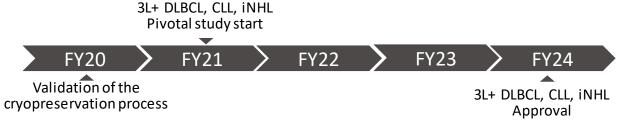


BASELINE SCAN

DAY 30 POST CAR19-NK

Data from Dr. Katy Rezvani, MD Anderson Cancer Center

DEVELOPMENT
STATUS &
EXPECTED
MILESTONES



 Potential to advance to 2L therapy and to expand CAR-NK platform to other malignancies

Potential 1st Approved Treatment In Over 10 Years For Patients With Post-transplant CMV Infection

Maribavir is an oral benzimidazole riboside with activity against cytomegalovirus, that blocks nuclear **MECHANISM** egress of viral capsids through the inhibition of protein kinase UL97¹⁻⁷ Existing therapies are unapproved for treatment of post-transplant CMV infection; clinical utility is significantly limited by severe toxicities requiring hospitalization and resistance development **PATIENT** • Existing SOC are 1st L valganciclovir, ganciclovir; 2nd L foscarnet, cidofovir- all are unapproved for JOURNEY/ post-transplant CMV treatment, and all have severe toxicities (myelosuppression and nephrotoxicity) **UNMET NEED** • A CMV prophylaxis therapy was approved in US (2017), EU (2018), Japan (2018). Label limited to CMV prophylaxis only, in high-risk HSCT patients (so not for Solid Organ transplant). • In a Phase 2 trial in pre-emptive treatment (1L) post-transplant CMV patients, TAK-620 demonstrated similar efficacy with lower incidence of myelosuppression versus standard of care (valganciclovir.) **KEY DATA** In a Phase 2 trial in refractory/resistant (R/R) post-transplant CMV patients, maribavir ≥400 mg twice daily was active; no new safety signals were identified.

>46k patients experience CMV infection (14k in the USA)

• >10k patients fail 1st line SOC, so refractory/resistant to SOC

PHASE 2 DATA IN 2L R/R CMV PUBLISHED IN CLINICAL INFECTIOUS DISEASES⁶

Efficacy endpoint: Clearance of CMV DNA within 6 weeks

Overall: 67% efficacy



Large improvement over historical outcomes (~50%)8-11

Favorable safety profile



No treatment discontinuation due to nephrotoxicity and myelosuppression

PHASE 2 DATA IN 1L CMV PUBLISHED IN NEJM¹⁰

Efficacy endpoint: Clearance of CMV DNA within 6 weeks

Maribavir Valganciclovir

Clearance of CMV

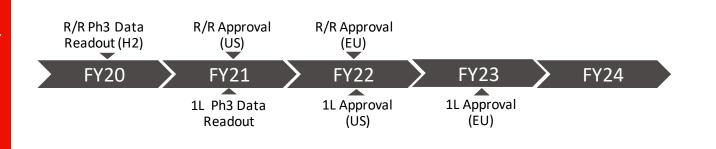
Incidence of Neutropenia

79%	67%
6%	22%

DEVELOPMENT STATUS & EXPECTED MILESTONES

MARKET

OPPORTUNITY



- 303 Study: Multicenter, Randomized, Active-controlled, Open-label maribavir vs. investigator-assigned treatment in HSCT and SOT patients with CMV infections, disease resistant or refractory to prior therapy
- 302 Study: Multicentre, Randomized, Double-blind, Non-Inferiority study of maribavir vs. valganciclovir as a pre-emptive therapy of 1st episode CMV infection in treatment naïve HSCT recipients

- Chou S, Marousek GI. J Virol. 2008;82:246-53;
- Chou S. Curr Opin Infect Dis. 2015;28:293-9;
 - Krosky PM, et al. J Virol. 2003;77:905-14;
 - Maertens J. et al. N Engl J Med. 2019:381:1136–47: 8.
- Papanicolaou GA, et al. Clin Infect Dis. 2019;68:1255-64;
- Prichard MN. Rev Med Virol. 2009;19:215-29;

Antimicrob Agents Chemother, 2014;58:128-35;

• >20k patients w/ treatment-limiting toxicity or recurrent CMV (6k in the USA)

Clin Infect Dis. 2019 Apr 8;68(8):1255-1264;

- Mehta et al, 2016 American Transplant Congress, Meeting abstract C279;
- 10. J Heart Lung Transplant. 2019; Vol. 38, Issue 12; p. 1268-1274;
- 11. N Engl J Med 2019; 381:1136-47

Potential To Be The First Product For Cognitive Impairment In Hunter Syndrome In US/EU

MECHANISM UNMET NEED KEY DATA

Recombinant human iduronate-2-sulfatase unique formulated for intrathecal injection directly into the CNS through a surgically implanted port to circumvent the blood brain barrier.

PATIENT JOURNEY/

Significant outstanding unmet need for a treatment that can address cognitive manifestation of the Hunter Syndrome, which affects the vast majority of patients (~60%).

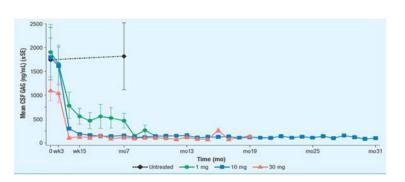
- Deficiency of iduronate-2-sulfatase can lead to a build-up glycosaminoglycans (GAGs) that affect the function of cells and tissues within the central nervous system, causing a progressive decline in cognitive abilities. Current therapies do not address cognitive deterioration due to their inability to cross the blood brain barrier
- TAK-609 will be first add-on therapy to Elaprase to halt/reduce cognitive decline in Hunter svndrome

- In Dec 2017 the pivotal study, despite demonstrating a significant reduction in CSF GAG's (-74%), failed to meet both primary and secondary endpoints; ad hoc analysis demonstrated potential efficacy in patients initiated on therapy before 6 years of age
- A Phase 2/3 open-label extension study is ongoing to further evaluate long-term safety and clinical outcomes of TAK-609 (49 patients treated) (Link to clinical trials.gov)

MARKET OPPORTUNITY

- 1 in 100,000 to 170,000 male births are affected by Hunter Syndrome (~600 patients in the U.S., ~4,600 in marketed territories¹). 2/3 of Hunter patients are affected by CNS manifestations.
- Global market approximately \$745M- \$780M²

REDUCTION IN CSF GAGS



The metabolites that accumulate as a result of the enzyme deficiency in Hunter Syndrome are declining on therapy compared to the range of GAG levels of untreated patients (black dotted line)

Source: Clinical Study Report Study SHP-609-094/302 (3 year data)

DEVELOPMENT **STATUS & EXPECTED MILESTONES**



- HGT-HIT-094: A Controlled, Randomized, Two-arm, Open-label, Assessor-blinded, Multicenter Study of Intrathecal Idursulfase-IT Administered in Conjunction With Elaprase® in Pediatric Patients With Hunter Syndrome and Early Cognitive Impairment
- SHP609-302: An Open Label Extension of Study HGT-HIT-094 Evaluating Long Term Safety and Clinical Outcomes of Intrathecal Idursulfase Administered in Conjunction With Elaprase® in Patients With Hunter Syndrome and Cognitive Impairment

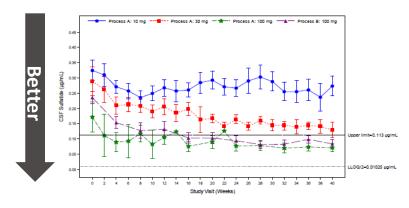
MPSII market in total somatic + CNS

Elaprase universe, it includes Sanofi Genzyme territory (APAC, ANZ, SA), it excludes China and India, from 2020 to 2026

Potential As The Only Therapy To Halt Rapid Progression Of Symptomatic Late Infantile MLD

Recombinant human arylsulfatase A (rhASA) unique formulated for intrathecal injection directly into **MECHANISM** the CNS through a surgically implanted port to circumvent the blood brain barrier Tremendous unmet need for a treatment that can slow, delay or stop disease progression, because no treatments exist so far. **PATIENT** Metachromatic leukodystrophy (MLD) is characterized by developmental delays, motor skill regression, cognitive impairment, and optic atrophy leading to paralysis and early death JOURNEY/ **UNMET NEED** • Late Infantile Onset patients (50-60% of prevalent cases) experience rapid motor function decline and death within 5 years of onset • Current standard of care relies on very weak options: palliative care, symptom management In Phase 1 study IDEAMLD, 2/12 children had a motor response with a dose dependent reduction of accumulated sulfatides in cerebrospinal fluid. Delayed motor decline 1.5-2 years vs. natural history. Those 2 patients treated with the highest dose (100mg EOW) maintained most motor function until age **KEY DATA** 5-6. Ph2b EMBOLDEN study is currently enrolling patient at dose of 150mg every week; topline data is anticipated to be available in FY22 0.7-1.4 per 100,000 live births, ~325 - 450 prevalent patients in the U.S.; ~11K worldwide MARKET (~2K reachable in total). In the near term, OTL-200 (Libmeldy), an ex-vivo gene therapy (expected EUCAN launch H1 2021 with a price range of EUR 2.5-3m¹), and TAK-611 will become available to MLD **OPPORTUNITY** patients. Global market size approximately \$ 500m-\$600m

TAK-611 REDUCES NEUROTOXIC SULFATIDES

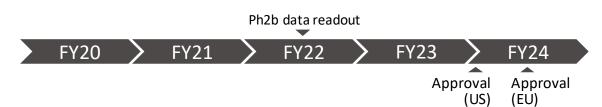


Sulfatide clearance requires uptake by cells and movement of enzyme into the acidic lysosome to become active

Thus reduction of toxic sulfatides indicates TAK-611 is taken up by oligodendrocytes and active in the lysosome

Source: Clinical Study Report Study HGT-MLD-070/071 (40 week data)

DEVELOPMENT
STATUS &
EXPECTED
MILESTONES

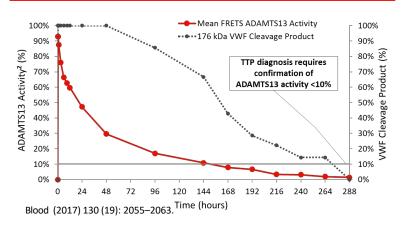


- IDEAMLD: Multicenter, open-label, dose-escalation study designed to evaluate the safety of up to 3 dose levels of TAK-611 administered via an intrathecal drug delivery device every other week for a total of 38 weeks to children with MLD.
- EMBOLDEN: Global, Multicenter, open-label, matched historical control study of intrathecal TAK-611 in subjects with late infantile MLD

Potential Transformational Therapy In cTTP & iTTP

Recombinant ADAMTS-13 enzyme replacement therapy aiming to reduce the abnormally high von **MECHANISM** Willebrand factor activity seen in TTP • Standard of care with on-demand or prophylactic plasma infusions is highly burdensome. **PATIENT** Replacement of ADAMTS13 to achieve sufficient levels is not possible in most cases with SoC. JOURNEY/ • Reduction of plasma dependency and improvement in short- and long-term morbidity seen as key **UNMET NEED** value drivers The first and only recombinant ADAMTS-13 enzyme replacement therapy in development for congenital Thrombotic Thrombocytopenic Purpura (cTTP) and immune-mediated TTP (iTTP) • Phase 1 study demonstrated evidence for TAK-755 activity in vivo, including effects on VWF **KEY DATA** multimers, platelet count, and serum LDH. TAK-755 was well tolerated, no serious adverse events occurred, and no anti-ADAMTS-13 antibodies were observed • TAK-755 will allow for ADAMTS-13 substitution that is 3-5 times higher than possible with plasma infusions resulting in peak plasma levels in the normal range. Congenital TTP: Global epidemiology ~1 per million; Treated patients: <500 in the U.S., 2.5K MARKET worldwide Immune TTP: Global epidemiology ~10 per million; patient events: < 2.5K in the U.S., ~14K worldwide **OPPORTUNITY** Sickle Cell disease epidemiology: ~100K in in the USA and ~150K in EU cTTP Ph3 data iTTP Ph2 data iTTP Ph3 data **DEVELOPMENT** readout readout readout **STATUS & FY21 FY23 FY24 FY25 EXPECTED MILESTONES** cTTP cTTP Approval (EU/JP) Approval (US)

TAK-755 PK PROFILE AND PD EFFECT ON VWF CLEAVAGE AT 40 IU/KG

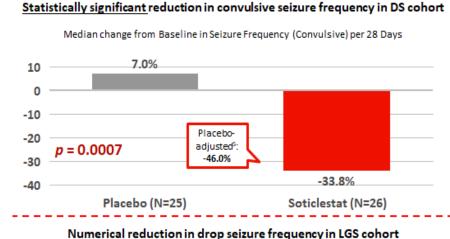


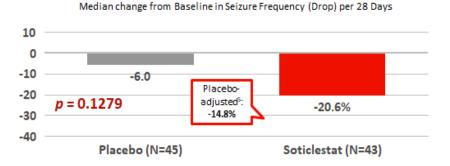
- TAK-755 therapy may be of benefit in other diseases associated with high von Willebrand Factor (VWF) activity and/or decreased ADAM-13 activity. TAK-755 is also in clinical phase 1/2 for sickle cell disease.
- Phase 3: A prospective, randomized, controlled, open-label, multicenter study evaluating the safety and efficacy of TAK-755 (rADAMTS13) in the prophylactic and on-demand treatment of participants with severe congenital Thrombotic Thrombocytopenic Purpura (cTTP)
- Phase 2: A multicenter, randomized, placebo-controlled, double-blind study evaluating the PK, safety, and efficacy of TAK-755 in patients with acquired Thrombotic Thrombocytopenic Purpura (aTTP)

First-in-class Inhibitor Of Cholesterol 24-hydroxylase (CH24H) Enzyme To Improve Seizure Control In Rare Epileptic Syndromes

MECHANISM Cholesterol 24-hydroxylase (CH24H) enzyme inhibitor Developmental and Epileptic Encephalopathies (DEEs) are highly treatment resistant to **PATIENT** multiple antiepileptic drugs, with few FDA-approved therapies JOURNEY/ Over 50% of patients suffer from treatment-resistant seizures that can manifest in developmental and/or cognitive delays, communication and behavioral challenges **UNMET NEED** and risk of sudden unexpected death in epilepsy (SUDEP)¹ Strong efficacy in DS and a numeric reduction in LGS from Phase 2 ELEKTRA study Well-tolerated, with a safety profile consistent with the findings of previous studies **KEY DATA** with no new safety signals identified • Statistically significant reduction in convulsive seizure frequency in DS cohort • Numerical reductions in drop seizure frequency in LGS cohort **MARKET** • ~50K addressable DEE³ patients in the US **OPPORTUNITY** • ~70-90K addressable DEE patients in major global market **DEVELOPMENT** STATUS & Meet with regulatory agencies and initiate Phase 3 studies in DS and LGS **EXPECTED MILESTONES**

REDUCTION IN SEIZURE FREQUENCY OVER 20 WEEKS OF FULL TREATMENT PERIOD (mITT) 4





• Co-development partnership with Ovid Therapeutics²

- SUDEP: Sudden unexpected death in epilepsy
- 2. Takeda and Ovid are sharing in the development and commercialization costs of soticlestat and, if successful, will share in the profits on a 50/50 basis
- 3. DEE: Developmental and epileptic encephalopathies

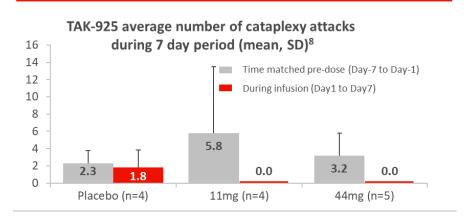
- 4. mITT: modified intent-to-treat
- 5. Based on Hodges-Lehmann estimation of the median of differences in % change between the two arms

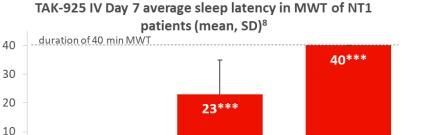
Transformative Potential In Narcolepsy Type 1 (NT1) And Other Sleep Disorders

MECHANISM Orexin 2 receptor (OX2R) agonist Current treatments do not address the underlying orexin deficiency in NT1 patients Backbone of care is a combination of wake promoting agents/stimulants for excessive **PATIENT** daytime sleepiness (EDS), anti-depressants for cataplexy and sedating agents for JOURNEY/ disrupted nighttime sleep. **UNMET NEED** • Despite treatment > 90% experience EDS¹ and 50% have daily cataplexy making functioning at home, school and work problematic.² No cataplexy on TAK-925: Patients on TAK-925, an IV orexin 2 receptor agonist (OX2R), showed no cataplexy attacks during the infusion period³ **KEY DATA** • In addition, benefits were seen in the MWT⁴ over 7-days in NT1 and NT2⁵ patients • TAK-925 has published POC data in NT1, NT2, shift work sleep disorder. Data for IH⁶ and OSA⁶ will be disclosed in the future. **MARKET** NT1: Global prevalence 2-6 per 10,000; total adult prevalent population of ~135K in the U.S.; ~700K across key markets (US, EU5, JP, CN)⁷ **OPPORTUNITY** DEVELOPMENT TAK-994, the first oral OX2R agonist in Ph 2 is enrolling NT1 and NT2 patients. Final data **STATUS &** targeted 2H FY21 **EXPECTED**

• TAK-861, a second oral OX2R agonist will begin clinical testing in 2H FY20

POC NT1: 7-DAY REPEATED DOSING STUDY³





Placebo (n=4) 11mg (n=4) 44mg (n=5) The lead indication is NT1, and we continue to explore use of OX2R agonists in other medical conditions, where wakefulness is needed and/or or exin pathophysiology plays a role such as Narcolepsy Type 2, Idiopathic Hypersomnia, and other conditions.

- EDS: Excessive daytime sleepiness;
- Maski, K et al. 2017. J Clin Sleep Med. Mar 15; 13(3): 419-425;
 - Presented at the European Sleep Research Society 2020 Virtual Congress, September 22-24, 2020;
- MWT: Maintenance of Wakefulness Test;
- NT2: Narcolepsy Type 2;
- IH: Idiopathic hypersomnia. OSA: Obstructive sleep apnea.;
- Diagnosis typically 5-15 years delayed;
- Observed mean and standard deviation shown. ***: p-value <0.001 comparing to placebo;

MILESTONES

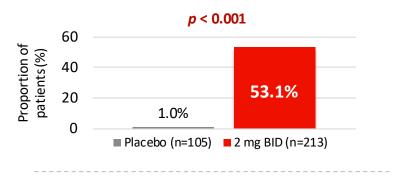
On-track To Be The First FDA Approved Agent To Treat Eosinophilic Esophagitis

MECHANISM Viscous budesonide oral suspension for eosinophilic esophagitis (EoE) No U.S.-approved medication exists for EOE • EoE often results in dysphagia (difficulty swallowing) and heartburn, and in adolescents **PATIENT** often presents with vomiting and GI pain. Symptoms can represent a significant physical JOURNEY/ and emotional burden as patients avoid social settings focused on food **UNMET NEED** Standard of care is food elimination, off-label use of PPIs, and steroids¹ • There is often a long delay in diagnosis due to low awareness of the disease, symptom confusion, and patient adaptive behaviors that mask the symptoms of the disease Largest EoE clinical trial program globally, including adults and adolescents **REASON TO** • Pivotal 12-week study (301 study) showed statistically significant histologic and **BELIEVE** symptomatic improvement over placebo MARKET >150,000 patients in U.S. and growing rapidly **OPPORTUNITY** DEVELOPMENT **STATUS & FY21** FY23 **FY20 FY22 FY24 EXPECTED** Eosinophilic Launch (US) **MILESTONES** esophagitis Approval (US)⁴

12 WEEK DATA SHOWS SIGNIFICANT HISTOLOGIC AND SYMPTOM RESPONSE

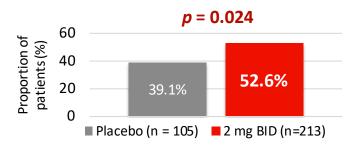
Histologic Response at 12 Weeks

(peak \leq 6 eosinophils/hpf² on biopsy)



Symptom Response at 12 Weeks

(≥30% reduction in DSQ score³)



- 82 | 1. Gastroenterology 2020; 158: 1776 1786. In patients with EOE, the AGA/JTF recommend topical glucocorticosteroids over no treatment. Swallowed use of glucocorticoids intended for asthma (e.g., home or compounded thickening of budesonide solution, or swallowing fluticasone aerosol).
 - 2. Eos/hpf: eosinophils per high-power field; BID: Twice daily; SOC: Standard of care; NDA: new drug application

- . DSQ score: Dysphagia Symptom Questionnaire patient reported outcome score
- 4. Approval expected Q4 FY20 or early Q1 FY21

TAK-003

Potential To Help Address The Fastest Spreading Mosquito-borne Viral Disease

MECHANISM	Tetravalent Dengue Vaccine Candidate based on a live-attenuated dengue serotype 2 virus	
PATIENT JOURNEY/ UNMET NEED	 Dengue is endemic in more than 100 countries. Each year, dengue is estimated to cause 390 million infections¹. Severe dengue is a leading cause of serious illness and death in some Asian and Latin American countries². There is no specific therapy available to treat dengue and care is supportive¹. Only one marketed vaccine exists; however, its use is restricted to individuals 9 to 16 years old and with confirmed prior dengue virus exposure. 	
REASON TO BELIEVE	 80.2%: Overall vaccine efficacy (VE) in preventing symptomatic dengue at 12 months follow up (primary endpoint)³. 90.4%: reduction in dengue-associated hospitalizations at 18 months (secondary endpoint)⁴. Similar efficacy regardless of previous dengue exposure (VE: 76.1% and VE: 66.2% in baseline seropositives and seronegatives respectively (secondary endpoint)⁴. TAK-003 has been generally well-tolerated with no important safety risks to date^{3,4,5}. 	
MARKET OPPORTUNITY	 More than 6 billion people could be at risk for dengue fever by 2080 due to population growth in endemic areas⁶. High level of awareness of dengue and high attribution of potential severity of dengue disease. Estimated 90% of burden in middle income countries^{7,8}. 	
	First approvals in	

TAK-003 PH3 DATA: 24 MONTHS FOLLOW-UP5

Overall Efficacy against Virologically Confirmed Dengue (VCD)	72.7% (67.1, 77.3)
Overall Efficacy against Hospitalized VCD	89.2% (82.4, 93.3)
Seronegative	67.0% (53.6, 76.5)
Seropositive	74.8% (68.6, 79.8)
DENV-1	69.0% (57.1, 77.5)
DENV-2	90.8% (85.6, 94.1)
DENV-3	54.4% (34.0, 64.2)
DENV-4	50.4% (-19.3, 79.3)

No important safety risks identified

DEVELOPMENT STATUS & EXPECTED MILESTONES

36-month data readout from Ph3 study (H2)

FY20

FY21

First approvals in EU

Launches in 1st Wave countries: First approvals and launches

FY24

First approval in EU

Launches in 1st Wave endemic approvals and launches (FY24)

EU

• d 4

and beyond)

- Longer-term data is being collected to fully characterize TAK-003's safety and efficacy profile.
- The potential impact of a booster dose will be assessed during the TIDES study.

- WHO. Dengue and Severe Dengue. https://www.who.int/news-room/fact-sheets/detail/dengue-and-severe-dengue
- 2. Halstead S, Wilder-Smith A. Severe dengue in travelers: pathogenesis, risk and clinical management. J Travel Med. 2019;26(7).
- 3. Biswal S, et al. Efficacy of a tetravalent dengue vaccine in healthy children and adolescents. N Engl J Med. 2019; Retrieved November 2019
 - Biswal S, et al. Efficacy of a tetravalent dergue vaccine in healthchildren aged 4-16 years: a randomized, placebo-controlled, phase 3 trial. Lancet. 2020. doi:10.1016/S0140-
- Biswal S. Takeda's Tetravalent Dengue Vaccine Two Years Efficacy Surveillance. Presented at 69th Annual Meeting. American Society of Tropical Medicine and Hygiene; November 2020.
- Messina, J.P., Brady, O.J., Golding, N. et al. The current and future global distribution and population at risk of dengue. Nat Microbiol 4, 1508–1515 (2019). https://doi.org/10.1038/s41564019-04768
- Cases: Supplement to Stanaway JD, Shepard DS, Undurraga EA, et al. The global burden of dengue: an analysis from the Global Burden of Disease Study 2013. Lancet Infect Dis 2016; published online Feb 10. http://dx.doi.org/10.1016/S1473-3099(16)00026-8. Accessed Jan 14, 2019.
- bis 2015, published unline real with <a href="https://doi.org/10.1016/j.1475-3039/10]00026-2. Accessed Jain 14, 2015.
 Income Classification: World Bank: List of Economies (June 2018). https://doi.heb.jdesk.worldbank.org/knowledgebase/articles/906519-world-bank-country-and-lending-groups.
 Income Classification: World Bank: List of Economies (June 2018). https://doi.heb.jdesk.worldbank.org/knowledgebase/articles/906519-world-bank-country-and-lending-groups.

Better Health, Brighter Future

Appendix 2 Epidemiology Data



OVERVIEW OF EPIDEMIOLOGY DATA







GASTROENTEROLOGY (GI)



RARE GENETIC & HEMATOLOGY

EPIDEMIOLOGY - NINLARO, ALUNBRIG, ADCETRIS & ICLUSIG



Product	Indication	Total Global Eligible Population (FY20)	Geographies included
NINLARO° (ixazomib) capsules	R/R 2L+ Multiple Myeloma	~105,000¹	Japan, US, EU5, China
ALUNBRIG	ALK+ NSCLC	~14,000 [+ ~25,000 in China] ²	Japan, US, EU5, [China]
brentuximab vedotin BRINGING Hope To Life	HL – Front Line, ASCT Consolidation, 2L+; TCL - PTCL & R/R CTCL	~11,000³	Japan, EU5, China
ICLUSIG° (ponatinib) tablets 45 mg, 15 mg	2L+ CML, ALL	~2,400	US

OVERVIEW OF EPIDEMIOLOGY DATA





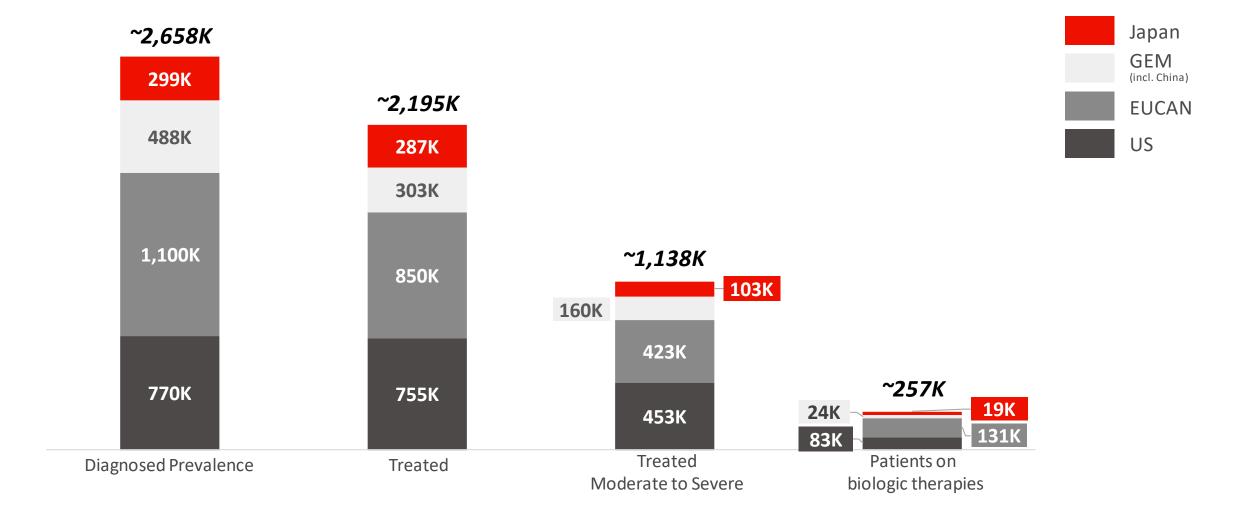




EPIDEMIOLOGY ULCERATIVE COLITIS (UC)







EPIDEMIOLOGY CROHN'S DISEASE (CD)





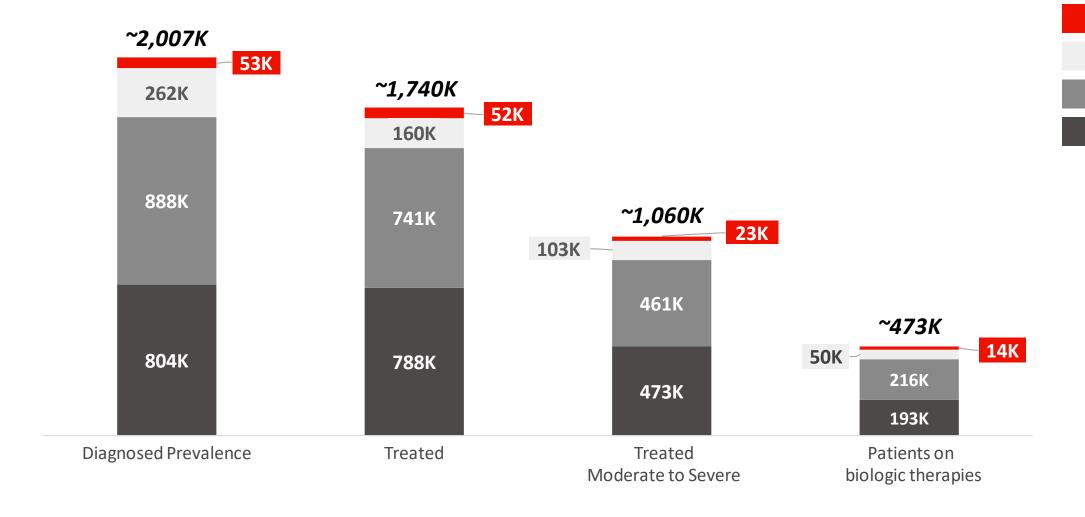
Japan

GEM

US

(incl. China)

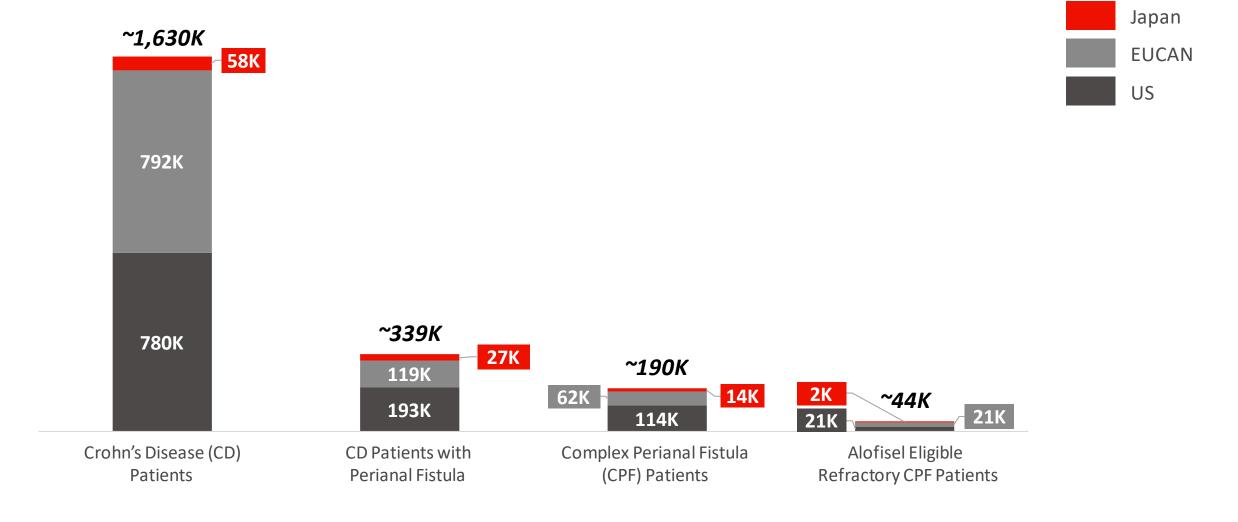
EUCAN



EPIDEMIOLOGY COMPLEX PERIANAL FISTULA (CPF)

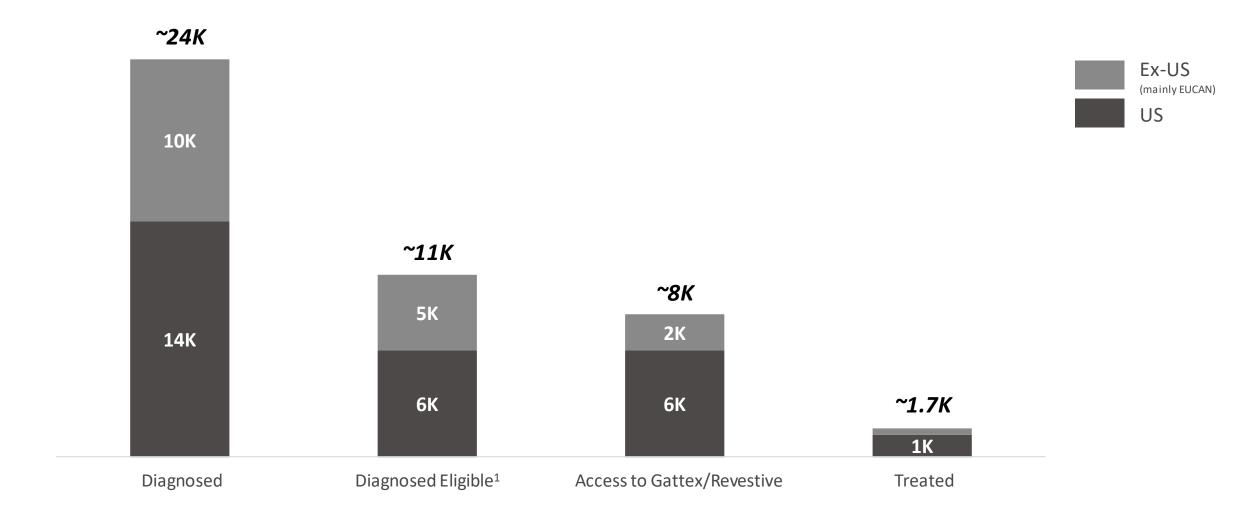






EPIDEMIOLOGY SHORT BOWL SYNDROME (SBS-IF)-ADULT INDICATION

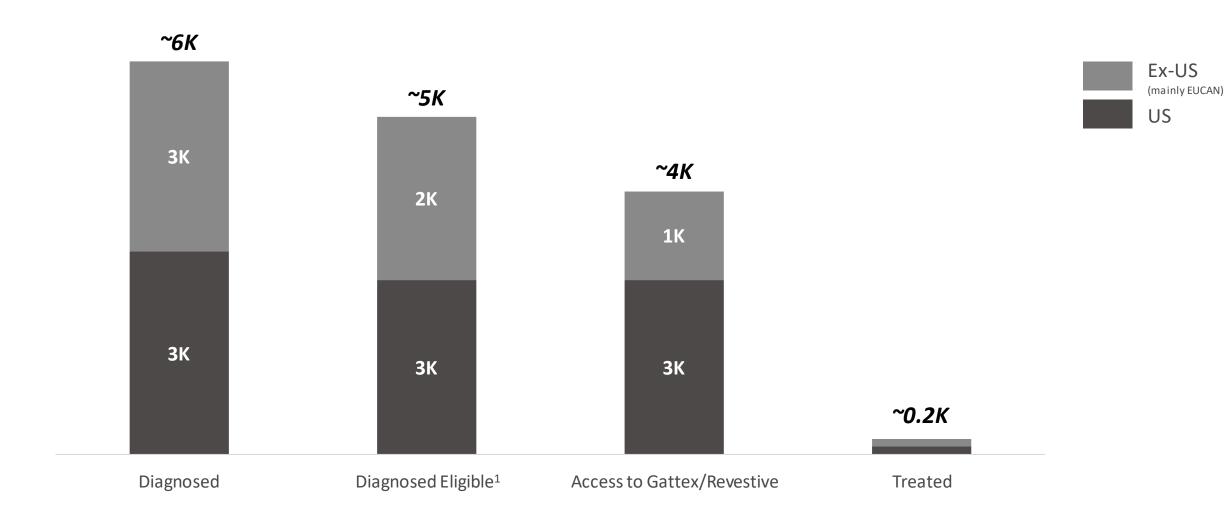




^{1.} Revestive/Gattex Eligible patients: excluding SBS caused by malignancies that occurred less than 5 years ago Source: Takeda estimates. Note: Numbers are rounded.

EPIDEMIOLOGY SHORT BOWL SYNDROME (SBS-IF)-PEDIATRIC INDICATION





^{1.} Revestive/Gattex Eligible patients: excluding SBS caused by malignancies that occurred less than 5 years ago Source: Takeda estimates. Note: Numbers are rounded.

OVERVIEW OF EPIDEMIOLOGY DATA





ONCOLOGY



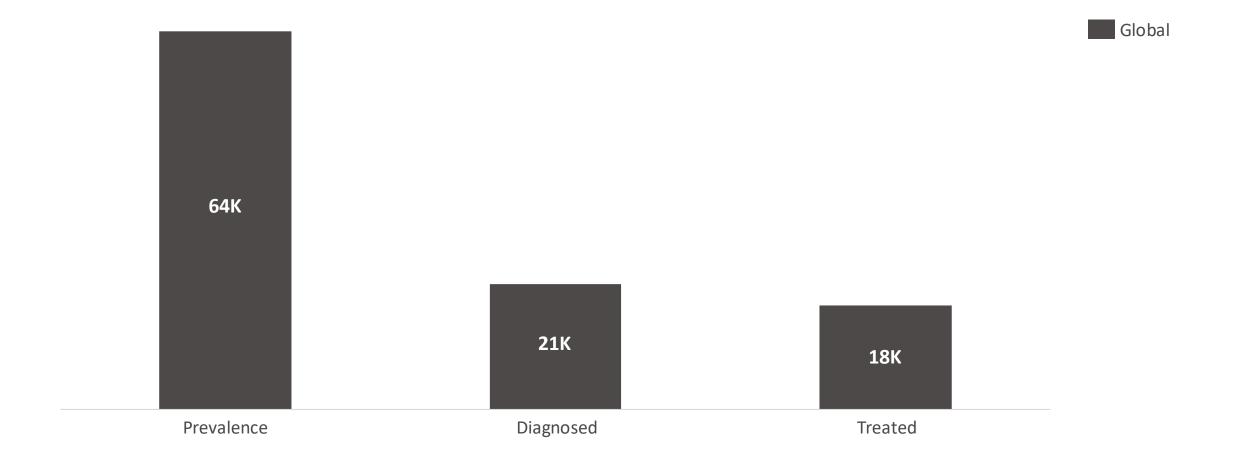
GASTROENTEROLOGY (GI)



EPIDEMIOLOGY HEREDITARY ANGIOEDEMA







Source: Takeda estimates. Note: Numbers are rounded

^{1.} ORE HAE: Global overview of Hereditary Angioedema Epidemiology (http://207.154.195.35/)

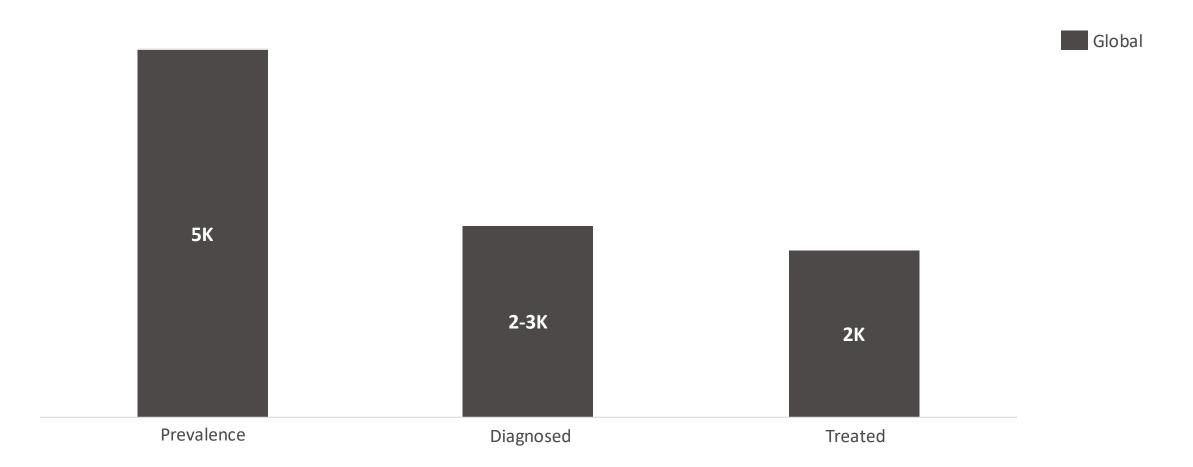
^{2.} Dx and Tx to be reviewed with the country

EPIDEMIOLOGY HUNTER'S DISEASE: GLOBAL, INDIA/CHINA NOT INCLUDED





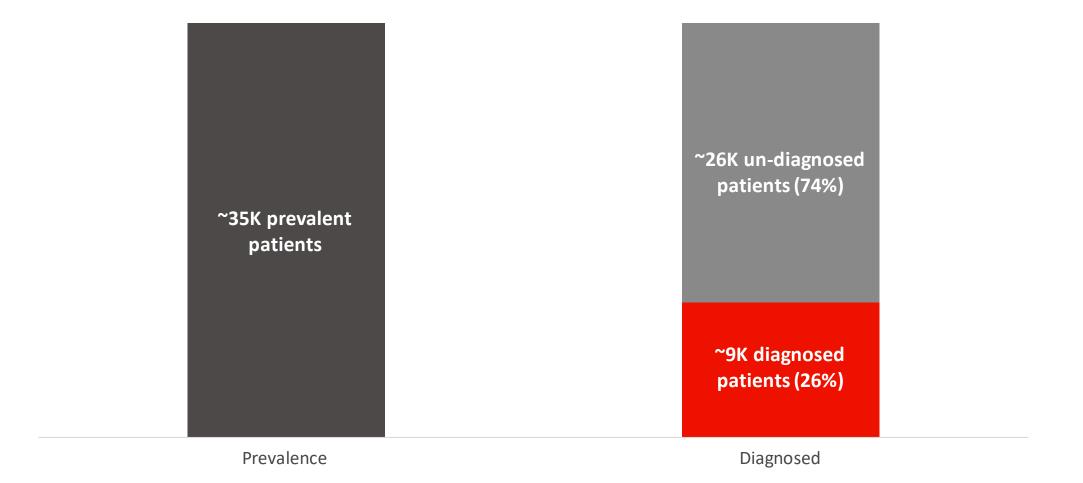
MPS II Patients



EPIDEMIOLOGY GAUCHER'S DISEASE: GLOBAL, CHINA/INDIA NOT INCLUDED



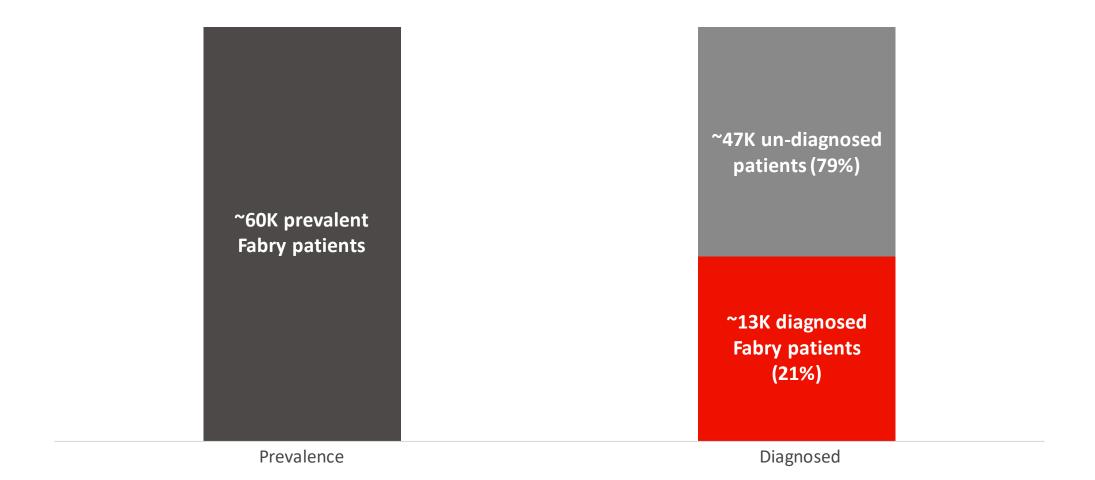




EPIDEMIOLOGY FABRY'S DISEASE: EX-US REGION, CHINA/INDIA NOT INCLUDED







EPIDEMIOLOGY CHRONIC HYPOPARATHYROIDISM

US + EUROPE

Natpara*
(parathyroid hormone)
for injection



GEM, Japan And China Not Included



Prevalent cHypoPT cases

EPIDEMIOLOGY HEMOPHILIA A



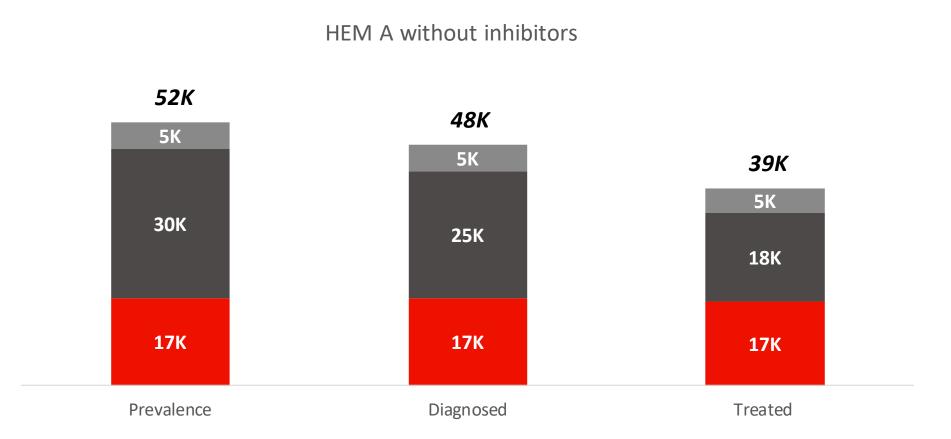




US

EU5

Japan



^{*}Note: In the graph, prevalence refers to the number of patients with Hemophilia A without inhibitors. Calculated prevalence for US based on occurrence per x population is high as is does not consider high mortality due to concomitant conditions such as AIDS and Hep C.

Better Health, Brighter Future

Appendix 3 Clinical Trial Summary



OVERVIEW OF CLINICAL TRIAL SUMMARY



	LCM ¹	WAVE 1	WAVI	E 2
	ALUNBRIG 1L ALK+ NSCLC	mobocertinib 2L NSCLC w/EGFR exon 20 insertion mutation	TAK-981 Multiple cancers	TAK-169 R/R Multiple myeloma
	ALUNBRIG 2L ALK+NSCLC H2H with alectinib	mobocertinib 1L NSCLC w/EGFR exon 20 insertion mutation	TAK-981 Non-Hodgkin's lymphoma	TAK-252 Bispecific solid tumors
	ICLUSIG TKI res . Chronic phase CML	pevonedistat HR-MDS	TAK-981 Solid tumors	TAK-102 CAR-T solid tumors
ONCOLOGY	ICLUSIG FL Ph+ ALL	pevonedistat Unfit AML	TAK-605 Multiple cancers	TAK-940 CAR-T CD19+ Heme malignancy
	NINLARO Maintenance ND MM post-SCT (MM3)	TAK-007 CD19+ Heme malignancies	TAK-573 Solid tumors	
	NINLARO Maintenance ND MM no-SCT (MM4)		TAK-573 R/R Multiple myeloma	
	NINLARO Maintenance no-SCT (MM6)		TAK-676 STING agonist solid tumors	
	ADYNOVATE Pediatric Hemophilia A	maribavir R/R CMV infection in HSCT and SOT	mezagitamab (TAK-079) ITP, MG	
RARE	VONVENDI vWD Adult prophylaxis, Peds	mari bavir 1L CMV infection In HSCT	TAK-607 Complications of prematurity	
GENETIC&	TAKHZYRO HAE Pediatric	TAK-755 cTTP	TAK-755 iTTP	
HEMATOLOGY	TAKHZYRO Bradykinin-mediated angioedema	TAK-611 MLD (IT)	TAK-755 SCD	
	OBIZUR CHAWI surgery	TAK-609 Hunter CNS (IT)		
NELIDOSCIENCE		TAK-994 Orexin 2-ag NT1 and NT2	WVE 120101/02 Huntington's Di sease	
NEUROSCIENCE		TAK-925 Narcolepsy NT1 and other sleep disorders soticlestat Rare epilepsies – LGS, DS	TAK-341 Parkinson's Disease	
	ENTYVIO GvHD Prophylaxis	TAK-721 Eos inophilic Es ophagitis	TAK-951 Post-op nausea & vomiting	
	ENTYVIO UC/CD SC		TAK-906 Gastroparesis	
GI	ENTYVIO Pediatric UC/CD		TAK-954 POGD	
	Al ofisel Complex perianal fistulas in CD Vonoprazan H. Pylori China		s i bofimloc Post-Op CD	
	HYQVIA CIDP	CoVIg-19 COVID-19 hyperimmune IV globulin		
PDT	HYQVIA Pediatric PID GLASSIA A1P1 deficient patients			
		TAK-003 Dengue vaccine	TAK-214 Norovirus vaccine	
VACCINES		-	TAK-426 Zi ka vaccine	

OVERVIEW OF CLINICAL TRIAL SUMMARY







RARE GENETIC & HEMATOLOGY



PLASMA-DERIVED THERAPIES



NEUROSCIENCE



VACCINES



GASTROENTEROLOGY (GI)

ALUNBRIG (BRIGATINIB): ALK INHIBITOR

Study	NCT02737501	NCT03596866
Indication	ALK-positive advanced lung cancer	ALK-positive non-small-cell lung cancer (NSCLC)
Phase	Phase III ALTA-1L	Phase III ALTA-3
# of Patients	N = 275	N = 246
Target Patients	ALK+ locally advanced or metastatic NSCLC patients who have not previously been treated with an ALK inhibitor	Patients with ALK+ locally advanced or metastatic NSCLC who have progressed on crizotinib
Arms/Intervention	 Arm A: Brigatinib 180 mg QD with 7-day lead-in at 90 mg Arm B: Crizotinib 250 mg BID 	 Arm A: Alunbrig 90 mg to 180 mg QD Arm B: Alecensa 600 mg PO BID with food
Primary endpoint and key secondary endpoint(s)	Progression-Free Survival (PFS) as assessed by blinded Independent Review Committee (bIRC)	Progression-Free Survival (PFS) as assessed by blinded Independent Review Committee (bIRC)
Status	 Study start date: April 2016 Primary completion date: June 2019 Publications: Camidge DR, et al. N Engl J Med 2018;379(21): 2027-2039 Camidge DR, Kim HR, Ahn MJ, et al. J Clin Oncol 2020;38: 1-13 Garcia Campelo MR, et al. Ann Oncol 2020;31(suppl 4): 5844 Popat S, Kim HR, et al. Ann Oncol 2020;31(suppl 4): S840-S841 	 Study Start Date: April 2019 Estimated primary completion date¹: FY21

ICLUSIG (PONATINIB): BCR-ABL INHIBITOR

Study	NCT02467270	NCT03589326
Indication	Chronic myeloid leukemia (CML)	Ph+ acute lymphoblastic leukemia (ALL)
Phase	Phase II OPTIC	Phase III Ph+ALLCON
# of Patients	N = 276	N = 230 - 320
Target Patients	Patients with resistant chronic phase chronic myeloid leukemia	Patients with newly-diagnosed Ph+ ALL
Arms/Intervention	 Ponatinib 45 mg once daily Ponatinib 30 mg once daily Ponatinib 15 mg once daily 	 Cohort A: Ponatinib/reduced intensity chemotherapy until progressive disease (PD) or stem cell transplant (SCT) Cohort B: Imatinib/reduced intensity chemotherapy until PD or SCT
Primary endpoint and key secondary endpoint(s)	≤1% BCR-ABL1 at 12 months (time frame: 12 months)	Number of participants with Minimal Residual Disease (MRD) - Negative Complete Remission (CR) [Time frame: From Cycle 1 through Cycle 3 (approximately 3 months) (Cycle length is equal to 28 days)]
Status	Study start date: June 2015Primary completion date: May 2020	 Study start date: August 2018 Estimated primary completion date¹: FY21

NINLARO (IXAZOMIB): ORAL PROTEASOME INHIBITOR

Study	NCT02181413	NCT02312258
Indication	Multiple myeloma (MM) maintenance post-stem cell transplant	Multiple myeloma (MM) maintenance non-stem cell transplant
Phase	Phase III TOURMALINE-MM3	Phase III TOURMALINE-MM4
# of Patients	N = 652	N = 761
Target Patients	Patients with multiple myeloma following autologous stem cell transplant	Patients with newly-diagnosed MM not treated with stem cell transplantation
Arms/Intervention	Arm A: Ixazomib Cycles 1-4: Ixazomib 3.0 mg PO days 1, 8, 15 / 28-day cycle Cycles 5-26: Ixazomib 3.0 or 4.0 mg PO days 1, 8, 15 / 28-day cycle Arm B: Placebo Cycles 1-4: Placebo 3.0 mg PO days 1, 8, 15 / 28-day cycle Cycles 5-26: Placebo 3.0 or 4.0 mg PO days 1, 8, 15 / 28-day cycle	 Arm A: Ixazomib Cycles 1-4: Ixazomib 3.0 mg PO days 1, 8, 15 / 28-day cycle Cycles 5-26: Ixazomib 3.0 mg or 4.0 mg PO days 1, 8, 15 / 28-day cycle Arm B: Placebo Cycles 1-4: Placebo 3.0 mg PO days 1, 8, 15 / 28-day cycle Cycles 5-26: Placebo 3.0 or 4.0 mg PO days 1, 8, 15 / 28-day cycle
Primary endpoint and key secondary endpoint(s)	Primary: Progression Free Survival (PFS)Secondary: Overall Survival (OS)	Primary: Progression Free Survival (PFS)Secondary: Overall Survival (OS)
Status	 Study start date: July 2014 Primary completion date: April 2018 Interim OS analysis¹: FY21; Final: FY24/25 Publications: Dimopoulos MA, et al. Lancet. 2019 Jan 19;393(10168): 253-264 Kaiser M, et al. Ann Hematol. 2020 Aug;99(8): 1793-1804 Hari P, et al. J Med Econ. 2018 Aug;21(8): 793-798 Schjesvold F, et al. Eur J Haematol. 2020 May;104(5): 443-458 Goldschmidt H, et al. Leukemia. 2020 Nov;34(11): 3019-3027 Paiva B, et al. Presentation at EHA 2020 	 Study start date: April 2015 Primary completion date: August 2019 Interim OS analysis¹: FY22; Final FY24 Publications: Bringhen S, et al. Presentation at ASH 2020 Paiva B, et al. Presentation at ASH 2020 Dimopoulos MA, et al. https://ascopubs.org/doi/full/10.1200/JCO.20.02060

NINLARO (IXAZOMIB): ORAL PROTEASOME INHIBITOR

Study	NCT03173092
Indication	Non-transplant eligible patients with newly diagnosed multiple myeloma
Phase	Phase IV MM6
# of Patients	N = 160
Target Patients	Patients with multiple myeloma previously receiving a bortezomib-based induction. In-class (proteasome inhibitor) transition after 3 cycles of bortezomib-based therapy.
Arms/Intervention	 Ixazomib 4 mg + lenalidomide 25 mg + dexamethasone 40 mg Transition from a bortezomib based regimen to IRD (ixazomib, lenalidomide, dexamethasone) may allow the long term proteasome inhibition to be maximized while maintaining a manageable safety profile.
Primary endpoint and key secondary endpoint(s)	Progression Free Survival (PFS). Key secondary endpoints: time to next therapy (TTNT), relative dose intensity (RDI) of the oral regimen, overall survival (OS), electronic patient reported outcomes (ePRO) and actigraphy (activity/sleep) data.
Status	 Study start date: September 2017 Primary completion date: FY26

MOBOCERTINIB (TAK-788): EGFR/HER2 EXON 20 INHIBITOR

Study	NCT02716116	NCT04129502
Indication	2L NSCLC exon 20 insertion mutation	1L NSCLC exon 20 insertion mutation
Phase	Registration enabling Phase II EXCLAIM	Phase III EXCLAIM-2
# of Patients	N = 341	N = 318
Target Patients	2L+ NSCLC harboring EGFR in-frame exon 20 insertion mutations	1L NSCLC harboring EGFR in-frame exon 20 insertion mutations
Arms/Intervention	Single arm: Mobocertinib 160 mg QD	 Arm A: Mobocertinib 160 mg QD Arm B: Platinum-based chemotherapy
Primary endpoint and key secondary endpoint(s)	Confirmed ORR assessed by IRC	PFS as assessed by blinded Independent Review Committee (IRC)
Status	Study start date: April 2016Primary completion date: May 2020	 Study start date: January 2020 Estimated primary completion date¹: FY21

PEVONEDISTAT (TAK-924): NEDD8-ACTIVATING ENZYME (NAE) INHIBITOR

Study	NCT03268954	NCT04090736
Indication	HR MDS	Unfit AML
Phase	Phase III PANTHER	Phase III PEVOLAM
# of Patients	N = 450	N = 466
Target Patients	Patients with higher risk myelodysplastic syndromes (HR MDS), chronic myelomonocytic leukemia or low-blast acute myelogenous leukemia (LB AML)	Patients with acute myeloid leukemia (AML) not eligible for INTENSIVE chemotherapy
Arms/Intervention	 Arm A: Pevonedistat 20 mg/m² (IV) on days 1, 3, 5; Azacitidine (AZA) 75 mg/m² (SC) on a 5-on/2-off [weekend]/2-on schedule in 28-day cycles Arm B: AZA 75 mg/m² SC on a 5-on/2-off [weekend]/2-on schedule in 28-day cycle 	 Arm A: Pevonedistat 20 mg/m² (IV) on days 1, 3, 5; Azacitidine (AZA) 75 mg/m² (SC) on a 5-on/2-off [weekend]/2-on schedule in 28-day cycles Arm B: AZA 75 mg/m² SC on a 5-on/2-off [weekend]/2-on schedule in 28-day cycle (IV AZA can be administered for any patients who have non-tolerated local reactions)
Primary endpoint and key secondary endpoint(s)	Primary: Event Free Survival (EFS) Secondary: Overall Survival (OS)	Overall Survival (OS)
Status	 Study start date: December 2017 Estimated primary completion date¹: FY20/21 	 Study start date: August 2019 Estimated primary completion date²: FY24

The primary endpoint, EFS, is event driven and changes in event rate can lead to a change in the primary completion date.
 The primary endpoint, OS, is event driven and changes in event rate can lead to a change in the primary completion date.

TAK-007: CD19 CAR NK

Study	NCT03056339 ¹
Indication	Relapsed refractory B-lymphoid malignancies
Phase	Phase I
# of Patients	N = 36
Target Patients	Patients with relapsed and refractory CD19+ B lymphoid malignances
Arms/Intervention	 Fludarabine 30 mg/m² by vein on days -5 to -3 Cyclophosphamide 300 mg/m² by vein on days -5 to -3 Mesna 300 mg/m² by vein on days -5 to -3 iC9/CAR.19/IL15-Transduced CB-NK Cells: Infusion of iC9/CAR.19/IL15-transduced CB-NK cells on Day 0 by vein; starting dose: 10E5 AP1903: If participant has graft-versus-host disease (GvHD) or cytokine release syndrome after the NK cell infusion, they will receive AP1903 0.4 mg/kg administered as an intravenous infusion.
Primary endpoint and key secondary endpoint(s)	Safety and efficacy
Status	 Study start date: June 2017 Publication: Liu E, Marin D, Banerjee P, et al. N Engl J Med 2020;382(6): 545-553

TAK-981: SUMO-ACTIVATING ENZYME¹ INHIBITOR

Study	NCT03648372	NCT04074330
Indication	Solid tumors, hematologic malignancies	Non-Hodgkin's lymphoma (NHL)
Phase	Phase I	Phase I/II
# of Patients	N = 80	N = 130
Target Patients	Adult participants with advanced or metastatic solid tumors or relapsed/refractory hematologic malignancies	Patients with relapsed/refractory CD-20 positive NHL
Arms/Intervention	 TAK-981, intravenously, administered as 60 minute-infusion, once on Days 1, 4, 8, and 11 for 2 consecutive weeks, followed by 1 week rest in a 21-day treatment cycle 	 Phase 1, aNHL/iNHL: TAK-981 (10-160 mg) + rituximab 375 mg/m² Phase 2, Cohort A: r/r DLBCL progressed to CAR T-cell therapy Phase 2, Cohort B: r/r DLBCL with no CAR T-cell prior therapy Phase 2, Cohort C: r/r FL progressed to systemic therapies
Primary endpoint and key secondary endpoint(s)	Safety, tolerability and PK	Safety, tolerability and RP2D
Status	Study start date: October 2018	Study start date: October 2019

TAK-981: SUMO-ACTIVATING ENZYME¹ INHIBITOR

Study	NCT04381650
Indication	Solid tumors
Phase	Phase Ib/II
# of Patients	N = 101
Target Patients	Patients with select advanced or metastatic solid tumors
Arms/Intervention	 Escalating doses of TAK-981 with starting dose of 40 mg, intravenous (IV) infusion, on Days 1, 4, 8 and 11 in each 21-day treatment cycle and pembrolizumab 200 mg, IV infusion, as a fixed dose every 3 weeks in 21-day treatment cycle until RP2D is determined (for a maximum of 24 months). TAK-981 at RP2D as IV infusion on Days 1, 4, 8 and 11 in each 21-day treatment cycle up to disease progression or 12-months and pembrolizumab 200 mg IV infusion as a fixed dose every 3 weeks in 21-day treatment cycle for a maximum of 24 months.
Primary endpoint and key secondary endpoint(s)	Safety and tolerability
Status	Study start date: August 2020

TAK-605: ONCOLYTIC VIRUS ENCODING TRANSGENES FOR FLT3 LIGAND, ANTI-CTLA-4 ANTIBODY, AND IL-12 CYTOKINE

Study	NCT04301011 ¹
Indication	Solid tumors
Phase	Phase I/IIa
# of Patients	N = 84
Target Patients	Patients with advanced solid tumors
Arms/Intervention	 Arm A: TBio-6517 (TAK-605) dose escalation administered alone by direct injection into tumor(s) x 4. Booster injections of TBio-6517 are permitted for up to 24 months. Arm B: TBio-6517 and pembrolizumab Dose escalation of TBio-6517 administered in combination with pembrolizumab. TBio-6517 will be directly injected into tumor(s) x 4. Booster injections of TBio-6517 are permitted for up to 24 months. Pembrolizumab will be administered beginning at Day 8 via intravenous (IV) infusion every 3 weeks for up to 24 months. TBio-6517 and pembrolizumab in MSS-CRC Doses of TBio-6517 will be administered by direct injection into tumor(s) x 4 in combination with pembrolizumab beginning at Day 8 given every 3 weeks for up to 24 months in patients with microsatellite stable colorectal carcinoma (MSS-CRC). Booster injections of TBio-6517 are permitted for up to 24 months. TBio-6517 and pembrolizumab in TNBC Doses of TBio-6517 will be administered by direct injection into tumor(s) x 4 in combination with pembrolizumab beginning at Day 8 given every 3 weeks for up to 24 months in patients with triple negative breast cancer (TNBC). Booster injections of TBio-6517 are permitted for up to 24 months.
Primary endpoint and key secondary endpoint(s)	Recommended Phase 2 dose (RP2D)
Status	Study start date: August 2020

TAK-573: FIRST-IN-CLASS ANTI-CD38/ATTENUATED IFN α FUSION PROTEIN

Study	NCT04157517	NCT03215030
Indication	Solid tumors	Relapsed/refractory multiple myeloma
Phase	Phase I	Phase I/2
# of Patients	N = 86	N = 151
Target Patients	Patients with locally advanced or metastatic solid tumors	Patients with relapsed/refractory multiple myeloma
Arms/Intervention	 TAK-573 0.1 to 6 milligram per kilogram (mg/kg), infusion, intravenously, once on Day 1 of each 21-days treatment cycle for up to 1 year. Administration of TAK-573 on Day 1 of each 21-days treatment cycle may also be evaluated. 	 Phase 1 cohort: TAK-573 0.001 to 14 milligram per kilogram (mg/kg), infusion, intravenously, once on Days 1, 8, 15 and 22 of each 28-day treatment cycle up to 2 cycles, followed by once on Days 1 and 15 of each 28-day treatment cycle up to 4 cycles, followed by once on Day 1 of each 28-day treatment cycle until treatment discontinuation. Phase 2 cohort: TAK-573 TBD as a single agent. Participants in at least 1 cohort will receive TAK-573 TBD and dexamethasone 40 mg, orally, once weekly of each 28-day treatment cycle until treatment discontinuation.
Primary endpoint and key secondary endpoint(s)	Safety and tolerability	Safety and tolerability
Status	Study start date: December 2019	Study start date: October 2017

TAK-676: STING AGONIST

Study	NCT04420884
Indication	Solid tumors Solid tumors
Phase	Phase I
# of Patients	N = 76
Target Patients	Adult patients with advanced or metastatic solid tumors
Arms/Intervention	 Arm 1: Dose escalating single agent TAK-676, starting with a safety lead-in at 0.1 mg IV on Days 1, 8, 15 in 21-day treatment cycles, and capping at 2.5 mg IV on Days 1, 8 and 15 in a 21-day cycle. Arm 2: Dose escalating TAK-676 along the above parameters in combination with fixed dose pembrolizumab at 200 mg IV administered on D1 in a 21-day cycle.
Primary endpoint and key secondary endpoint(s)	 Primary endpoints: Safety and tolerability Secondary objectives: Recommended Phase 2 dose (RP2D), overall response rate (ORR)
Status	Study start date: July 2020

TAK-169: ANTI-CD38 ANTIBODY-SLTA1 TOXIN

Study	NCT04017130
Indication	Relapsed or refractory multiple myeloma
Phase	Phase I
# of Patients	N = 102
Target Patients	Patients with relapsed or refractory multiple myeloma
Arms/Intervention	 Dose escalation arms: TAK-169 50 mcg/kg Once Weekly; TAK-169 100 mcg/kg Once Weekly; TAK-169 200 mcg/kg Once Weekly; TAK-169 335 mcg/kg Once Weekly; TAK-169 500 mcg/kg Once Weekly; TAK-169 665 mcg/kg Once Weekly; TAK-169 TBD Once Every Two Weeks; Expansion arms: Daratumumab (R/R) cohorts (once weekly and once every 2 weeks TAK-169 administration) and an anti-CD38 therapy naive cohort (once weekly TAK-169 administration). The starting dose for each expansion cohort may be the MTD/RP2D² or a recommended dose below the MTD determined during dose escalation after review of the available safety, efficacy, PK, and PD data.
Primary endpoint and key secondary endpoint(s)	Safety, tolerability, PK and efficacy
Status	Study start date: February 2020

SLTA = Shiga-like toxin A

TAK-252: *PD1-FC OX40L ARC*

Study	NCT03894618 ¹
Indication	Advanced solid tumors or lymphomas
Phase	Phase I
# of Patients	N = 87
Target Patients	Patients with advanced solid tumors or lymphomas
Arms/Intervention	• TAK-252 (SL-279252) is a first-in-class agonist redirected checkpoint (ARC) fusion protein (FP) consisting of the extracellular domains of human programmed cell death 1 (PD-1) and OX40L, linked by a central Fc domain (PD1-Fc-OX40L).
Primary endpoint and key secondary endpoint(s)	Safety, maximum tolerated dose (MTD). Recommended Phase 2 dose (RP2D), preliminary antitumor activity by iRECIST, immunogenicity and PK characterization of TAK-252
Status	• Study start date: March 2019

TAK-102: *GPC3 CAR-T*

Study	NCT04405778 ¹
Indication	Solid tumors
Phase	Phase I
# of Patients	N = 18
Target Patients	Adult patients with GPC3-expressing previously treated solid tumors
Arms/Intervention	 Cohort 1: 1 × 10⁷ CAR (+) cells/body [starting dose] Cohort 2: 1 × 10⁸ CAR (+) cells/body Cohort 3: 1 × 10⁹ CAR (+) cells/body
Primary endpoint and key secondary endpoint(s)	 Primary endpoint: Incidence of dose-limiting toxicities, treatment-emergent adverse events (AEs) and AEs of clinical interest Primary objective: To evaluate the safety and tolerability of TAK-102 and to determine the recommended Phase 2 dose of TAK-102
Status	• Study start date: July 2020

TAK-940: CD19 CAR-T

Study	NCT04464200 ¹
Indication	Relapsed/refractory B-cell cancers
Phase	Phase I
# of Patients	N = 30
Target Patients	Adult patients with relapsed or refractory B-dell malignancies
Arms/Intervention	• 19(T2)28z1xx CART cells Cohorts of 3-6 patients will be infused with escalating doses of 19(T2)28z1xx CART cells to establish the RP2D. There are 4 planned flat-dose levels: 25x10^6, 50 x 10^6, 100 x 10^6, and 200 x 10^6 CART cells and one de-escalation dose: 12.5 x 10^6 CART cells. A standard 3+3 dose escalation design will be implemented starting from dose 1.
Primary endpoint and key secondary endpoint(s)	Recommended Phase 2 dose (RP2D)
Status	Study start date: August 2020

OVERVIEW OF CLINICAL TRIAL SUMMARY





ONCOLOGY



RARE GENETIC & HEMATOLOGY



PLASMA-DERIVED THERAPIES



NEUROSCIENCE



VACCINES



GASTROENTEROLOGY (GI)

ADYNOVATE (TAK-660): RECOMBINANT, PEGYLATED ANTIHEMOPHILIC FACTOR

Study	NCT02615691
Indication	Hemophilia A
Phase	Phase III
# of Patients	N = 120
Target Patients	Previously untreated patients (PUPs) < 6 years with severe hemophilia A (FVIII < 1%)
Arms/Intervention	Single group assignment
Primary endpoint and key secondary endpoint(s)	The primary objective is to determine safety including immunogenicity of Adynovate (TAK-660/BAX 855) based on the incidence of inhibitor development to FVIII (≥ 0.6 Bethesda unit (BU)/mL using the Nijmegen modification of the Bethesda assay). Safety 1. To determine the immunogenicity of Adynovate in terms of binding IgG and IGM antibodies to FVIII, PEG-FVIII and PEG 2. To determine the safety of Adynovate based on adverse events (AEs) and serious adverse events (SAEs) Hemostatic Efficacy 3. To assess the efficacy of prophylactic treatment with Adynovate 4. To characterize the efficacy of Adynovate in the control of bleeding episodes Pharmacokinetics 6. To determine the incremental recovery (IR) of Adynovate at baseline and over time 7. To determine half-life of Adynovate at baseline (optional)
Status	Study start date: November 2015

VONVENDI (TAK-577): *RECOMBINANT VON WILLEBRAND FACTOR*

Study	NCT02973087	NCT02932618
Indication	Adult Prophylaxis	Pediatric On-demand and Elective Surgery
Phase	Phase III	Phase III
# of Patients	N = 22	N = 27 (On-demand) N = 12 (Elective Surgery)
Target Patients	Severe von Willebrand Disease	Severe von Willebrand Disease
Arms/Intervention	 Arm A: Transitioning from on-demand Arm B: Switching from prophylactic treatment with pdVWF 	 Arm A: On-demand Arm B: Elective and emergency surgery
Primary endpoint and key secondary endpoint(s)	 Annual Bleed Rate (ABR) <= subject's historical ABR for spontaneous bleeding episodes Key secondary endpoint: Additional efficacy of prophylactic treatment 	 Hemostatic efficacy and safety of rVWF, with or without ADVATE, in the treatment and control of nonsurgical bleeding events Key secondary endpoint: Hemostatic efficacy assessed after the last perioperative rVWF infusion
Status	Study start date: October 2017Primary completion date: August 2020	 Study start date: October 2016 Estimated primary completion date: FY22

TAKHZYRO (LANADELUMAB): PLASMA KALLIKREIN (PKAL) INHIBITOR

Study	NCT04070326	NCT04206605
Indication	Hereditary angioedema (HAE) pediatric	Non-histaminergicangioedema with normal C1-Inhibitor
Phase	Phase III SPRING	Phase III CASPIAN
# of Patients	N = 20	N = 75
Target Patients	Type I and Type II hereditary angioedema, ages 2 to <12 yo	Non-histaminergic bradykinin-mediated angioedema (BMA) with normal C1-inhibitor
Arms/Intervention	• Lanadelumab 150mg; q4wks ages 2 to < 6, q2wks ages 6 to <12 yo	Lanadelumab 300mg q2wks
Primary endpoint and key secondary endpoint(s)	 Primary: Safety and pharmacokinetics Key secondary: Clinical outcomes, pharmacodynamics 	 Primary: Number of investigator-confirmed angioedema attacks during the treatment period of Day 0 through Day 182 Key secondary: Number of participants achieving attack-free status during the treatment period of Day 0 through Day 182
Status	Study start date: August 2019Estimated primary completion date: FY22	Study start date: August 2020Estimated primary completion date: FY23

MARIBAVIR (TAK-620): ORAL VIRAL PROTEIN KINASE INHIBITOR

Study	<u>NCT02931539</u>	NCT02927067
Indication	Treatment of Resistant/Refractory Post-Transplant Cytomegalovirus (CMV) Infection	Treatment of CMV infection in Hematopoietic Stem Cell Transplant Recipients
Phase	Phase III	Phase III
# of Patients	N = 351	N = 550
Target Patients	Treatment of CMV infection refractory or resistant to ganciclovir, valganciclovir, cidofovir or foscarnet in solid organ transplant (SOT) and stem cell transplant patients	Treatment of asymptomatic CMV infection in stem cell transplant patients
Arms/Intervention	Arm A: Maribavir Arm B: Investigator-assigned treatment	Arm A: Maribavir Arm B: Valganciclovir
Primary endpoint and key secondary endpoint(s)	 Primary: Confirmed clearance of plasma CMV DNA (CMV viremia clearance) at the end of Study Week 8 Secondary: Achievement of CMV viremia clearance and resolution or improvement of tissue invasive CMV disease or CMV syndrome for subjects symptomatic at baseline or achievement of clearance of viremia and no symptoms of tissue invasive CMV disease or CMV syndrome for subjects asymptomatic at baseline at the end of Study Week 8, followed by maintenance of this treatment effect for an additional 8 weeks off treatment 	 Primary: Confirmed clearance of plasma CMV DNA (CMV viremia clearance) at the end of Study Week 8 Secondary: Maintenance of confirmed CMV viremia clearance achieved at the end of Study Week 8 through Week 16 having received exclusively a study-assigned treatment.
Status	 Study start date: December 2016 Estimated primary completion date: FY20 Papanicolaou GA, et al. Clin Infect Dis. 2019 Apr 8;68(8):1255-1264. 	 Study start date: April 2017 Estimated primary completion date: FY21 Maertens J, et al. N. Engl J Med 2019;381:1136-47.

TAK-755: REPLACEMENT OF THE DEFICIENT-ADAMTS13 ENZYME

Study	NCT03393975	NCT03922308	NCT03997760
Indication	Congenital Thrombotic Thrombocytopenic Purpura (cTTP)	Immune Thrombotic Thrombocytopenic Purpura (iTTP)	Sickle Cell Disease
Phase	Phase III	Phase II	Phase I
# of Patients	N = 68	N = 30	N = 56
Target Patients	Patients diagnosed with severe cTTP in prophylactic and on-demand treatment	Adult patients diagnosed with iTTP	Adult patients with sickle cell disease at baseline health and during acute vaso-occlusive crisis (VOC)
Arms/Intervention	Prophylaxis Treatment Cohort: 6 + 6 months cross over of TAK-755 vs SoC followed by 6 months TAK-755 extension • Arm 1: TAK-755 + SOC • Arm 2: SOC + TAK-755 (Patients are eligible to enter the prophylaxis study upon completion of acute treatment)	 Arm 1: TAK-755 High dose + SOC Arm 2: TAK-755 Low dose + SOC Arm 3: Placebo + SOC 	 Part A: TAK-755 administered at baseline health at 3 dose levels and with placebo Part B: TAK-755 administered during acute VOC at 3 dose levels of 40, 80, and 160 IU/kg. Placebo will be administered in an equivalent volume of the 3 dose levels of 40, 80, and 160 IU/kg during part A and part B
Primary endpoint and key secondary endpoint(s)	Incidence of acute TTP episodes in subjects receiving prophylactic treatment with either TAK-755 or SoC	ADAMTS-13 activity, ADAMTS-13 binding and inhibitory antibodies, Platelet count, and LDH levels	SAEs/AEs, adverse changes in vital signs and laboratory parameters, and incidence of binding and inhibitory antibodies to ADAMTS-13
Status	 Study start date: October 2017 Estimated primary completion date: FY22 	• Study start date: October 2019	Study start date: October 2019

TAK-611: RHASA¹ ENZYME REPLACEMENT THERAPY FOR MLD, INTRATHECAL (IT)

Study	NCT01887938	NCT03771898
Indication	Treatment of patients with motor symptoms in Metachromatic Leukodystrophy (MLD)	Treatment of patients with motor symptoms in Metachromatic Leukodystrophy (MLD)
Phase	Phase I/II Extension Trial (Of HGT-MLD-070)	Registration Enabling Phase IIb
# of Patients	N = 23	N = 42
Target Patients	Children with Metachromatic Leukodystrophy (MLD)	Late Infantile Metachromatic Leukodystrophy (MLD)
Arms/Intervention	Open Label with 4 Cohorts: • Cohort 1 – 10 mg dose level • Cohort 2 – 30 mg dose level • Cohort 3 – 100 mg dose level • Cohort 4 – 100 mg dose level (Process B)	 Open Label with 6 Groups: Group A - GMFC-MLD level of 1 or 2 Group B - GMFC-MLD level of 3 Group C - GMFC-MLD level of 4 Group D - younger siblings of enrolled subjects, and have the same ASA allelic constitution Group E - GMFC-MLD level of 1 or 2 (≥12 to <18 mons of age) Group F - GMFC-MLD level of 5 or 6
Primary endpoint and key secondary endpoint(s)	 Primary - Safety will be measured by the following endpoints: Reporting of treatment-emergent adverse events (TEAEs) Change from baseline in clinical laboratory testing (serum chemistry including liver function tests, hematology, and urinalysis) Change from baseline in vital signs, physical examinations, and CSF chemistry (including cell counts, glucose, albumin, and protein) Determination of the presence of anti-HGT-1110 antibodies in CSF and/or serum 	Primary - The primary efficacy endpoint is response in Group A, defined as maintenance of gross motor function at 2 years (Week 106), evaluated as no greater than 2 levels decline from baseline in GMFC-MLD. If suitable controls cannot be matched despite the sponsor's best efforts, change from baseline results of GMFC-MLD at Week 106 may be compared with a prespecified objective threshold to evaluate primary efficacy for this study.
Status 1. rhASA = recombinant human.	Study start date: May 2013	 Study start date: May 2019 Estimated primary completion date: FY22

TAK-609: CNS REPLACEMENT OF THE DEFICIENT-IDS¹ ENZYME, INTRATHECAL (IT)

Study	NCT01506141	NCT02412787
Indication	Hunter Syndrome with Cognitive Impairment	Hunter Syndrome with Cognitive Impairment
Phase	Phase I/II HGT-HIT-045	Phase II/III HGT-HIT-094
# of Patients	N = 14	N = 56
Target Patients	Pediatric participants that completed HGT-HIT-045 with Hunter syndrome and cognitive Impairment	Pediatric participants that completed study HGT-HIT-094 to continue receiving Elaprase treatment in conjunction with IdS IT or to continue receiving Elaprase treatment and begin concurrent IT treatment for those that did not receive IdS IT treatment in study HGT-HIT-094.
Arms/Intervention	All participants will receive Idursulfase-IT once monthly at the dose used in study HGT-HIT-045 via intrathecal drug delivery device (IDDD).	All 56 participants will receive 10 mg of IdS IT once every 28 days. Participants who are younger than 3 years of age will receive an adjusted dose of 7.5 mg (>8 months to 30 months of age) and 10 mg (>30 months to 3 years of age).
Primary endpoint and key secondary endpoint(s)	Extension study of HGT-HIT-045 evaluating long-term safety and clinical outcomes of intrathecal idursulfase in conjunction with intravenous Elaprase	An open label extension of study HGT-HIT-094 evaluating long term safety and clinical outcomes of intrathecal idursulfase administered in conjunction with Elaprase
Status	 Study start date: August 2010, recruitment completed Publication: Muenzer J, et al. <i>Genet. Med.</i> 2016 Jan; 18(1):73-81. 	Study start date: October 2015, recruitment completed

MEZAGITAMAB (TAK-079): ANTI-CD38 ANTIBODY

Study	NCT04278924	NCT04159805
Indication	Persistent/Chronic Primary Immune Thrombocytopenia (ITP)	Myasthenia Gravis
Phase	Phase II	Phase II
# of Patients	N = 54	N = 36
Target Patients	Patients ≥18 years of age with persistent/chronic primary ITP	Patients ≥18 years of age with generalized Myasthenia Gravis
Arms/Intervention	 Part A: 2 dose groups and placebo added to stable background therapy Arm A1: Matching placebo (n = 12 patients) Arm A2: TAK-079 100 mg (n = 12 patients) Arm A3: TAK-079 300 mg (n = 12 patients) Part B: Following interim analysis. 1 dose group and placebo (600 mg) added to stable, standard background therapy. Arm B1: Matching placebo (n = 6 patients) Arm B2: TAK-079 600 mg (n = 12 patients) 	 2 dose groups and placebo added to stable background therapy TAK-079 300 mg (n = 12 patients) TAK-079 600 mg (n = 12 patients) Matching placebo (n = 12 patients)
Primary endpoint and key secondary endpoint(s)	The primary endpoint is the percentage of patients with TEAEs including Grade 3 or higher events, SAEs, and AEs leading to TAK-079 discontinuation.	The primary endpoint is the percentage of patients with TEAEs including Grade 3 or higher events, SAEs, and AEs leading to TAK-079 discontinuation.
Status	Estimated study start date: Late FY2020	Study start date: January 2020

MECASERMIN RINFABATE (TAK-607): REPLENISHES INSULIN LIKE GROWTH FACTOR-1, IV

Study	NCT03253263	
Indication	Disease Complications of Extremely Premature Infants	
Phase	Phase IIb	
# of Patients	N = 477	
Target Patients	Extremely premature infants (birth>23 weeks to < 28 weeks of gestational age)	
Arms/Intervention	 3 Arms 1:1:1 Ratio ~159 subjects randomized to continuous IV infusion of SHP607 250 μg/kg/24 hours ~159 subjects randomized toto continuous IV infusion of SHP607 400 μg/kg/24 hours ~159 subjects randomized to standard neonatal care 	
Primary endpoint and key secondary endpoint(s)	Time to final weaning off respiratory technology support (RTS) from Day 1 (i.e., randomization) through 12 months corrected age (CA)	
Status	• Study start date: May 2019	

OBIZUR (TAK-672): RECOMBINANT ANTIHEMOPHILIC FACTOR, PORCINE SEQUENCE

Study	<u>NCT02895945</u>
Indication	Congenital Hemophilia A with Inhibitors (CHAWI) patients who are undergoing major or minor elective surgical, dental, or other invasive procedures
Phase	Phase III
# of Patients	N = 12
Target Patients	CHAWI patients
Arms/Intervention	Single arm study with individualized loading and subsequent dosing
Primary endpoint and key secondary endpoint(s)	 Primary endpoint: Global Hemostatic Efficacy Assessment Score Secondary endpoints: Blood loss, blood transfusions, and bleeding episodes
Status	• Study start date: May 2017

OVERVIEW OF CLINICAL TRIAL SUMMARY





ONCOLOGY



RARE GENETIC & HEMATOLOGY



PLASMA-DERIVED THERAPIES



NEUROSCIENCE



VACCINES



GASTROENTEROLOGY (GI)

TAK-994: OREXIN 2R AGONIST, ORAL

Study	NCT04096560	NCT04551079
Indication	Narcolepsy with or without cataplexy (NT1 or NT2)	Acute sleep phase delay paradigm in healthy male participants
Phase	Phase II SPARKLE-1501	Phase I
# of Patients	N = up to 202	N = 18
Target Patients	Patients with Narcolepsy Type 1 (with cataplexy, NT1) or Narcolepsy Type 2 (without cataplexy, NT2)	Healthy male participants
Arms/Intervention	 Part A: Patients with NT1 treated for 28 days (TAK-994 dose 1 or placebo in 2:1 ratio). Second cohort with dose 2 TBD. Part B: Dose ranging study in NT1 for 56 days (TAK-994 dose 1-3 or placebo in 1:1:1:1 ratio) Part C: China specific cohort in NT1 for 56 days (TAK-994 or placebo in 2:1 ratio) Part D: Patients with NT2 treated for 28 days (TAK-994 or placebo in 2:1 ratio). Second cohort with dose 2 TBD. 	Randomization to 1 of 3 treatment sequences with a washout period of at least 7 days in between each treatment period: TAK-994 Dose A, Placebo, and TAK-994 Dose B TAK-994 Dose B, TAK-994 Dose A, and Placebo Placebo, TAK-994 Dose B, and TAK-994 Dose A
Primary endpoint and key secondary endpoint(s)	 Maintenance of Wakefulness Test (MWT) Epworth Sleepiness Scale (ESS) Weekly Cataplexy Rate (WCR) 	 Maintenance of Wakefulness Test (MWT) Safety, PK/PD
Status	• Study start date: July 2020	• Study start date: September 2020

TAK-925: OREXIN 2R AGONIST, IV

Study	NCT03332784	NCT03748979
Indication	Narcolepsy type 1	Narcolepsy type 1 and Narcolepsy type 2
Phase	Phase I	Phase I
# of Patients	N = 58	N = 57
Target Patients	Patients with narcolepsy type 1 and healthy volunteers	Patients with narcolepsy type 1, patients with narcolepsy type 2 and healthy volunteers
Arms/Intervention	 Part 1: Healthy participants and healthy elderly participants Part 2: Patients with narcolepsy type 1: TAK-925 5 mg, 11.2 mg, 44.8mg or placebo with cross-over 	 Part A: Healthy participants Part B: TAK-925 (Dose Levels 11mg, 44mg) vs. placebo in NT1 patients Part C: TAK-925 (Dose Levels 44mg, 112mg) vs. placebo in NT2 patients Part A': TAK-925 (Dose Levels 112mg) in healthy participants.
Primary endpoint and key secondary endpoint(s)	Sleep Latency in Maintenance of Wakefulness Test (MWT) Karolinska Sleepiness Scale (KSS)	Sleep Latency in Maintenance of Wakefulness Test (MWT) Epworth Sleepiness Scale (ESS)
Status	 Study start date: November 2017 Study primary completion date: September 2018 Publication: https://www.professionalabstracts.com/ws2019/iPlanner/#/presentation/1832 	 Study start date: November 2018 Study primary completion date: October 2019 Publication: https://onlinelibrary.wiley.com/toc/13652869/2020/29/S1

TAK-925: OREXIN 2R AGONIST, IV

Study	NCT04091425	NCT04091438
Indication	Excessive Daytime sleepiness in subjects with Obstructive Sleep Apnea	Idiopathic Hypersomnia
Phase	Phase 1	Phase 1
# of Patients	N = 25	N = 40
Target Patients	Patients with obstructive sleep apnea who are experiencing excessive daytime sleepiness despite adequate use of CPAP	Patients with Idiopathic Hypersomnia (IH)
Arms/Intervention	 3 period, 3 treatment crossover: TAK-925 High Dose, Low dose and placebo 	• 2 period, 2 treatment crossover: TAK-925 and placebo
Primary endpoint and key secondary endpoint(s)	 Maintenance of Wakefulness Test (MWT) Karolinska Sleepiness Scale (KSS) 	 Maintenance of Wakefulness Test (MWT) Karolinska Sleepiness Scale (KSS) Safety, PK/PD
Status	 Study start date: November 2019 Study primary completion date: April 2020 Results in-house awaiting publication at a future conference 	• Study start date: January 2020

SOTICLESTAT (TAK-935): CH24H INHIBITOR, ORAL

Study	NCT03650452 ¹
Indication	Dravet Syndrome (DS) and Lennox–Gastaut syndrome (LGS)
Phase	Phase II ELEKTRA
# of Patients	N = 141
Target Patients	Pediatric patients between the ages of 2 and < 18 years of age with the diagnosis of DS or LGS demonstrating ≥3 convulsive or ≥4 drop seizures, respectively, per month during the 3 months immediately prior to screening
Arms/Intervention	 51 DS subjects (1:1 soticlestat:placebo randomization ratio) And 90 LGS subjects (1:1 soticlestat:placebo randomization ratio)
Primary endpoint and key secondary endpoint(s)	Primary: Percent change from baseline in seizure frequency (convulsive for DS and drop for LGS) Key secondary endpoints: Clinician's Clinical Global Impression of Severity and Change Caregiver Global Impression of Change (GI-C) responses Plasma 24S-hydroxycholesterol (24HC) levels Safety and tolerability endpoints
Status	 Study start date: August 2018 Study completion date: July 2020 Press release August 25, 2020:

WVE-120101/120102: MHTT ASO

Study	NCT03225833 ¹	NCT03225846 ¹
Indication	Huntington's Disease	Huntington's Disease
Phase	Phase I/II PRECISION-HD1	Phase I/II PRECISION-HD2
# of Patients	N = 60	N = 60
Target Patients	Adult patients with early manifest Huntington's disease (HD) who carry a targeted single nucleotide polymorphism (SNP) rs362307 (SNP1)	Adult patients with early manifest Huntington's disease (HD) who carry a targeted single nucleotide polymorphism (SNP) rs362331 (SNP2)
Arms/Intervention	 WVE-120101 (2 mg) or placebo WVE-120101 (4 mg) or placebo WVE-120101 (8 mg) or placebo WVE-120101 (16 mg) or placebo WVE-120101 (32 mg) or placebo 	 WVE-120102 (2 mg) or placebo WVE-120102 (4 mg) or placebo WVE-120102 (8 mg) or placebo WVE-120102 (16 mg) or placebo WVE-120102 (32 mg) or placebo
Primary endpoint and key secondary endpoint(s)	Primary outcome: Safety Secondary: • Pharmacokinetics (PK), Pharmacodynamics (PD) of single and multiple doses (Concentration of mutant huntingtin (mHTT) protein in CSF) • Clinical effect: Total Functional Capacity (TFC) Other outcome measures: UHDRS, short Problems Behavior Assessment (PBA-s), magnetic resonance Imaging	 Primary outcome: Safety Secondary: Pharmacokinetics (PK), Pharmacodynamics (PD) of single and multiple doses (Concentration of mutant huntingtin (mHTT) protein in CSF) Clinical effect: Total Functional Capacity (TFC) Other outcome measures: UHDRS, short Problems Behavior Assessment (PBA-s), magnetic resonance Imaging
Status	Study start date: July 2017	Study start date: July 2017

TAK-341¹: ALPHA-SYNUCLEIN ANTIBODY, IV

Study	NCT03272165	NCT04449484
Indication	Parkinson's Disease	Parkinson's Disease
Phase	Phase I	Phase I
# of Patients	N = 48	N = 36
Target Patients	Healthy volunteers	Patients with Parkinson's Disease
Arms/Intervention	 TAK-341 (MEDI1341) IV at a single ascending dose Placebo IV 	 Three cohorts of 12 patients treated over 8 weeks with three 60 minute IV infusions Dose A of TAK-341/MEDI1341 over 8 weeks, with 4 weeks intervals Dose A of TAK-341/MEDI1341 over 8 weeks, with 4 weeks intervals Matched placebo over 8 weeks, with 4 weeks intervals
Primary endpoint and key secondary endpoint(s)	 Safety and tolerability Secondary endpoint: PK and PD (alpha-synuclein concentrations in plasma and CSF) 	Safety and tolerability
Status	Study start date: October 2017	Study start date: August 2020

OVERVIEW OF CLINICAL TRIAL SUMMARY





ONCOLOGY



RARE GENETIC & HEMATOLOGY



PLASMA-DERIVED THERAPIES



NEUROSCIENCE



VACCINES



GASTROENTEROLOGY (GI)

ENTYVIO (VEDOLIZUMAB): GUT-SELECTIVE ANTI- α 4 β 7 INTEGRIN MAB

Study	NCT03657160	NCT02620046
Indication	Graft-versus-Host Disease (GvHD) prophylaxis IV	Ulcerative Colitis (UC) or Crohn's disease (CD) subcutaneous (SC)
Phase	Phase III	Phase III
# of Patients	N = 558	N = 692
Target Patients	Patients undergoing allogeneic hematopoietic stem cell transplantation (Allo-HSCT) in the prophylaxis of intestinal acute GvHD (aGvHD)	Patients with UC or CD who received vedolizumab SC in a prior vedolizumab SC study – long-term open-label extension
Arms/Intervention	 Arm 1: Vedolizumab 300 mg at Days -1 (baseline), +13, +41, +69, +97, +125, and +153 Arm 2: Placebo at Days -1 (baseline), +13, +41, +69, +97, +125, and +153 	 Group A: Vedolizumab SC 108 mg Q2W - patients from studies VISIBLE 1 (NCT02611830) and VISIBLE 2 (NCT02611817) who completed the Maintenance Period (Week 52) or were not randomized into Maintenance Period and achieved response at Week 14 after having received a third vedolizumab IV infusion at Week 6 Group B: Vedolizumab SC 108 mg QW - patients from studies VISIBLE 1 and VISIBLE 2 who withdrew early from the Maintenance Period due to treatment failure or patients from current study who enrolled on Q2W dosing but experienced treatment failure while on study and were dose escalated to QW dosing.
Primary endpoint and key secondary endpoint(s)	Intestinal aGvHD-free survival by Day +180 after Allo-HSCT	Percentage of participants with study drug related treatment emergent adverse events (AEs) and serious AEs Key secondary endpoints: long term clinical response and remission rates for UC and CD
Status	 Study start date: February 2019 Estimated primary completion date: FY22 	Study start date: April 2016

ENTYVIO (VEDOLIZUMAB): GUT-SELECTIVE ANTI- α 4 β 7 INTEGRIN MAB

Study	NCT03196427
Indication	Ulcerative Colitis or Crohn's disease in pediatric patients IV
Phase	Phase II (Long-term safety study)
# of Patients	N = 90
Target Patients	Pediatric patients with Ulcerative Colitis or Crohn's disease between 2 to 17 years old at the time of randomization for Study NCT03138655.
Arms/Intervention	 Arm 1 (≥30 kg weight cohort): Vedolizumab 300 mg or 200 mg (Q8W) Arm 2 (<30 kg weight cohort): Vedolizumab 150 mg or 100 mg (Q8W)
Primary endpoint and key secondary endpoint(s)	Percentage of participants with Treatment-Emergent Adverse Events (TEAEs)
Status	 Phase 2 start date: July 2018 Study completion date: May 2020 Pediatric Phase 3 to start 2021

ALOFISEL/CX601 (DARVADSTROCEL): ALLOGENEIC EXPANDED ADIPOSE-DERIVED STEM CELLS (ASC)

Study	NCT03279081
Indication	Complex perianal fistula(s) in patients with Crohn's disease
Phase	Phase III ADMIRE-CD II
# of Patients	N = 554
Target Patients	Patients with Crohn's disease who have complex perianal fistula(s), previously treated and have shown an inadequate response to immunosuppressants, anti TNF, ustekinumab
Arms/Intervention	 Arm 1: Cx601, adult allogeneic expanded adipose-derived stem cells (eASC 120 million cells (5 million cells per milliliter)) administered once by intralesional injection Arm 2: Placebo-matching eASCs cells administered once by intralesional administration
Primary endpoint and key secondary endpoint(s)	 Primary: Combined Remission, defined as: The clinical assessment of closure of all treated external openings at week 24, and Absence of collections > 2 cm (in at least 2 dimensions) confirmed by blinded central MRI assessment at Week 24. Key Secondary: Clinical Remission at weeks 24 and 52 Time to Clinical Remission at weeks 24 and 52
Status	 Study start date: September 2017 Estimated primary completion date: FY22

VONOPRAZAN: POTASSIUM-COMPETITIVE ACID BLOCKER, ORAL

Study	NCT04198363
Indication	Acid related disease (adjunct to Helicobacter pylori eradication)
Phase	Phase III China
# of Patients	N = 510
Target Patients	Helicobacter pylori (HP)-positive participants who require HP eradication
Arms/Intervention	 Experimental: Vonoprazan 20 mg in combination with bismuth containing quadruple therapy Active Comparator: Esomeprazole 20 mg in combination with bismuth containing quadruple therapy
Primary endpoint and key secondary endpoint(s)	Percentage of Helicobacter pylori positive (HP+) participants with successful HP eradication at week 4 post-treatment
Status	 Study start date: April 2020 Estimated primary completion date: FY21

TAK-721: GLUCOCORTICOSTEROID, ORAL

Study	<u>NCT03245840</u>
Indication	Eosinophilic Esophagitis (EoE)
Phase	Phase III
# of Patients	N = 133
Target Patients	Subjects with EoE who have completed participation in both the SHP621-301 and SHP621-302 studies – extension study
Arms/Intervention	Open Label Study: • Budesonide oral suspension (BOS) (0.2 milligrams/mL) 2mg twice daily
Primary endpoint and key secondary endpoint(s)	To evaluate the long term safety and tolerability of budesonide oral suspension # of participants with treatment-emergent adverse events (TEAEs) # of participants with clinically relevant changes in physical examinations, vital signs and clinical laboratory assessments Change from baseline in bone mineral density (BMD) for adolescents assessed by dual-energy x-ray absorptiometry (DXA) scan Change from baseline in adrenocorticotropic hormone (ACTH) stimulation level
Status	Study start date: October 2017

TAK-951: PEPTIDE AGONIST, SC

Study	NCT04486950	NCT04557189	
Indication	Nausea & Vomiting	Nausea & Vomiting	
Phase	Phase I	Phase IIa	
# of Patients	N = 40	N = 100	
Target Patients	Healthy participants	Surgical patients under general anesthesia with 3 or more Apfel risk factors	
Arms/Intervention	 Cohort 1: TAK-951 20 mcg or matching placebo infusion (intravenous (IV)) over 60 minutes Cohort 2: TAK-951 (dose TBD) or matching placebo infusion (IV) over 60 minutes Cohort 3: TAK-951 (dose TBD) or matching placebo infusion (IV) < 60 minutes 	 Group A: Ondansetron placebo-matching intravenous (IV) injection, once immediately before induction of anesthesia and prophylaxis followed by TAK-951 4 mg subcutaneous (SC) injection once 30 to 45 mins before the end of surgery; Group B: Ondansetron IV 4 mg once immediately before induction of anesthesia followed by TAK-951 placebo-matching injection SC administered 30 to 45 minutes before the end of surgery 	
Primary endpoint and key secondary endpoint(s)	Safety and tolerability of IV administered TAK-951 in healthy participants	Complete response in the immediate postoperative period (time frame: 6 hours post surgery) Percentage of participants with complete response, defined as no emesis (vomiting or retching) and no need for rescue therapy (indicated if vomiting/retching and/or nausea score ≥4 or upon participant's request), will be reported. The severity of nausea will be scored using a self-reported, 11-point numerical Verbal Rating Scale (VRS), where 0 represents "no nausea" and 10 represents the "worst nausea possible." Significant nausea is defined as a VRS score ≥4	
Status	Study start date: July 2020	Study start date: October 2020	

TAK-906: DOPAMINE D2/D3 RECEPTOR ANTAGONIST, ORAL

Study	<u>NCT03544229</u>	
Indication	Gastroparesis	
Phase	Phase II	
# of Patients	N = 205	
Target Patients	Patients who have symptomatic idiopathic or diabetic gastroparesis.	
Arms/Intervention	 TAK-906 5 mg capsule BID: approximately 25 subjects prior to discontinuation of randomization into this dose arm TAK-906 25 mg capsule BID: n = 60 TAK-906 50 mg capsule BID: n = 60 Placebo capsule BID: n = 60 	
Primary endpoint and key secondary endpoint(s)	To assess the efficacy of treatment with 2 dose levels of TAK-906 in adult subjects with gastroparesis compared with placebo during 12 weeks of treatment	
Status	Study start date: October 2018	

TAK-954: 5-HT4-HYDROXYTRYPTAMINE RECEPTOR AGONIST, IV

Study	NCT03827655
Indication	Post-Operative Gastrointestinal Dysfunction (POGD)
Phase	Phase II
# of Patients	N = 180
Target Patients	Participant is scheduled to undergo a laparoscopic-assisted or open partial small- or large-bowel resection.
Arms/Intervention	 Regimen 1: Placebo (NS 100 mL infusion over 60 minutes) pre-operation and daily post-operation until return of upper and lower Gl function (ie, resolution of POGD) or for up to 10 days. Regimen 2: TAK-954 (0.1 mg/100 mL infusion over 60 minutes) pre-operation and daily post-operation until return of upper and lower Gl function or for up to 10 days. Regimen 3: TAK-954 (0.5 mg/100 mL infusion over 60 minutes) pre-operation and daily post-operation until return of upper and lower Gl function or for up to 10 days. Regimen 4: TAK-954 (0.1 mg/100 mL infusion over 60 minutes) pre-operation and daily placebo infusions post-operation until return of upper and lower Gl function or for up to 10 days. Regimen 5: TAK-954 (0.5 mg/100 mL infusion over 60 minutes) pre-operation and daily placebo infusions post-operation until return of upper and lower Gl function or for up to 10 days.
Primary endpoint and key secondary endpoint(s)	To assess the efficacy and safety of intravenous (IV) TAK-954 for accelerating the recovery of GI function post-surgery in patients undergoing open or laparoscopic-assisted partial small- or large-bowel resection.
Status	Study start date: March 2018

SIBOFIMLOC (TAK-018): FIMH ANTAGONIST, ORAL

Study	<u>NCT03943446</u>	
Indication	Prevention of the Recurrence of Postoperative Crohn's Disease (CD)	
Phase	Phase II	
# of Patients	N = 96	
Target Patients	Documented diagnosis of CD confirmed by endoscopic biopsy before resection or by tissue obtained at resection.	
Arms/Intervention	 Cohort 1: TAK-018 0.30 g Low Dose BID for up to 26 weeks Cohort 2: TAK-018 1.5 g High Dose BID for up to 26 weeks Placebo 	
Primary endpoint and key secondary endpoint(s)	% of participants with endoscopic recurrence of CD as assessed by Rutgeerts Grading Scale at Week 26	
Status	• Study start date: August 2020	

OVERVIEW OF CLINICAL TRIAL SUMMARY





ONCOLOGY



RARE GENETIC & HEMATOLOGY



PLASMA-DERIVED THERAPIES



NEUROSCIENCE



VACCINES



GASTROENTEROLOGY (GI)

HYQVIA (TAK-771): *IVIG WITH RECOMBINANT HUMAN HYALURONIDASE, SC*

Study	NCT02549170	NCT02955355	
Indication	Chronic Inflammatory Demyelinating Polyradiculoneuropathy (CIDP) Chronic Inflammatory Demyelinating Polyradiculoneuropathy		
Phase	Phase III	Phase III	
# of Patients	N = 174	N = 120	
Target Patients	Adult subjects with a confirmed diagnosis of CIDP and who have remained on a stable dosing regimen of IV immunoglobulin G (IGIV) therapy for at least 12 weeks prior to screening.	Adult subjects who have completed Epoch 1 of Study NCT02549170 without CIDP worsening.	
Arms/Intervention	 Epoch 1: SC Treatment Period – Double blind assignment of HYQVIA/HyQvia or 0.25% albumin placebo solution with rHuPH20 6 months or until relapse. Epoch 2: IV Treatment Period - Open-label phase providing IGIV for subjects who meet relapse criteria during Epoch 1. 	 Subjects remain on same dosing regimen they were administered in Epoch 1 of study 161403 (1 to 2 g/kg body weight every 4 weeks). The first infusion will be at the subject's full dose; there will be no ramp-up of dose. 	
Primary endpoint and key secondary endpoint(s)	To evaluate the efficacy of HYQVIA/HyQvia as a maintenance therapy for CIDP to prevent relapse of neuromuscular disability and impairment. Safety and tolerability.	To evaluate the long-term safety, tolerability, and immunogenicity of HYQVIA/HyQvia.	
Status	 Study start date: April 2016 Estimated primary completion date: FY21/22 	Study start date: December 2016	

HYQVIA (TAK-771): IVIG WITH RECOMBINANT HUMAN HYALURONIDASE, SC

Study	NCT03277313	NCT03116347	
Indication	Primary Immunodeficiency Diseases (PIDD)	Primary Immunodeficiency Diseases (PIDD)	
Phase	Phase III	Phase IV	
# of Patients	N = 44	N = 42	
Target Patients	Pediatric subjects with primary immunodeficiency diseases in the US	Pediatric subjects with primary immunodeficiency diseases in the EU	
Arms/Intervention	 Single-Group: Epoch 1: HyQvia SC dose and ramp up for all patients; up to 6 weeks duration; patients were previously treated with IVIG or other SC immunoglobulin Epoch 2: HYQVIA treatment (final dosing); 1-3 years For IV-pre-treated subjects: every three or four weeks, depending on the subject's previous IV dosing schedule. For SC-pre-treated subjects: every three or four weeks, at the discretion of investigator and subject. Epoch 3: Safety Follow-Up: up to 1 year, if needed 	 Single-Group: Epoch 1: HyQvia SC dose and ramp up for patients previously not treated with HyQvia Epoch 2: HyQvia dose once every three or four weeks For IV-pretreated subjects: every three or four weeks, depending on the subject's previous IV dosing schedule. For SC-pretreated subjects: every three or four weeks, at the discretion of investigator and subject For HyQvia pre-treated subjects: No change in frequency of administration Epoch 3: Safety Follow-Up: up to 1 year, if needed 	
Primary endpoint and key secondary endpoint(s)	Primary: Efficacy - rate of acute serious bacterial infections per participant per year. Secondary: Safety, tolerability, immunogenicity, efficacy, PK, health-related Quality of Life.	Primary: Safety Secondary: Tolerability, immunogenicity, efficacy, health-related Quality of Life.	
Status	 Study start date: September 2017 Estimated primary completion date: FY23 	 Study start date: June 2017 Estimated primary completion date: FY23 	

GLASSIA (TAK-670): HUMAN ALPHA1-PROTEINASE INHIBITOR, IV

Study	NCT02525861
Indication	Chronic augmentation and maintenance therapy in adults with clinically evident emphysema due to severe congenital deficiency of Alpha1-Proteinase Inhibitor (A1PI)
Phase	Phase III/IV
# of Patients	N = 36
Target Patients	A1PI deficient subjects
Arms/Intervention	 Arm 1: GLASSIA lot with particle loads representing the high end within the normal range observed in GLASSIA lots manufactured Arm 2: GLASSIA lot with particle loads representing the low end within the normal range observed in GLASSIA lots manufactured
Primary endpoint and key secondary endpoint(s)	 To evaluate the effectiveness of the use of 5-micron in-line filter on the safety and potential immunogenicity of GLASSIA. To determine the effects of weekly IV augmentation therapy with GLASSIA at a dosage of 60 mg/kg BW on antigenic and functional A1PI levels in epithelial lining fluid (ELF) in subjects with congenital A1PI deficiency. To collect additional safety information for GLASSIA.
Status	 Study start date: April 2016 Primary completion date: July 2020

COVIG-19: ANTI-COVID-19 HYPERIMMUNE INTRAVENOUS GLOBULIN

Study	NCT04546581 ¹		
Indication	Treatment of COVID-19 in hospitalized patients with moderate disease		
Phase	Phase III		
# of Patients	N = 500		
Target Patients	Adult hospitalized COVID-19 patients with moderate disease with duration of symptoms ≤ 12 days		
Arms/Intervention	 Arm A: Hyperimmune globulin to SARS-CoV-2 (hIVIG)² single dose of 400 mg/kg body weight, to a maximum dose of 40 g or 400 mL (i.e. capped at a body weight of 100kg) + remdesivir Arm B: Placebo (normal saline) + remdesivir 		
Primary endpoint and key secondary endpoint(s)	Primary endpoint: Clinical Status at Day 7 According to a 7-point Ordinal Outcome Scale 7. Death 6. End-organ failure 5. Life-threatening end-organ dysfunction; 4. Serious end-organ dysfunction; 3. Moderate end-organ dysfunction; 2. Limiting symptoms due to COVID-19; 1. No limiting symptoms due to COVID-19 (Outcome is reported as the percent of participants in each of 7 categories) Key secondary endpoints: mortality, adverse events, and days of hospitalization		
Status	 Study start date: October 2020 Estimated primary completion date: Q4FY20 		

Sponsor: The National Institute of Allergy and Infectious Diseases (NIAID), part of the National Institutes of Health (NIH)
 Arm A represents hIVIG produced by four manufacturers (Takeda, CSL, Grifols, and Emergent). The hIVIG products will be pooled for the planned efficacy and safety analyses.

OVERVIEW OF CLINICAL TRIAL SUMMARY





ONCOLOGY



RARE GENETIC & HEMATOLOGY



PLASMA-DERIVED THERAPIES



NEUROSCIENCE



VACCINES



GASTROENTEROLOGY (GI)

VBU

TAK-003: LIVE ATTENUATED TETRAVALENT VACCINE FOR PREVENTION OF DENGUE DISEASE

Study	NCT02747927		
Indication	The prevention of dengue disease caused by any dengue virus serotype in individuals 4 years to 60 years of age		
Phase	Phase III Tetravalent Immunization against Dengue Efficacy Study (TIDES)		
# of Patients	N = 20,100		
Target Patients	Healthy children aged 4 to 16-year-old in dengue-endemic countries in Latin America and Asia		
Arms/Intervention	Randomized 2:1 to receive either TAK-003 or placebo on Day 1 and Day 90		
Primary endpoint and key secondary endpoint(s)	 Efficacy: Onset of protection 30 days post 2nd dose in all (seronegative and seropositive) Primary endpoint: ≥70% efficacy against all symptomatic dengue fever caused by any strain Secondary endpoints:		
Status	 Study start date: September 2016 Primary completion date: July 2018 Estimated completion date: FY24/25 (following booster evaluation) 24 month data presented November 2020 at American Society of Tropical Medicine and Hygiene Annual Meeting Publication: Biswal S, et al. N Engl J Med. 2019; 381:2009-2019. Biswal S, et al. Lancet. 2020; 395(10234):1423-1433. 		

TAK-214: *NOROVIRUS GI.1/GII.4 BIVALENT VIRUS-LIKE PARTICLE VACCINE*

Study	NCT02669121	NCT03039790	
Indication	For active immunization for the prevention of acute gastroenteritis caused by norovirus (NoV)	For active immunization for the prevention of acute gastroenteritis caused by norovirus (NoV)	
Phase	Phase II Phase II		
# of Patients	N = 4176	up to N = 575	
Target Patients	Healthy adults (18 to 49 years of age)	Healthy adults >18 years who received at least one dose of NoV GI.1/GII.4 Bivalent Virus-Like Particle Vaccine in previous studies NOR-107, NOR-210 and NOR-204	
Arms/Intervention	 Arm 1: NoV 15μg GI.1/50μg GII.4 bivalent virus-like particle (VLP) vaccine, 0.5 mL intramuscularly (IM), once, on Day 1 Arm 2: NoV vaccine placebo-matching solution (0.9% sodium chloride), 0.5 mL intramuscularly (IM), once, on Day 1 	 No NoV vaccine injection administered. Long-Term Immunogenicity Follow-up Trial of Adult and Elderly Subjects (followed up to 5y post-primary vaccination). Vaccine formulation according to parent trials. 	
Primary endpoint and key secondary endpoint(s)	 Primary endpoint: Percentage of Participants with Moderate or Severe Acute Gastroenteritis (AGE) Occurring >7 Days After Dosing Due to GI.1 or GII.4 NoV Strains (excluding Co-infection due to Salmonella, Shigella, or Campylobacter) Key secondary: Percentage of Participants with Moderate or Severe AGE Occurring >7 Days After Dosing Due to Any NoV Strains (including/excluding Co-infection) and Due to GI.1 or GII.4 NoV Strains (including Co-infection) 	(GMBT50) of Anti-norovirus GI.1 VLP / GII.4 VLP Antibodies as	
Status	 Study start date: February 2016 Study primary completion date: June 2018 Publication: Sherwood J, et al. <i>Vaccine</i> 2020; 38(41):6442-6449. 	Study start date: February 2017	

TAK-426: PURIFIED INACTIVATED ZIKA VIRUS VACCINE PIZV

Study	<u>NCT03343626</u>		
Indication	For active immunization for prevention of disease caused by Zika virus (ZIKV)		
Phase	Phase I		
# of Patients	N = 271		
Target Patients	Healthy Adult Participants aged 18-49-years of age		
Arms/Intervention	 Placebo: TAK-426 placebo-matching injection, intramuscular, once on Days 1 and 29 Low Dose: PIZV 2 microgram (mcg) (PIZV 0.5 milliliter (mL), 2 mcg antigen, injection, intramuscular, once on Days 1 and 29) Medium Dose: PIZV 5 mcg (PIZV 0.5 mL, 5 mcg antigen, injection, intramuscular, once on Days 1 and 29) High Dose: PIZV 10 mcg (PIZV 0.5 mL, 10 mcg antigen, injection, intramuscular, once on Days 1 and 29) 		
Primary endpoint and key secondary endpoint(s)	Safety, immunogenicity and dose ranging study		
Status	 Study start date: November 2017 Presentation at ASTHM 2019 (Htay Htay Han #215, #1948) https://www.astmh.org/ASTMH/media/2019-Annual-Meeting/ASTMH-2019-Abstract-Book.pdf 		

Better Health, Brighter Future

Appendix Reconciliation Tables, Glossary



DEFINITION OF CORE AND UNDERLYING GROWTH



Takeda uses the concept of Underlying Growth for internal planning and performance evaluation purposes.

Underlying Growth compares two periods (fiscal quarters or years) of financial results under a common basis and is used by management to assess the business. These financial results are calculated on a constant currency basis using a full year plan rate and exclude the impacts of divestitures and other amounts that are unusual, non-recurring items or unrelated to our ongoing operations. Although these are not measures defined by IFRS, Takeda believes Underlying Growth is useful to investors as it provides a consistent measure of our performance.

Takeda uses "Underlying Revenue Growth", "Underlying Core Operating Profit Growth", and "Underlying Core EPS Growth" as key financial metrics.

Underlying Revenue represents revenue on a constant currency basis and excluding non-recurring items and the impact of divestitures that occurred during the reporting periods presented.

Underlying Core Operating Profit represents Core Operating Profit (as defined below) on a constant currency basis and further adjusted to exclude the impacts of divestitures that occurred during the reporting periods presented.

Core Operating Profit represents net profit adjusted to exclude income tax expenses, the share of profit or loss of investments accounted for using the equity method, finance expenses and income, other operating expenses and income, amortization and

impairment losses on acquired intangible assets and other items unrelated to Takeda's core operations, such as purchase accounting effects and transaction related costs.

Underlying Core EPS represents net profit based on a constant currency basis, adjusted to exclude the impact of divestitures, items excluded in the calculation of Core Operating Profit, and other non-operating items (e.g. amongst other items, fair value adjustments and the imputed financial charge related to contingent consideration) that are unusual, non-recurring in nature or unrelated to Takeda's ongoing operations and the tax effect of each of the adjustments, divided by the outstanding shares (excluding treasury shares) as of the end of the comparative period.



RECONCILIATION FROM REPORTED TO CORE/UNDERLYING CORE FY2014 FULL YEAR



Billion yen	FY2013	FY2014	Growth
Revenue	1,691.7	1,778.8	+5.1%
Fx effects	6.0	(40.0)	
Divestments	(22.1)	(16.0)	
Underlying Revenue	1,675.7	1,721.9	Underlying Growth +2.8%
Operating Profit	139.3	-129.3	_
Actos one off		274.1	
Amortization of intangibles	119.7	123.8	
Impairment of intangibles	23.1	63.5	
Disposal of unused property	(6.7)	(32.8)	
Restructuring costs	21.7	31.2	
Contingent consideration Contingent consideration	5.6	(51.3)	
Litigation costs, etc.	11.6	9.2	
Core Earnings	314.2	288.3	-8.2%
Fx effects	3.0	13.8	
Divestments and other	(16.1)	(7.3)	
Underlying Core Earnings	301.1	294.9	Underlying Growth -2.1%

RECONCILIATION FROM REPORTED TO CORE/UNDERLYING **CORE FY2019 FULL YEAR**



(BN JPY)	REPORTED	REPORTED TO CORE ADJUSTMENTS								CORE TO UNDERLYING CORE ADJ.		
		Amortization & impairment of intangible assets	Other operating income/ expense	Shire acquisition related costs	Shire purchase accounting adjustments	Swiss Tax Reform	Teva JV related accounting adjustments	Others	CORE	FX	Divestitures	UNDERLYING CORE
Revenue	3,291.2								3,291.2	102.4	-30.5	
Cost of sales	-1,089.8				199.5				-890.3	-27.9	5.0	
Gross Profit	2,201.4				199.5				2,400.9	74.4	-25.5	
SG&A expenses	-964.7			5.5	2.4				-956.8	-29.0		
R&D expenses	-492.4			10.4	0.1				-481.9	-8.9		
Amortization of intangible assets	-412.1	87.0			325.1				_			
Impairment losses on intangible assets	-43.3	43.3							_			
Other operating income	60.2		-46.0				-14.2		_			
Other operating expenses	-248.7		113.3	135.4					_			
Operating profit	100.4	130.3	67.3	151.2	527.1		-14.2		962.2	36.5	-25.5	
Margin	3.1%								29.2%			28.9%
Financial income/expenses	-137.2			7.1	14.4			-20.1	-135.7	5.3		
Equity income/loss	-24.0						32.2		8.2	-0.0		
Profit before tax	-60.8	130.3	67.3	158.3	541.6		18.0	-20.1	834.7	41.8	-25.5	
Tax expense	105.0	-31.7	-10.8	-29.2	-98.2	-94.6	5 -5.5	-67.5	-232.4	-10.0	5.9	
Non-controlling interests	-0.0								-0.0			
Net profit	44.2	98.7	56.5	129.1	443.4	-94.6	5 12.5	-87.6	602.2	31.8	-19.6	
EPS (yen)	28								387	21	-13	395
Number of shares (millions)	1,557								1,557			1,555

GLOSSARY OF ABBREVIATIONS



Regional Abbreviations:

CN: China; EU: Europe; JP: Japan; US: United States of America

AD	Alzheimer's disease
ADC	antibody drug conjugate
ADHD	attention deficit hyperactivity disorder
AHA	acquired hemophilia A
ALK	anaplastic lymphoma kinase
ALCL	anaplastic large-cell lymphoma
AML	acute myeloid leukemia
ASCT	autologous stem cell transplant
ARD	acid-related diseases
BLA	biologics license application
BBB	blood brain barrier
ВМА	bradykinin mediated angioedema
втк	Bruton's tyrosine kinase
BOS	budesonide oral suspension
CAR-T	Chimeric antigen receptor-T
CD	Crohn's disease
CHAWI	congenital hemophilia A with inhibitors
CIAS	cognitive impairment associated with schizophrenia
CIDP	chronic inflammatory demyelinating polyradiculoneuropathy
CLL	Chronic lymphocytic leukemia
CML	chronic myeloid leukemia
CMML	chronic myelomonocytic leukemia
CMV	Cytomegalovirus
CSF	cerebrospinal fluid
CNS	central nervous system
CPF	Complex perianal fistulas
CRL	complete response letter
CRPS	complex regional pain syndrome
CTCL	cutaneous T-cell lymphoma

сТТР	congenital thrombotic thrombocytopenic purpura
DAAO	D-amino acid oxidase
DEE	developmental and epileptic encephalopathies
DLBCL	diffuse large B-cell lymphoma
DU	duodenal ulcer
Dx	diagnosis
EDS	excessive daytime sleepiness
EE H	erosive esophagitis healing
EE M	erosive esophagitis maintenance
EFI	enteral feeding intolerance
EGFR	epidermal growth factor receptor
EOE	eosinophilic esophagitis
ESCC	esophageal squamous-cell carcinoma
FL	front line
FSI	first subject in
GCC	guanylyl cyclase C
GERD	gastroesophageal reflux disease
GI	gastrointestinal
GnRH	gonadotropin-releasing hormone
GU	gastric ulcer
GvHD	graft versus host disease
HAE	hereditary angioedema
H2H	head to head
HCC	hepatocellular carcinoma
HemA	hemophilia A
HER2	human epidermal growth factor receptor 2
HL	Hodgkin's lymphoma
HR MDS	higher-risk myelodysplastic syndromes
IBD	inflammatory bowel disease
IND	investigational new drug

iNHL	Indolent non-Hodgkin's lymphoma			
1/0	immuno-oncology			
iTTP	immune thrombotic thrombocytopenic purpura			
IV	intravenous			
iPSC	induced pluripotent stem cells			
L-ASA	low dose aspirin			
LBD	Lewy body dementia			
LB AML	low-blast acute myeloid leukemia			
LSD1	Lysine specific demethylase 1			
LCM	lifecycle management			
mAb	monoclonal antibody			
МАОВ	monoamine oxidase B			
MG	myesthenia gravis			
MLD	metachromatic leukodystrophy			
ММ	multiple myeloma			
NAE	NEDD8 activating enzyme			
ND	newly diagnosed			
NDA	new drug application			
Neg	negative			
NERD	non-erosive reflux disease			
NHL	non-Hodgkin's lymphoma			
NK	natural killer			
NME	new molecular entity			
NSCLC	non-small cell lung cancer			
NSCT	non stem cell transplant			
NS	negative symptoms			
NT1	Narcolepsy Type 1			
ORR	overall response rate			
PARP	poly (ADP-ribose) polymerase			

PBS	phosphate buffered saline
PCAB	potassium competitive acid blocker
Ph+ ALL	Philadelphia chromosome-positive acute lymphoblastic leukemia
PID	primary immunodeficiency
PK	pharmacokinetics
POC	proof of concept
POGD	post-operative gastrointestinal dysfunction
POI	post-operative ileus
PTCL	peripheral T-cell lymphoma
PTH	parathyroid hormone
R/R	relapsed/refractory
RCC	renal cell cancer
RTK	receptor tyrosine kinase
sALCL	systemic anaplastic large cell lymphoma
SBS	short bowel syndrome
sc	subcutaneous formulation
SCD	sickle cell disease
SCT	stem cell transplant
scz	schizophrenia
SID	secondary immunodeficiency
SLE	systemic lupus erythematosus
sq	squamous
STING	stimulator of interferon genes
SUMO	small ubiquitin-related modifier
TESD	treatment emergent sexual dysfunction
ТКІ	tyrosine kinase inhibitor
TRD	treatment resistant depression
UC	ulcerative colitis
vWD	von Willebrand disease

